Anaemia in Children and Women by LGA

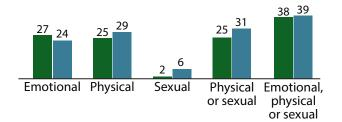
Percentage of children age ■ Percentage of women age 6-59 months with any 15-49 with any anaemia anaemia Banjul Kanifing Kerewan Janjan- The Basse Gambia Brikama Mansa-

Spousal Violence in Kanifing

konko

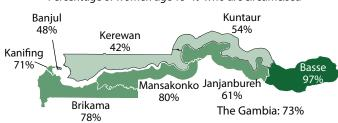
Percentage of ever-married women age 15-49 who have ever experienced emotional, physical, or sexual violence committed by their current or most recent husband/partner

■ Kanifing ■ The Gambia



Female Circumcision by LGA

Percentage of women age 15-49 who are circumcised



38% of girls age 0-14 in Kanifing are circumcised, compared with 71% of women age 15-49.



For additional information on the results of the 2019-20 Gambia Demographic and Health Survey, please contact:

In Country:

The Gambia Bureau of Statistics (GBoS) Kanifing Institutional Layout, P.O. Box 3504 Serrekunda, The Gambia Telephone +220-437-7847

In USA:

The DHS Program

530 Gaither Road, Suite 500; Rockville, MD 20850 USA Telephone: +1-301-407-6500; Fax: +1-301-407-6501 Email: info@DHSprogram.com; www.DHSprogram.com

The 2019-20 Gambia Demographic and Health Survey (2019-20 GDHS) was implemented by the Gambia Bureau of Statistics (GBoS). The funding for the GDHS was provided by United States Agency for International Development (USAID), the United Nations Population Fund (UNFPA), the United Nations Children's Fund (UNICEF), the United Nations Development Programme (UNDP), the World Health Organization (WHO), Action Aid International The Gambia, the Network Against Gender Based Violence, the National Nutrition Agency (NaNA), and The Government of the Republic of The Gambia. ICF provided technical assistance through The DHS Program. The contents of this fact sheet are the sole responsibility of GBoS and ICF and do not necessarily reflect the views of USAID, the United States Government, or other donor agencies.

















2019-20 Demographic and **Health Survey**

The Gambia



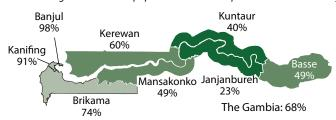
Kanifing

Kanifing: Key Results from the 2019-20 Gambia Demographic and Health Survey (GDHS)

The 2019-20 Gambia Demographic and Health Survey (GDHS) provides data for monitoring the health situation of the population in The Gambia. The 2019-20 GDHS is the 2nd Demographic and Health Survey conducted in the country. The survey is based on a nationally representative sample. It provides estimates at the national and LGA levels, as well as for urban and rural areas.

Improved Sanitation Facility by LGA

Percentage of household population with an improved sanitation facility

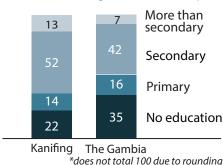


91% of the household population in Kanifing has an **improved toilet**;

100% of the household population in Kanifing have an **improved source of drinking water.**

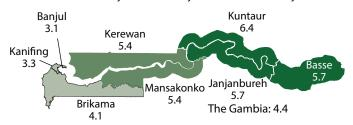
Educational Attainment in Kanifing

Percent distribution of women age 15-49 by highest level of schooling attended or completed



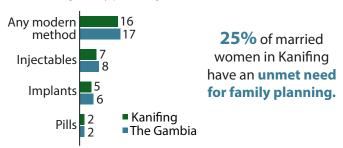
Fertility by LGA

Total fertility rate for the 3 years before the survey



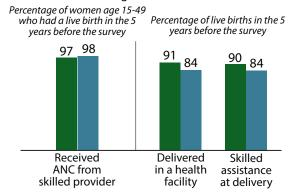
Modern Contraceptive Use in Kanifing

Percentage of married women age 15-49 using family planning



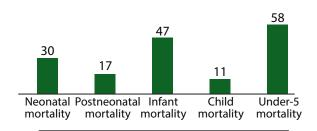
ANC and Delivery Care in Kanifing

■ Kanifing ■ The Gambia



Childhood Mortality in Kanifing

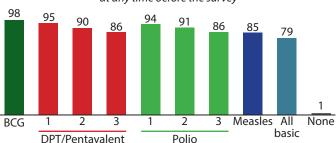
Deaths per 1,000 live births in the 10-year period before the survey



1 in 17 children in Kanifing die before their 5th birthday.

Vaccination Coverage in Kanifing

Percentage of children age 12-23 months vaccinated at any time before the survey



Stunting in Children by LGA

Percentage of children under age 5 who are stunted (too short for their age)

