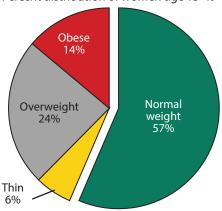
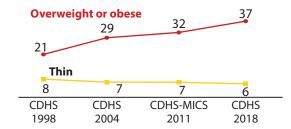
## **Nutritional Status of Women**

Percent distribution of women age 15-49



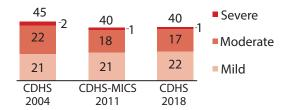
### **Trends in Women's Nutritional Status**

Percent of women age 15-49



## **Trends in Anemia in Women**

Percent of women age 15-49 with anemia





For more information about the 2018 CDHS, contact:

#### In Cameroon:

National Institute of Statistics, PO Box 134, Yaounde, Cameroon; Telephone: +(237) 2 22 22 04 45;

Fax: +(237) 2 22 23 24 37;

Email: contact@stat.cm; www.statistics-cameroon.org.

### In USA:

The DHS Program

530 Gaither Road, Suite 500; Rockville, MD 20850 USA Telephone: +1-301-407-6500; Fax: +1-301-407-6501 Email:info@DHSprogram.com; www.DHSprogram.com

The 2018 Cameroon Demographic and Health Survey (CDHS) was implemented by the National Institute of Statistics (NIS), in collaboration with the Ministry of Public Health. The survey was funded by the Government of Cameroon, the United States Agency for International Development (USAID), the U.S. President's Malaria Initiative (PMI), the United Nations Population Fund (UNFPA) and the Global Fund through the National Malaria Control Program (PNLP). The Statistical, Economic and Social Research and Training Centre for Islamic Countries (SESRIC) provided funding for a module on smoking. *The Centre Pasteur du Cameroun* (CPC) provided technical assistance for HIV lab testing and the International Reference Centre Chantal Biya (IRCCB) provided quality control for lab testing. ICF provided technical assistance through The DHS Program, which is funded by USAID.

Cover photo: © 2005 Rachel Hoy, courtesy of Photoshare.













# 2018 Demographic and Health Survey

## Cameroon





## Maternal Health and Nutrition

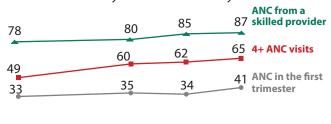


## 2018 Cameroon Demographic and Health Survey: Maternal Health and Nutrition

The 5th Demographic and Health Survey in Cameroon (CDHS 2018) provides information on maternal health and nutrition of women. More than 13,000 women age 15-49 were interviewed in the 2018 CDHS.

## **Trends in Antenatal Care**


Percent of women 15-49 with a live birth in the 5 years before the survey



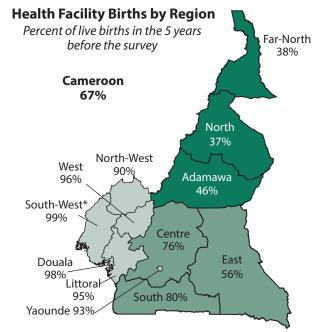
CDHS	CDHS	CDHS-MICS	CDHS
1991	2004	2011	2018

## **Componants of Antenatal Care**

Among women age 15-49 who received ANC for most recent birth in the past 5 years, percent who received the following services:



71% of recent births were protected against neonatal tetanus.



\*Due to security concerns, teams were not permitted to visit some zones in South-West. The data presented for that region are not representative of the region as a whole but reflect the situation in urban areas.

## **Assistance at Delivery** Percent distribution of live births in the

53%

No one

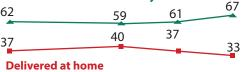
3%

5 years before the survey by birth assistant Doctor Relatives/ 2 in 3 births 16% Other 18% were delivered with the Trad. birth assistant 10% assistance of a Nurse/ midwife/ skilled provider. health aid

## **Trends in Place of Delivery**

Percent of live births in the 5 years before the survey

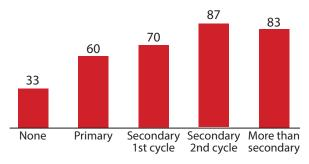
## **Delivered in a health facility**



CDHS	CDHS	CDHS	CDHS-MICS	CDHS
1991	1998	2004	2011	2018

## **Postnatal Care by Mother's Education**

Percent of women with a postnatal care check within 2 days of delivery



The pregnancy-related mortality rate declined from 782 deaths for every 100,000 births in the 2011 CDHS-MICS to **467** in the 2018 CDHS.