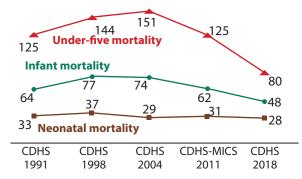
Trends in Childhood Mortality

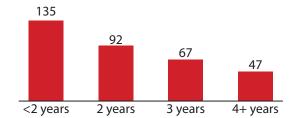
Deaths for every 1,000 live births for the 10 year period before the survey



1 in 12 children dies before reaching age 5.

Under-five Mortality by Previous Birth Interval

Deaths per 1,000 live births for the 10-year period before the survey





For more information about the 2018 CDHS, contact:

In Cameroon:

National Institute of Statistics, PO Box 134, Yaounde, Cameroon; Telephone: +(237) 2 22 22 04 45; Fax: +(237) 2 22 23 24 37;

Email: contact@stat.cm; www.statistics-cameroon.org.

In USA:

The DHS Program

530 Gaither Road, Suite 500; Rockville, MD 20850 USA Telephone: +1-301-407-6500; Fax: +1-301-407-6501 Email:info@DHSprogram.com; www.DHSprogram.com

The 2018 Cameroon Demographic and Health Survey (CDHS) was implemented by the National Institute of Statistics (NIS), in collaboration with the Ministry of Public Health. The survey was funded by the Government of Cameroon, the United States Agency for International Development (USAID), the U.S. President's Malaria Initiative (PMI), the United Nations Population Fund (UNFPA) and the Global Fund through the National Malaria Control Program (PNLP). The Statistical, Economic and Social Research and Training Centre for Islamic Countries (SESRIC) provided funding for a module on smoking. *The Centre Pasteur du Cameroun* (CPC) provided technical assistance for HIV lab testing and the International Reference Centre Chantal Biya (IRCCB) provided quality control for lab testing. ICF provided technical assistance through The DHS Program, which is funded by USAID.

Cover photo used with the permission of UNICEF.















2018 Demographic and Health Survey

Cameroon





Child Health and Nutrition

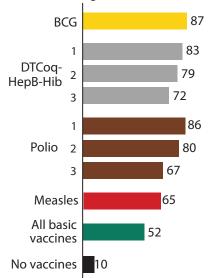


2018 Cameroon Demographic and Health Survey: Child Health and Nutrition

The 5th Demographic and Health Survey in Cameroon (CDHS 2018) provides information on child health and nutrition. More than 13,000 women age 15-49 were interviewed in the 2018 CDHS. They provided information on the health and nutritional status of their children.

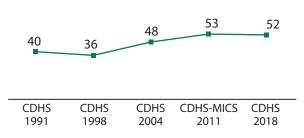
Childhood Vaccinations

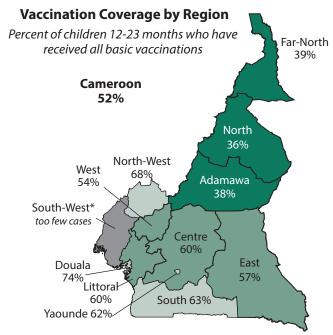
Percent of children 12-23 months who have received the following vaccinations



Trends in Vaccination Coverage

Percent of children 12-23 months who have received all basic vaccinations

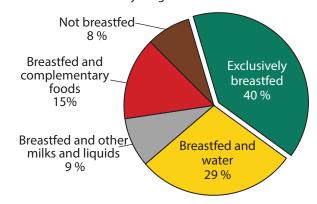




*Due to security concerns, teams were not permitted to visit some zones in South-West. The data presented for that region are not representative of the region as a whole but reflect the situation in urban areas.

Breastfeeding Status

Percent distribution of youngest children under 6 months



Anemia among Children Percent distribution of children 6-59 months Mild anemia 26% Moderate anemia 29% Severe anemia 29%

29% of children under 5 are stunted, or too short for their age.

Trends in Nutritional Status of Children

Percent of children under 5 years

