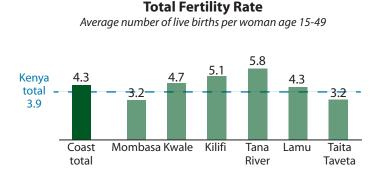
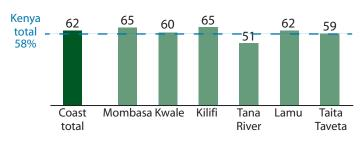


Mombasa

	Mombasa	Kenya total
Fertility and Family Planning		
Total fertility rate (number of children per woman)	3.2	3.9
Current use of <i>any</i> method of family planning (% of currently married women age 15-49)	55	58
Current use of any modern method of family planning (% of currently married women age 15-49)	44	53
Maternal and Child Health		
Maternity care		
Pregnant women who received antenatal care from a skilled provider ¹ (%)	99	96
Pregnant women who received 4+ ANC visits (%)	65	58
Births assisted by a skilled provider ¹ (%)	83	62
Births delivered in a health facility (%)	82	61
Child vaccination		
Children 12–23 months fully vaccinated ² (%)	68	68
Nutrition		
Children under 5 years who are stunted (moderate or severe) (%)	21	26
Children under 5 years who are wasted (moderate or severe) (%)	4	4
Children under 5 years who are underweight (%)	10	11
Children under 5 years who are overweight or obese (%)	4	4
Malaria Prevention and Treatment		
Households with at least one insecticide-treated net ³ (ITN) (%)	57	59
Households with at least one ITN for every 2 persons in the household (universal coverage) (%)	39	34
Children under age 5 who slept under an ITN the night before the survey (%)	62	54
Pregnant women who slept under an ITN the night before the survey (%)	(55)	51
Pregnant women who received 3+ doses of SP/Fansidar to prevent malaria during pregnancy, at least one dose was received during an ANC visit (IPTp) (%)	25	10
Children under age 5 with fever in the 2 weeks before the survey	23	24
Among children under age 5 with fever, percentage who took any ACT	14	23
HIV/AIDS-related Knowledge		
Women 15-49 who know that HIV can be prevented by using condoms and limiting sex to one uninfected partner (%)	83	77
Men 15-49 who know that HIV can be prevented by using condoms and limiting sex to one uninfected partner (%)	96	85
Women 15-49 who have been tested for HIV in the past 12 months and received the results of the last test (%)	58	53
Men 15-49 who have been tested for HIV in the past 12 months and received the results of the last test (%)	40	46

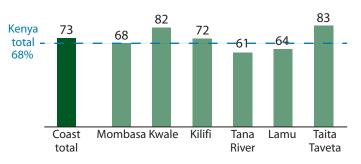


Antenatal Care: 4+ visits Among women with a live birth in the 5 years before the survey, percent with 4+ ANC visits for their last live birth



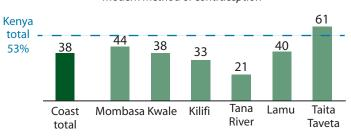
Full Vaccination Rate

Percent of children age 12-23 months who have received all basic vaccinations plus the pneumococcal vaccine



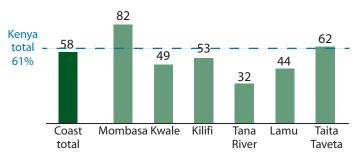
Use of Modern Methods of Family Planning Percent of currently married women using a

modern method of contraception



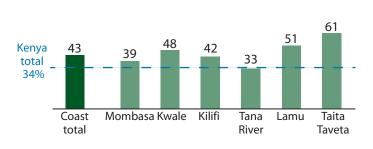
Delivery in a Health Facility

Percentage of live births delivered in a health facility



ITN Access

Percentage of households with at least one insecticide-treated net (ITN) for every two persons who stayed in the household last night



The 2014 Kenya Demographic and Health Survey (2014 KDHS) was implemented by the Kenya National Bureau of Statistics from May 2014 to October 2014 in partnership with the Ministry of Health, the National AIDS Control Council (NACC), the National Council for Population and Development (NCPD), and the Kenya Medical Research Institute (KEMRI). Funding for the KDHS was provided by the Government of Kenya with support from the United States Agency for International Development (USAID), the United Nations Population Fund (UNFPA), the United Kingdom Department for International Develop-

ment (DfID), the World Bank, the Danish International Development Agency (DANIDA), the United Nations Children's Fund (UNICEF), the German Development Bank (KfW), the Clinton Health Access Initiative (CHAI), the World Food Programme (WFP), and the Micronutrient Initiative (MI). ICF International provided technical assistance as well as funding to the project through The DHS Program, a US-AID-funded project providing support and technical assistance in the implementation of population and health surveys in countries worldwide.


Additional information about the 2014 KDHS may be obtained from the Kenya National Bureau of Statistics (KNBS), P.O. Box 30266-00100 GPO Nairobi, Kenya; telephone (Nairobi): 3317586/8, 3317612/22, 3317623, 3317651; fax: 3315977; e-mail: directorgeneral@knbs.or.ke, info@knbs.or.ke; website: www.knbs.or.ke.






	Kwale	Kenya total
Fertility and Family Planning		
Total fertility rate (number of children per woman)	4.7	3.9
Current use of <i>any</i> method of family planning (% of currently married women age 15-49)	42	58
Current use of any modern method of family planning(% of currently married women age 15-49)	38	53
Maternal and Child Health		
Maternity care		
Pregnant women who received antenatal care from a skilled provider ¹ (%)	96	96
Pregnant women who received 4+ ANC visits (%)	60	58
Births assisted by a skilled provider ¹ (%)	50	62
Births delivered in a health facility (%)	49	61
Child vaccination		
Children 12–23 months fully vaccinated ² (%)	82	68
Nutrition		
Children under 5 years who are stunted (moderate or severe) (%)	30	26
Children under 5 years who are wasted (moderate or severe) (%)	4	4
Children under 5 years who are underweight (%)	12	11
Children under 5 years who are overweight or obese (%)	4	4
Malaria Prevention and Treatment		
Households with at least one insecticide-treated net ³ (ITN) (%)	81	59
Households with at least one ITN for every 2 persons in the household (universal coverage) (%)	48	34
Children under age 5 who slept under an ITN the night before the survey (%)	72	54
Pregnant women who slept under an ITN the night before the survey (%)	(85)	51
Pregnant women who received 3+ doses of SP/Fansidar to prevent malaria during pregnancy, at least one dose was received during an ANC visit (IPTp) (%)	52	10
Children under age 5 with fever in the 2 weeks before the survey	26	24
Among children under age 5 with fever, percentage who took any ACT	30	23
HIV/AIDS-related Knowledge		
Women 15-49 who know that HIV can be prevented by using condoms and limiting sex to one uninfected partner (%)	56	77
Men 15-49 who know that HIV can be prevented by using condoms and limiting sex to one uninfected partner (%)	67	85
Women 15-49 who have been tested for HIV in the past 12 months and received the results of the last test (%)	52	53
Men 15-49 who have been tested for HIV in the past 12 months and received the results of the last test (%)	37	46

KWALE




Antenatal Care: 4+ visits Among women with a live birth in the 5 years before the survey, percent with 4+ ANC visits for their last live birth



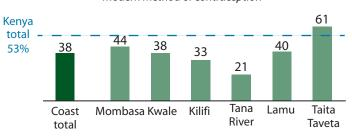
Full Vaccination Rate

Percent of children age 12-23 months who have received all basic vaccinations plus the pneumococcal vaccine



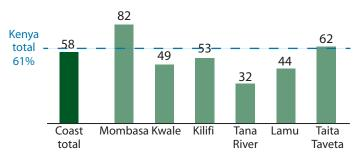
Use of Modern Methods of Family Planning Percent of currently married women using a

modern method of contraception




Delivery in a Health Facility

Percentage of live births delivered in a health facility



ITN Access

Percentage of households with at least one insecticide-treated net (ITN) for every two persons who stayed in the household last night



The 2014 Kenya Demographic and Health Survey (2014 KDHS) was implemented by the Kenya National Bureau of Statistics from May 2014 to October 2014 in partnership with the Ministry of Health, the National AIDS Control Council (NACC), the National Council for Population and Development (NCPD), and the Kenya Medical Research Institute (KEMRI). Funding for the KDHS was provided by the Government of Kenya with support from the United States Agency for International Development (USAID), the United Nations Population Fund (UNFPA), the United Kingdom Department for International Development (DfID), the World Bank, the Danish International Development Agency (DANIDA), the United Nations Children's Fund

(UNICEF), the German Development Bank (KfW), the Clinton Health Access Initiative (CHAI), the World Food Programme (WFP), and the Micronutrient Initiative (MI). ICF International provided technical assistance as well as funding to the project through The DHS Program, a US-AID-funded project providing support and technical assistance in the implementation of population and health surveys in countries worldwide.

Additional information about the 2014 KDHS may be obtained from the Kenya National Bureau of Statistics (KNBS), P.O. Box 30266-00100 GPO Nairobi, Kenya; telephone (Nairobi): 3317586/8, 3317612/22, 3317623, 3317651; fax: 3315977; e-mail: directorgeneral@knbs.or.ke, info@knbs.or.ke; website: www.knbs.or.ke.









	Kilifi	Kenya total
Fertility and Family Planning		
Total fertility rate (number of children per woman)	5.1	3.9
Current use of <i>any</i> method of family planning (% of currently married women age 15-49)	34	58
Current use of any modern method of family planning (% of currently married women age 15-49)	33	53
Maternal and Child Health		
Maternity care		
Pregnant women who received antenatal care from a skilled provider ¹ (%)	98	96
Pregnant women who received 4+ ANC visits (%)	65	58
Births assisted by a skilled provider ¹ (%)	52	62
Births delivered in a health facility (%)	53	61
Child vaccination		
Children 12–23 months fully vaccinated ² (%)	72	68
Nutrition		
Children under 5 years who are stunted (moderate or severe) (%)	40	26
Children under 5 years who are wasted (moderate or severe) (%)	4	4
Children under 5 years who are underweight (%)	17	11
Children under 5 years who are overweight or obese (%)	3	4
Malaria Prevention and Treatment		
Households with at least one insecticide-treated net ³ (ITN) (%)	73	59
Households with at least one ITN for every 2 persons in the household (universal coverage) (%)	42	34
Children under age 5 who slept under an ITN the night before the survey (%)	64	54
Pregnant women who slept under an ITN the night before the survey (%)	58	51
Pregnant women who received 3+ doses of SP/Fansidar to prevent malaria during pregnancy, at least one dose was received during an ANC visit (IPTp) (%)	29	10
Children under age 5 with fever in the 2 weeks before the survey	31	24
Among children under age 5 with fever, percentage who took any ACT	1	23
HIV/AIDS-related Knowledge		
Women 15-49 who know that HIV can be prevented by using condoms and limiting sex to one uninfected partner (%)	73	77
Men 15-49 who know that HIV can be prevented by using condoms and limiting sex to one uninfected partner (%)	44	85
Women 15-49 who have been tested for HIV in the past 12 months and received the results of the last test (%)	54	53
Men 15-49 who have been tested for HIV in the past 12 months and received the results of the last test (%)	42	46

KILIFI




Antenatal Care: 4+ visits Among women with a live birth in the 5 years before the survey, percent with 4+ ANC visits for their last live birth




Full Vaccination Rate

Percent of children age 12-23 months who have received all basic vaccinations plus the pneumococcal vaccine




Use of Modern Methods of Family Planning Percent of currently married women using a

modern method of contraception




Delivery in a Health Facility

Percentage of live births delivered in a health facility



ITN Access

Percentage of households with at least one insecticide-treated net (ITN) for every two persons who stayed in the household last night



The 2014 Kenya Demographic and Health Survey (2014 KDHS) was implemented by the Kenya National Bureau of Statistics from May 2014 to October 2014 in partnership with the Ministry of Health, the National AIDS Control Council (NACC), the National Council for Population and Development (NCPD), and the Kenya Medical Research Institute (KEMRI). Funding for the KDHS was provided by the Government of Kenya with support from the United States Agency for International Development (USAID), the United Nations Population Fund (UNFPA), the United Kingdom Department for International Development (DfID), the World Bank, the Danish International Development Agency (DANIDA), the United Nations Children's Fund

(UNICEF), the German Development Bank (KfW), the Clinton Health Access Initiative (CHAI), the World Food Programme (WFP), and the Micronutrient Initiative (MI). ICF International provided technical assistance as well as funding to the project through The DHS Program, a US-AID-funded project providing support and technical assistance in the implementation of population and health surveys in countries worldwide.


Additional information about the 2014 KDHS may be obtained from the Kenya National Bureau of Statistics (KNBS), P.O. Box 30266-00100 GPO Nairobi, Kenya; telephone (Nairobi): 3317586/8, 3317612/22, 3317623, 3317651; fax: 3315977; e-mail: directorgeneral@knbs.or.ke, info@knbs.or.ke; website: www.knbs.or.ke.






TANA RIVER

	Tana River	Kenya total
Fertility and Family Planning		
Total fertility rate (number of children per woman)	5.8	3.9
Current use of <i>any</i> method of family planning (% of currently married women age 15-49)	29	58
Current use of any modern method of family planning(% of currently married women age 15-49)	21	53
Maternal and Child Health		
Maternity care		
Pregnant women who received antenatal care from a skilled provider ¹ (%)	94	96
Pregnant women who received 4+ ANC visits (%)	51	58
Births assisted by a skilled provider ¹ (%)	32	62
Births delivered in a health facility (%)	32	61
Child vaccination		
Children 12–23 months fully vaccinated ² (%)	61	68
Nutrition		
Children under 5 years who are stunted (moderate or severe) (%)	28	26
Children under 5 years who are wasted (moderate or severe) (%)	6	4
Children under 5 years who are underweight (%)	19	11
Children under 5 years who are overweight or obese (%)	1	4
Malaria Prevention and Treatment		
Households with at least one insecticide-treated net ³ (ITN) (%)	65	59
Households with at least one ITN for every 2 persons in the household (universal coverage) (%)	33	34
Children under age 5 who slept under an ITN the night before the survey (%)	57	54
Pregnant women who slept under an ITN the night before the survey (%)	48	51
Pregnant women who received 3+ doses of SP/Fansidar to prevent malaria during pregnancy, at least one dose was received during an ANC visit (IPTp) (%)	21	10
Children under age 5 with fever in the 2 weeks before the survey	27	24
Among children under age 5 with fever, percentage who took any ACT	10	23
HIV/AIDS-related Knowledge		
Women 15-49 who know that HIV can be prevented by using condoms and limiting sex to one uninfected partner (%)	58	77
Men 15-49 who know that HIV can be prevented by using condoms and limiting sex to one uninfected partner (%)	71	85
Women 15-49 who have been tested for HIV in the past 12 months and received the results of the last test (%)	42	53
Men 15-49 who have been tested for HIV in the past 12 months and received the results of the last test (%)	36	46




Antenatal Care: 4+ visits Among women with a live birth in the 5 years before the survey, percent with 4+ ANC visits for their last live birth




Full Vaccination Rate

Percent of children age 12-23 months who have received all basic vaccinations plus the pneumococcal vaccine




Use of Modern Methods of Family Planning Percent of currently married women using a

modern method of contraception




Delivery in a Health Facility

Percentage of live births delivered in a health facility



ITN Access

Percentage of households with at least one insecticide-treated net (ITN) for every two persons who stayed in the household last night



The 2014 Kenya Demographic and Health Survey (2014 KDHS) was implemented by the Kenya National Bureau of Statistics from May 2014 to October 2014 in partnership with the Ministry of Health, the National AIDS Control Council (NACC), the National Council for Population and Development (NCPD), and the Kenya Medical Research Institute (KEMRI). Funding for the KDHS was provided by the Government of Kenya with support from the United States Agency for International Development (USAID), the United Nations Population Fund (UNFPA), the United Kingdom Department for International Development (DfID), the World Bank, the Danish International Development Agency (DANIDA), the United Nations Children's Fund

(UNICEF), the German Development Bank (KfW), the Clinton Health Access Initiative (CHAI), the World Food Programme (WFP), and the Micronutrient Initiative (MI). ICF International provided technical assistance as well as funding to the project through The DHS Program, a US-AID-funded project providing support and technical assistance in the implementation of population and health surveys in countries worldwide.

Additional information about the 2014 KDHS may be obtained from the Kenya National Bureau of Statistics (KNBS), P.O. Box 30266-00100 GPO Nairobi, Kenya; telephone (Nairobi): 3317586/8, 3317612/22, 3317623, 3317651; fax: 3315977; e-mail: directorgeneral@knbs.or.ke, info@knbs.or.ke; website: www.knbs.or.ke.









	Lamu	Kenya total
Fertility and Family Planning		
Total fertility rate (number of children per woman)	4.3	3.9
Current use of <i>any</i> method of family planning (% of currently married women age 15-49)	42	58
Current use of any modern method of family planning (% of currently married women age 15-49)	40	53
Maternal and Child Health		
Maternity care		
Pregnant women who received antenatal care from a skilled provider ¹ (%)	96	96
Pregnant women who received 4+ ANC visits (%)	62	58
Births assisted by a skilled provider ¹ (%)	47	62
Births delivered in a health facility (%)	44	61
Child vaccination		
Children 12–23 months fully vaccinated ² (%)	64	68
Nutrition		
Children under 5 years who are stunted (moderate or severe) (%)	29	26
Children under 5 years who are wasted (moderate or severe) (%)	4	4
Children under 5 years who are underweight (%)	12	11
Children under 5 years who are overweight or obese (%)	2	4
Malaria Prevention and Treatment		
Households with at least one insecticide-treated net ³ (ITN) (%)	71	59
Households with at least one ITN for every 2 persons in the household (universal coverage) (%)	51	34
Children under age 5 who slept under an ITN the night before the survey (%)	58	54
Pregnant women who slept under an ITN the night before the survey (%)	(64)	51
Pregnant women who received 3+ doses of SP/Fansidar to prevent malaria during pregnancy, at least one dose was received during an ANC visit (IPTp) (%)	36	10
Children under age 5 with fever in the 2 weeks before the survey	22	24
Among children under age 5 with fever, percentage who took any ACT	1	23
HIV/AIDS-related Knowledge		
Women 15-49 who know that HIV can be prevented by using condoms and limiting sex to one uninfected partner (%)	68	77
Men 15-49 who know that HIV can be prevented by using condoms and limiting sex to one uninfected partner (%)	84	85
Women 15-49 who have been tested for HIV in the past 12 months and received the results of the last test (%)	45	53
Men 15-49 who have been tested for HIV in the past 12 months and received the results of the last test (%)	41	46

LAMU




Antenatal Care: 4+ visits Among women with a live birth in the 5 years before the survey, percent with 4+ ANC visits for their last live birth




Full Vaccination Rate

Percent of children age 12-23 months who have received all basic vaccinations plus the pneumococcal vaccine




Use of Modern Methods of Family Planning Percent of currently married women using a

modern method of contraception




Delivery in a Health Facility

Percentage of live births delivered in a health facility



ITN Access

Percentage of households with at least one insecticide-treated net (ITN) for every two persons who stayed in the household last night



The 2014 Kenya Demographic and Health Survey (2014 KDHS) was implemented by the Kenya National Bureau of Statistics from May 2014 to October 2014 in partnership with the Ministry of Health, the National AIDS Control Council (NACC), the National Council for Population and Development (NCPD), and the Kenya Medical Research Institute (KEMRI). Funding for the KDHS was provided by the Government of Kenya with support from the United States Agency for International Development (USAID), the United Nations Population Fund (UNFPA), the United Kingdom Department for International Development (DfID), the World Bank, the Danish International Development Agency (DANIDA), the United Nations Children's Fund

(UNICEF), the German Development Bank (KfW), the Clinton Health Access Initiative (CHAI), the World Food Programme (WFP), and the Micronutrient Initiative (MI). ICF International provided technical assistance as well as funding to the project through The DHS Program, a US-AID-funded project providing support and technical assistance in the implementation of population and health surveys in countries worldwide.


Additional information about the 2014 KDHS may be obtained from the Kenya National Bureau of Statistics (KNBS), P.O. Box 30266-00100 GPO Nairobi, Kenya; telephone (Nairobi): 3317586/8, 3317612/22, 3317623, 3317651; fax: 3315977; e-mail: directorgeneral@knbs.or.ke, info@knbs.or.ke; website: www.knbs.or.ke.






Ταιτά Τάνετα

	Taita Taveta	Kenya total
Fertility and Family Planning		
Total fertility rate (number of children per woman)	3.2	3.9
Current use of <i>any</i> method of family planning (% of currently married women age 15-49)	68	58
Current use of any modern method of family planning(% of currently married women age 15-49)	61	53
Maternal and Child Health		
Maternity care		
Pregnant women who received antenatal care from a skilled provider ¹ (%)	98	96
Pregnant women who received 4+ ANC visits (%)	59	58
Births assisted by a skilled provider ¹ (%)	63	62
Births delivered in a health facility (%)	62	61
Child vaccination		
Children 12–23 months fully vaccinated ² (%)	83	68
Nutrition		
Children under 5 years who are stunted (moderate or severe) (%)	24	26
Children under 5 years who are wasted (moderate or severe) (%)	7	4
Children under 5 years who are underweight (%)	8	11
Children under 5 years who are overweight or obese (%)	4	4
Malaria Prevention and Treatment		
Households with at least one insecticide-treated net ³ (ITN) (%)	80	59
Households with at least one ITN for every 2 persons in the household (universal coverage) (%)	61	34
Children under age 5 who slept under an ITN the night before the survey (%)	82	54
Pregnant women who slept under an ITN the night before the survey (%)	*	51
Pregnant women who received 3+ doses of SP/Fansidar to prevent malaria during pregnancy, at least one dose was received during an ANC visit (IPTp) (%)	32	10
Children under age 5 with fever in the 2 weeks before the survey	30	24
Among children under age 5 with fever, percentage who took any ACT	1	23
HIV/AIDS-related Knowledge		
Women 15-49 who know that HIV can be prevented by using condoms and limiting sex to one uninfected partner (%)	83	77
Men 15-49 who know that HIV can be prevented by using condoms and limiting sex to one uninfected partner (%)	85	85
Women 15-49 who have been tested for HIV in the past 12 months and received the results of the last test (%)	51	53
Men 15-49 who have been tested for HIV in the past 12 months and received the results of the last test (%)	48	46




Antenatal Care: 4+ visits Among women with a live birth in the 5 years before the survey, percent with 4+ ANC visits for their last live birth




Full Vaccination Rate

Percent of children age 12-23 months who have received all basic vaccinations plus the pneumococcal vaccine




Use of Modern Methods of Family Planning Percent of currently married women using a

modern method of contraception




Delivery in a Health Facility

Percentage of live births delivered in a health facility



ITN Access

Percentage of households with at least one insecticide-treated net (ITN) for every two persons who stayed in the household last night



The 2014 Kenya Demographic and Health Survey (2014 KDHS) was implemented by the Kenya National Bureau of Statistics from May 2014 to October 2014 in partnership with the Ministry of Health, the National AIDS Control Council (NACC), the National Council for Population and Development (NCPD), and the Kenya Medical Research Institute (KEMRI). Funding for the KDHS was provided by the Government of Kenya with support from the United States Agency for International Development (USAID), the United Nations Population Fund (UNFPA), the United Kingdom Department for International Development (DfID), the World Bank, the Danish International Development Agency (DANIDA), the United Nations Children's Fund

(UNICEF), the German Development Bank (KfW), the Clinton Health Access Initiative (CHAI), the World Food Programme (WFP), and the Micronutrient Initiative (MI). ICF International provided technical assistance as well as funding to the project through The DHS Program, a US-AID-funded project providing support and technical assistance in the implementation of population and health surveys in countries worldwide.

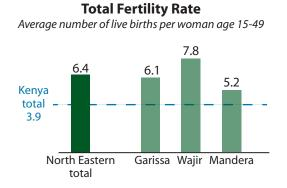
Additional information about the 2014 KDHS may be obtained from the Kenya National Bureau of Statistics (KNBS), P.O. Box 30266-00100 GPO Nairobi, Kenya; telephone (Nairobi): 3317586/8, 3317612/22, 3317623, 3317651; fax: 3315977; e-mail: directorgeneral@knbs.or.ke, info@knbs.or.ke; website: www.knbs.or.ke.





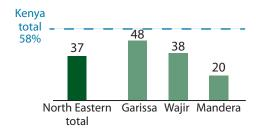


	Garissa	Kenya total
Fertility and Family Planning		
Total fertility rate (number of children per woman)	6.1	3.9
Current use of <i>any</i> method of family planning (% of currently married women age 15-49)	6	58
Current use of any modern method of family planning (% of currently married women age 15-49)	6	53
Maternal and Child Health		
Maternity care		
Pregnant women who received antenatal care from a skilled provider ¹ (%)	87	96
Pregnant women who received 4+ ANC visits (%)	48	58
Births assisted by a skilled provider ¹ (%)	40	62
Births delivered in a health facility (%)	37	61
Child vaccination		
Children 12–23 months fully vaccinated ² (%)	54	68
Nutrition		
Children under 5 years who are stunted (moderate or severe) (%)	16	26
Children under 5 years who are wasted (moderate or severe) (%)	11	4
Children under 5 years who are underweight (%)	13	11
Children under 5 years who are overweight or obese (%)	2	4
Malaria Prevention and Treatment		
Households with at least one insecticide-treated net ³ (ITN) (%)	61	59
Households with at least one ITN for every 2 persons in the household (universal coverage) (%)	34	34
Children under age 5 who slept under an ITN the night before the survey (%)	48	54
Pregnant women who slept under an ITN the night before the survey (%)	52	51
Pregnant women who received 3+ doses of SP/Fansidar to prevent malaria during pregnancy, at least one dose was received during an ANC visit (IPTp) (%)	0.8	10
Children under age 5 with fever in the 2 weeks before the survey	7	24
Among children under age 5 with fever, percentage who took any ACT	(6)	23
HIV/AIDS-related Knowledge		
Women 15-49 who know that HIV can be prevented by using condoms and limiting sex to one uninfected partner (%)	31	77
Men 15-49 who know that HIV can be prevented by using condoms and limiting sex to one uninfected partner (%)	69	85
Women 15-49 who have been tested for HIV in the past 12 months and received the results of the last test (%)	27	53
Men 15-49 who have been tested for HIV in the past 12 months and received the results of the last test (%)	28	46



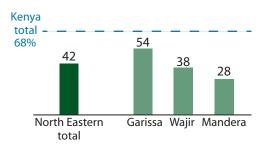
Antenatal Care: 4+ visits

Among women with a live birth in the 5 years before the survey, percent with 4+ ANC visits for their last live birth



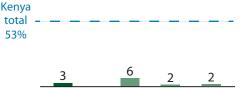
Full Vaccination Rate

Percent of children age 12-23 months who have received all basic vaccinations plus the pneumococcal vaccine



Use of Modern Methods of Family Planning

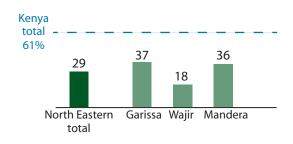
Percent of currently married women using a modern method of contraception



North Eastern Garissa Wajir Mandera total

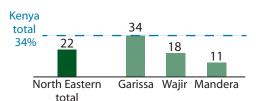
Delivery in a Health Facility

Percentage of live births delivered in a health facility



ITN Access

Percentage of households with at least one insecticide-treated net (ITN) for every two persons who stayed in the household last night



The 2014 Kenya Demographic and Health Survey (2014 KDHS) was implemented by the Kenya National Bureau of Statistics from May 2014 to October 2014 in partnership with the Ministry of Health, the National AIDS Control Council (NACC), the National Council for Population and Development (NCPD), and the Kenya Medical Research Institute (KEMRI). Funding for the KDHS was provided by the Government of Kenya with support from the United States Agency for International Development (USAID), the United Nations Population Fund (UNFPA), the United Kingdom Department for International Development (DfID), the World Bank, the Danish International Development Agency (DANIDA), the United Nations Children's Fund



(UNICEF), the German Development Bank (KfW), the Clinton Health Access Initiative (CHAI), the World Food Programme (WFP), and the Micronutrient Initiative (MI). ICF International provided technical assistance as well as funding to the project through The DHS Program, a US-AID-funded project providing support and technical assistance in the implementation of population and health surveys in countries worldwide.

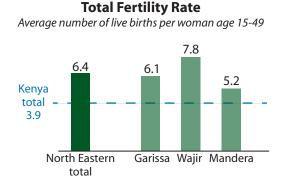
Additional information about the 2014 KDHS may be obtained from the Kenya National Bureau of Statistics (KNBS), P.O. Box 30266-00100 GPO Nairobi, Kenya; telephone (Nairobi): 3317586/8, 3317612/22, 3317623, 3317651; fax: 3315977; e-mail: directorgeneral@knbs.or.ke, info@knbs.or.ke; website: www.knbs.or.ke.





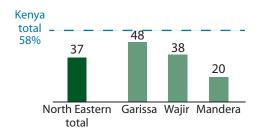
	Wajir	Kenya total
Fertility and Family Planning		
Total fertility rate (number of children per woman)	7.8	3.9
Current use of <i>any</i> method of family planning (% of currently married women age 15-49)	2	58
Current use of any modern method of family planning(% of currently married women age 15-49)	2	53
Maternal and Child Health		
Maternity care		
Pregnant women who received antenatal care from a skilled provider ¹ (%)	58	96
Pregnant women who received 4+ ANC visits (%)	38	58
Births assisted by a skilled provider ¹ (%)	22	62
Births delivered in a health facility (%)	18	61
Child vaccination		
Children 12–23 months fully vaccinated ² (%)	38	68
Nutrition		
Children under 5 years who are stunted (moderate or severe) (%)	26	26
Children under 5 years who are wasted (moderate or severe) (%)	14	4
Children under 5 years who are underweight (%)	21	11
Children under 5 years who are overweight or obese (%)	0.7	4
Malaria Prevention and Treatment		
Households with at least one insecticide-treated net ³ (ITN) (%)	54	59
Households with at least one ITN for every 2 persons in the household (universal coverage) (%)	18	34
Children under age 5 who slept under an ITN the night before the survey (%)	43	54
Pregnant women who slept under an ITN the night before the survey (%)	49	51
Pregnant women who received 3+ doses of SP/Fansidar to prevent malaria during pregnancy, at least one dose was received during an ANC visit (IPTp) (%)	0.5	10
Children under age 5 with fever in the 2 weeks before the survey	13	24
Among children under age 5 with fever, percentage who took any ACT	0.4	23
HIV/AIDS-related Knowledge		
Women 15-49 who know that HIV can be prevented by using condoms and limiting sex to one uninfected partner (%)	15	77
Men 15-49 who know that HIV can be prevented by using condoms and limiting sex to one uninfected partner (%)	11	85
Women 15-49 who have been tested for HIV in the past 12 months and received the results of the last test (%)	21	53
Men 15-49 who have been tested for HIV in the past 12 months and received the results of the last test (%)	32	46

WAJIR



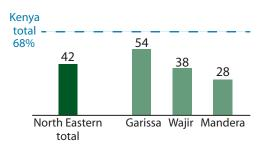
Antenatal Care: 4+ visits

Among women with a live birth in the 5 years before the survey, percent with 4+ ANC visits for their last live birth



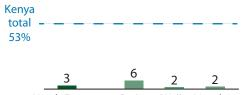
Full Vaccination Rate

Percent of children age 12-23 months who have received all basic vaccinations plus the pneumococcal vaccine



Use of Modern Methods of Family Planning

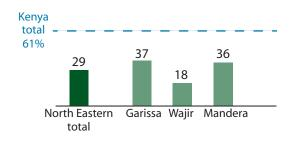
Percent of currently married women using a modern method of contraception



North Eastern Garissa Wajir Mandera total

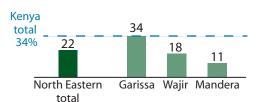
Delivery in a Health Facility

Percentage of live births delivered in a health facility



ITN Access

Percentage of households with at least one insecticide-treated net (ITN) for every two persons who stayed in the household last night



The 2014 Kenya Demographic and Health Survey (2014 KDHS) was implemented by the Kenya National Bureau of Statistics from May 2014 to October 2014 in partnership with the Ministry of Health, the National AIDS Control Council (NACC), the National Council for Population and Development (NCPD), and the Kenya Medical Research Institute (KEMRI). Funding for the KDHS was provided by the Government of Kenya with support from the United States Agency for International Development (USAID), the United Nations Population Fund (UNFPA), the United Kingdom Department for International Development (DfID), the World Bank, the Danish International Development Agency (DANIDA), the United Nations Children's Fund



(UNICEF), the German Development Bank (KfW), the Clinton Health Access Initiative (CHAI), the World Food Programme (WFP), and the Micronutrient Initiative (MI). ICF International provided technical assistance as well as funding to the project through The DHS Program, a US-AID-funded project providing support and technical assistance in the implementation of population and health surveys in countries worldwide.

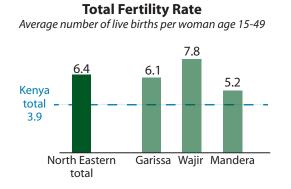
Additional information about the 2014 KDHS may be obtained from the Kenya National Bureau of Statistics (KNBS), P.O. Box 30266-00100 GPO Nairobi, Kenya; telephone (Nairobi): 3317586/8, 3317612/22, 3317623, 3317651; fax: 3315977; e-mail: directorgeneral@knbs.or.ke, info@knbs.or.ke; website: www.knbs.or.ke.





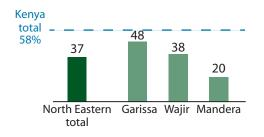


	Mandera	Kenya total
Fertility and Family Planning		
Total fertility rate (number of children per woman)	5.2	3.9
Current use of <i>any</i> method of family planning (% of currently married women age 15-49)	2	58
Current use of any modern method of family planning (% of currently married women age 15-49)	2	53
Maternal and Child Health		
Maternity care		
Pregnant women who received antenatal care from a skilled provider ¹ (%)	51	96
Pregnant women who received 4+ ANC visits (%)	20	58
Births assisted by a skilled provider ¹ (%)	39	62
Births delivered in a health facility (%)	36	61
Child vaccination		
Children 12–23 months fully vaccinated ² (%)	28	68
Nutrition		
Children under 5 years who are stunted (moderate or severe) (%)	36	26
Children under 5 years who are wasted (moderate or severe) (%)	15	4
Children under 5 years who are underweight (%)	25	11
Children under 5 years who are overweight or obese (%)	6	4
Malaria Prevention and Treatment		
Households with at least one insecticide-treated net ³ (ITN) (%)	29	59
Households with at least one ITN for every 2 persons in the household (universal coverage) (%)	11	34
Children under age 5 who slept under an ITN the night before the survey (%)	26	54
Pregnant women who slept under an ITN the night before the survey (%)	20	51
Pregnant women who received 3+ doses of SP/Fansidar to prevent malaria during pregnancy, at least one dose was received during an ANC visit (IPTp) (%)	3	10
Children under age 5 with fever in the 2 weeks before the survey	5	24
Among children under age 5 with fever, percentage who took any ACT	*	23
HIV/AIDS-related Knowledge		
Women 15-49 who know that HIV can be prevented by using condoms and limiting sex to one uninfected partner (%)	13	77
Men 15-49 who know that HIV can be prevented by using condoms and limiting sex to one uninfected partner (%)	58	85
Women 15-49 who have been tested for HIV in the past 12 months and received the results of the last test (%)	8	53
Men 15-49 who have been tested for HIV in the past 12 months and received the results of the last test (%)	3	46



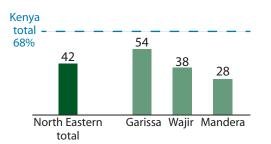
Antenatal Care: 4+ visits

Among women with a live birth in the 5 years before the survey, percent with 4+ ANC visits for their last live birth



Full Vaccination Rate

Percent of children age 12-23 months who have received all basic vaccinations plus the pneumococcal vaccine



Use of Modern Methods of Family Planning

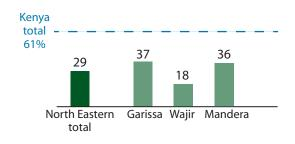
Percent of currently married women using a modern method of contraception

Kenya total 53% 6 3 North Eastern Garissa Wajir Mandera

total

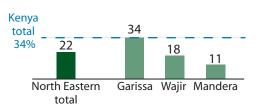
Delivery in a Health Facility

Percentage of live births delivered in a health facility



ITN Access

Percentage of households with at least one insecticide-treated net (ITN) for every two persons who stayed in the household last night



The 2014 Kenya Demographic and Health Survey (2014 KDHS) was implemented by the Kenya National Bureau of Statistics from May 2014 to October 2014 in partnership with the Ministry of Health, the National AIDS Control Council (NACC), the National Council for Population and Development (NCPD), and the Kenya Medical Research Institute (KEMRI). Funding for the KDHS was provided by the Government of Kenya with support from the United States Agency for International Development (USAID), the United Nations Population Fund (UNFPA), the United Kingdom Department for International Development (DfID), the World Bank, the Danish International Development Agency (DANIDA), the United Nations Children's Fund



(UNICEF), the German Development Bank (KfW), the Clinton Health Access Initiative (CHAI), the World Food Programme (WFP), and the Micronutrient Initiative (MI). ICF International provided technical assistance as well as funding to the project through The DHS Program, a US-AID-funded project providing support and technical assistance in the implementation of population and health surveys in countries worldwide.

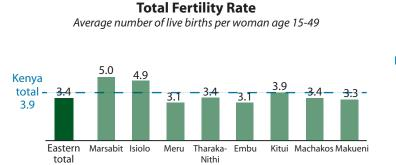
Additional information about the 2014 KDHS may be obtained from the Kenya National Bureau of Statistics (KNBS), P.O. Box 30266-00100 GPO Nairobi, Kenya; telephone (Nairobi): 3317586/8, 3317612/22, 3317623, 3317651; fax: 3315977; e-mail: directorgeneral@knbs.or.ke, info@knbs.or.ke; website: www.knbs.or.ke.



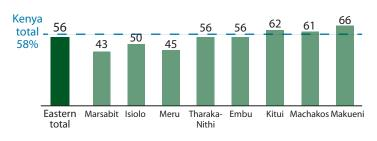




	Marsabit	Kenya total
Fertility and Family Planning		
Total fertility rate (number of children per woman)	5.0	3.9
Current use of <i>any</i> method of family planning (% of currently married women age 15-49)	12	58
Current use of any modern method of family planning (% of currently married women age 15-49)	11	53
Maternal and Child Health		
Maternity care		
Pregnant women who received antenatal care from a skilled provider ¹ (%)	76	96
Pregnant women who received 4+ ANC visits (%)	43	58
Births assisted by a skilled provider ¹ (%)	26	62
Births delivered in a health facility (%)	26	61
Child vaccination		
Children 12–23 months fully vaccinated ² (%)	67	68
Nutrition		
Children under 5 years who are stunted (moderate or severe) (%)	27	26
Children under 5 years who are wasted (moderate or severe) (%)	16	4
Children under 5 years who are underweight (%)	30	11
Children under 5 years who are overweight or obese (%)	1	4
Malaria Prevention and Treatment		
Households with at least one insecticide-treated net ³ (ITN) (%)	25	59
Households with at least one ITN for every 2 persons in the household (universal coverage) (%)	7	34
Children under age 5 who slept under an ITN the night before the survey (%)	12	54
Pregnant women who slept under an ITN the night before the survey (%)	8	51
Pregnant women who received 3+ doses of SP/Fansidar to prevent malaria during pregnancy, at least one dose was received during an ANC visit (IPTp) (%)	0.6	10
Children under age 5 with fever in the 2 weeks before the survey	19	24
Among children under age 5 with fever, percentage who took any ACT	10	23
HIV/AIDS-related Knowledge		
Women 15-49 who know that HIV can be prevented by using condoms and limiting sex to one uninfected partner (%)	45	77
Men 15-49 who know that HIV can be prevented by using condoms and limiting sex to one uninfected partner (%)	95	85
Women 15-49 who have been tested for HIV in the past 12 months and received the results of the last test (%)	34	53
Men 15-49 who have been tested for HIV in the past 12 months and received the results of the last test (%)	51	46

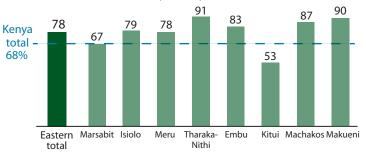


Antenatal Care: 4+ visits Among women with a live birth in the 5 years before the survey, percent with 4+ ANC visits for their last live birth



Full Vaccination Rate

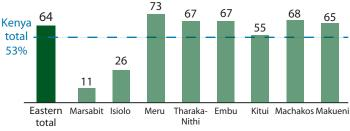
Percent of children age 12-23 months who have received all basic vaccinations plus the pneumococcal vaccine



Use of Modern Methods of Family Planning

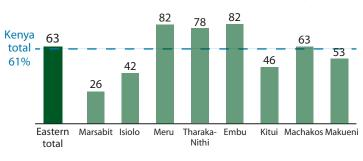
Percent of currently married women using a

modern method of contraception



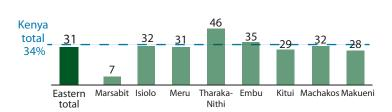
Delivery in a Health Facility

Percentage of live births delivered in a health facility



ITN Access

Percentage of households with at least one insecticide-treated net (ITN) for every two persons who stayed in the household last night



The 2014 Kenya Demographic and Health Survey (2014 KDHS) was implemented by the Kenya National Bureau of Statistics from May 2014 to October 2014 in partnership with the Ministry of Health, the National AIDS Control Council (NACC), the National Council for Population and Development (NCPD), and the Kenya Medical Research Institute (KEMRI). Funding for the KDHS was provided by the Government of Kenya with support from the United States Agency for International Development (USAID), the United Nations Population Fund (UNFPA), the United Kingdom Department for International Development (DfID), the World Bank, the Danish International Development Agency (DANIDA), the United Nations Children's Fund



(UNICEF), the German Development Bank (KfW), the Clinton Health Access Initiative (CHAI), the World Food Programme (WFP), and the Micronutrient Initiative (MI). ICF International provided technical assistance as well as funding to the project through The DHS Program, a US-AID-funded project providing support and technical assistance in the implementation of population and health surveys in countries worldwide.

Additional information about the 2014 KDHS may be obtained from the Kenya National Bureau of Statistics (KNBS), P.O. Box 30266-00100 GPO Nairobi, Kenya; telephone (Nairobi): 3317586/8, 3317612/22, 3317623, 3317651; fax: 3315977; e-mail: directorgeneral@knbs.or.ke, info@knbs.or.ke; website: www.knbs.or.ke.

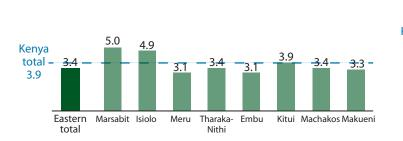






ISIOLO

	Isiolo	Kenya total
Fertility and Family Planning		
Total fertility rate (number of children per woman)	4.9	3.9
Current use of <i>any</i> method of family planning (% of currently married women age 15-49)	27	58
Current use of any modern method of family planning(% of currently married women age 15-49)	26	53
Maternal and Child Health		
Maternity care		
Pregnant women who received antenatal care from a skilled provider ¹ (%)	96	96
Pregnant women who received 4+ ANC visits (%)	50	58
Births assisted by a skilled provider ¹ (%)	44	62
Births delivered in a health facility (%)	42	61
Child vaccination		
Children 12–23 months fully vaccinated ² (%)	79	68
Nutrition		
Children under 5 years who are stunted (moderate or severe) (%)	19	26
Children under 5 years who are wasted (moderate or severe) (%)	9	4
Children under 5 years who are underweight (%)	13	11
Children under 5 years who are overweight or obese (%)	2	4
Malaria Prevention and Treatment		
Households with at least one insecticide-treated net ³ (ITN) (%)	63	59
Households with at least one ITN for every 2 persons in the household (universal coverage) (%)	32	34
Children under age 5 who slept under an ITN the night before the survey (%)	58	54
Pregnant women who slept under an ITN the night before the survey (%)	(56)	51
Pregnant women who received 3+ doses of SP/Fansidar to prevent malaria during pregnancy, at least one dose was received during an ANC visit (IPTp) (%)	1	10
Children under age 5 with fever in the 2 weeks before the survey	13	24
Among children under age 5 with fever, percentage who took any ACT	43	23
HIV/AIDS-related Knowledge		
Women 15-49 who know that HIV can be prevented by using condoms and limiting sex to one uninfected partner (%)	74	77
Men 15-49 who know that HIV can be prevented by using condoms and limiting sex to one uninfected partner (%)	71	85
Women 15-49 who have been tested for HIV in the past 12 months and received the results of the last test (%)	46	53
Men 15-49 who have been tested for HIV in the past 12 months and received the results of the last test (%)	41	46

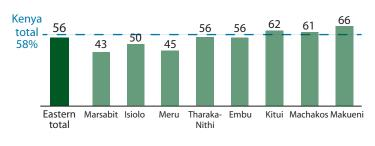


Total Fertility Rate

Average number of live births per woman age 15-49

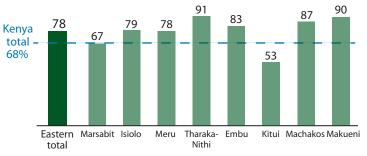
Antenatal Care: 4+ visits

Among women with a live birth in the 5 years before the survey, percent with 4+ ANC visits for their last live birth



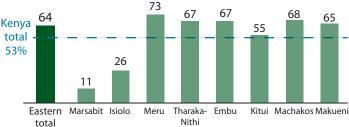
Full Vaccination Rate

Percent of children age 12-23 months who have received all basic vaccinations plus the pneumococcal vaccine



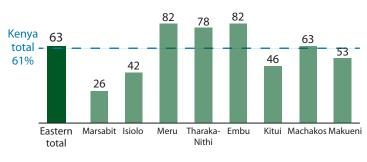
Use of Modern Methods of Family Planning Percent of currently married women using a

modern method of contraception



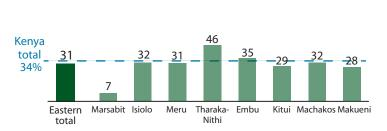
Delivery in a Health Facility

Percentage of live births delivered in a health facility



ITN Access

Percentage of households with at least one insecticide-treated net (ITN) for every two persons who stayed in the household last night



The 2014 Kenya Demographic and Health Survey (2014 KDHS) was implemented by the Kenya National Bureau of Statistics from May 2014 to October 2014 in partnership with the Ministry of Health, the National AIDS Control Council (NACC), the National Council for Population and Development (NCPD), and the Kenya Medical Research Institute (KEMRI). Funding for the KDHS was provided by the Government of Kenya with support from the United States Agency for International Development (USAID), the United Nations Population Fund (UNFPA), the United Kingdom Department for International Develop-



ment (DfID), the World Bank, the Danish International Development Agency (DANIDA), the United Nations Children's Fund (UNICEF), the German Development Bank (KfW), the Clinton Health Access Initiative (CHAI), the World Food Programme (WFP), and the Micronutrient Initiative (MI). ICF International provided technical assistance as well as funding to the project through The DHS Program, a US-AID-funded project providing support and technical assistance in the implementation of population and health surveys in countries worldwide.

Additional information about the 2014 KDHS may be obtained from the Kenya National Bureau of Statistics (KNBS), P.O. Box 30266-00100 GPO Nairobi, Kenya; telephone (Nairobi): 3317586/8, 3317612/22, 3317623, 3317651; fax: 3315977; e-mail: directorgeneral@knbs.or.ke, info@knbs.or.ke; website: www.knbs.or.ke.









	Meru	Kenya total
Fertility and Family Planning		
Total fertility rate (number of children per woman)	3.1	3.9
Current use of <i>any</i> method of family planning (% of currently married women age 15-49)	78	58
Current use of any modern method of family planning(% of currently married women age 15-49)	73	53
Maternal and Child Health		
Maternity care		
Pregnant women who received antenatal care from a skilled provider ¹ (%)	97	96
Pregnant women who received 4+ ANC visits (%)	45	58
Births assisted by a skilled provider ¹ (%)	83	62
Births delivered in a health facility (%)	82	61
Child vaccination		
Children 12–23 months fully vaccinated ² (%)	78	68
Nutrition		
Children under 5 years who are stunted (moderate or severe) (%)	25	26
Children under 5 years who are wasted (moderate or severe) (%)	3	4
Children under 5 years who are underweight (%)	8	11
Children under 5 years who are overweight or obese (%)	5	4
Malaria Prevention and Treatment		
Households with at least one insecticide-treated net ³ (ITN) (%)	54	59
Households with at least one ITN for every 2 persons in the household (universal coverage) (%)	31	34
Children under age 5 who slept under an ITN the night before the survey (%)	59	54
Pregnant women who slept under an ITN the night before the survey (%)	(49)	51
Pregnant women who received 3+ doses of SP/Fansidar to prevent malaria during pregnancy, at least one dose was received during an ANC visit (IPTp) (%)	0	10
Children under age 5 with fever in the 2 weeks before the survey	26	24
Among children under age 5 with fever, percentage who took any ACT	15	23
HIV/AIDS-related Knowledge		
Women 15-49 who know that HIV can be prevented by using condoms and limiting sex to one uninfected partner (%)	79	77
Men 15-49 who know that HIV can be prevented by using condoms and limiting sex to one uninfected partner (%)	86	85
Women 15-49 who have been tested for HIV in the past 12 months and received the results of the last test (%)	45	53
Men 15-49 who have been tested for HIV in the past 12 months and received the results of the last test (%)	38	46

Meru




Antenatal Care: 4+ visits Among women with a live birth in the 5 years before the survey, percent with 4+ ANC visits for their last live birth




Full Vaccination Rate

Percent of children age 12-23 months who have received all basic vaccinations plus the pneumococcal vaccine



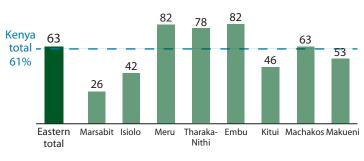
Use of Modern Methods of Family Planning

Percent of currently married women using a modern method of contraception



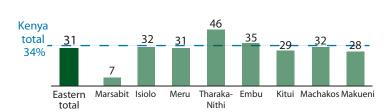
Delivery in a Health Facility

Percentage of live births delivered in a health facility



ITN Access

Percentage of households with at least one insecticide-treated net (ITN) for every two persons who stayed in the household last night



The 2014 Kenya Demographic and Health Survey (2014 KDHS) was implemented by the Kenya National Bureau of Statistics from May 2014 to October 2014 in partnership with the Ministry of Health, the National AIDS Control Council (NACC), the National Council for Population and Development (NCPD), and the Kenya Medical Research Institute (KEMRI). Funding for the KDHS was provided by the Government of Kenya with support from the United States Agency for International Development (USAID), the United Nations Population Fund (UNFPA), the United Kingdom Department for International Develop-



ment (DfID), the World Bank, the Danish International Development Agency (DANIDA), the United Nations Children's Fund (UNICEF), the German Development Bank (KfW), the Clinton Health Access Initiative (CHAI), the World Food Programme (WFP), and the Micronutrient Initiative (MI). ICF International provided technical assistance as well as funding to the project through The DHS Program, a US-AID-funded project providing support and technical assistance in the implementation of population and health surveys in countries worldwide.

Additional information about the 2014 KDHS may be obtained from the Kenya National Bureau of Statistics (KNBS), P.O. Box 30266-00100 GPO Nairobi, Kenya; telephone (Nairobi): 3317586/8, 3317612/22, 3317623, 3317651; fax: 3315977; e-mail: directorgeneral@knbs.or.ke, info@knbs.or.ke; website: www.knbs.or.ke.



Information on The DHS Program may be obtained from ICF International, 530 Gaither Road, Suite 500, Rockville MD, 20850, USA; telephone: 301-407-6500; fax: 301.407.6501; e-mail: info@DHSprogram.com; website: www.DHSprogram.com.







licronutrient Initiative



wfp.org



unicef









THARAKA-NITHI

	Tharaka-Nithi	Kenya total
Fertility and Family Planning		
Total fertility rate (number of children per woman)	3.4	3.9
Current use of <i>any</i> method of family planning (% of currently married women age 15-49)	74	58
Current use of any modern method of family planning (% of currently married women age 15-49)	67	53
Maternal and Child Health		
Maternity care		
Pregnant women who received antenatal care from a skilled provider ¹ (%)	98	96
Pregnant women who received 4+ ANC visits (%)	56	58
Births assisted by a skilled provider ¹ (%)	77	62
Births delivered in a health facility (%)	78	61
Child vaccination		
Children 12–23 months fully vaccinated ² (%)	91	68
Nutrition		
Children under 5 years who are stunted (moderate or severe) (%)	33	26
Children under 5 years who are wasted (moderate or severe) (%)	3	4
Children under 5 years who are underweight (%)	11	11
Children under 5 years who are overweight or obese (%)	4	4
Malaria Prevention and Treatment		
Households with at least one insecticide-treated net ³ (ITN) (%)	67	59
Households with at least one ITN for every 2 persons in the household (universal coverage) (%)	46	34
Children under age 5 who slept under an ITN the night before the survey (%)	62	54
Pregnant women who slept under an ITN the night before the survey (%)	*	51
Pregnant women who received 3+ doses of SP/Fansidar to prevent malaria during pregnancy, at least one dose was received during an ANC visit (IPTp) (%)	7	10
Children under age 5 with fever in the 2 weeks before the survey	28	24
Among children under age 5 with fever, percentage who took any ACT	10	23
HIV/AIDS-related Knowledge		
Women 15-49 who know that HIV can be prevented by using condoms and limiting sex to one uninfected partner (%)	74	77
Men 15-49 who know that HIV can be prevented by using condoms and limiting sex to one uninfected partner (%)	81	85
Women 15-49 who have been tested for HIV in the past 12 months and received the results of the last test (%)	52	53
Men 15-49 who have been tested for HIV in the past 12 months and received the results of the last test (%)	43	46




Antenatal Care: 4+ visits Among women with a live birth in the 5 years before the survey, percent with 4+ ANC visits for their last live birth




Full Vaccination Rate

Percent of children age 12-23 months who have received all basic vaccinations plus the pneumococcal vaccine




Use of Modern Methods of Family Planning

Percent of currently married women using a modern method of contraception




Delivery in a Health Facility

Percentage of live births delivered in a health facility



ITN Access

Percentage of households with at least one insecticide-treated net (ITN) for every two persons who stayed in the household last night



The 2014 Kenya Demographic and Health Survey (2014 KDHS) was implemented by the Kenya National Bureau of Statistics from May 2014 to October 2014 in partnership with the Ministry of Health, the National AIDS Control Council (NACC), the National Council for Population and Development (NCPD), and the Kenya Medical Research Institute (KEMRI). Funding for the KDHS was provided by the Government of Kenya with support from the United States Agency for International Development (USAID), the United Nations Population Fund (UNFPA), the United Kingdom Department for International Develop-



ment (DfID), the World Bank, the Danish International Development Agency (DANIDA), the United Nations Children's Fund (UNICEF), the German Development Bank (KfW), the Clinton Health Access Initiative (CHAI), the World Food Programme (WFP), and the Micronutrient Initiative (MI). ICF International provided technical assistance as well as funding to the project through The DHS Program, a US-AID-funded project providing support and technical assistance in the implementation of population and health surveys in countries worldwide.

Additional information about the 2014 KDHS may be obtained from the Kenya National Bureau of Statistics (KNBS), P.O. Box 30266-00100 GPO Nairobi, Kenya; telephone (Nairobi): 3317586/8, 3317612/22, 3317623, 3317651; fax: 3315977; e-mail: directorgeneral@knbs.or.ke, info@knbs.or.ke; website: www.knbs.or.ke.



Information on The DHS Program may be obtained from ICF International, 530 Gaither Road, Suite 500, Rockville MD, 20850, USA; telephone: 301-407-6500; fax: 301.407.6501; e-mail: info@DHSprogram.com; website: www.DHSprogram.com.







licronutrient Initiative



wfp.org



unicef











	Embu	Kenya total
Fertility and Family Planning		
Total fertility rate (number of children per woman)	3.1	3.9
Current use of <i>any</i> method of family planning (% of currently married women age 15-49)	71	58
Current use of any modern method of family planning(% of currently married women age 15-49)	67	53
Maternal and Child Health		
Maternity care		
Pregnant women who received antenatal care from a skilled provider ¹ (%)	99	96
Pregnant women who received 4+ ANC visits (%)	56	58
Births assisted by a skilled provider ¹ (%)	82	62
Births delivered in a health facility (%)	82	61
Child vaccination		
Children 12–23 months fully vaccinated ² (%)	83	68
Nutrition		
Children under 5 years who are stunted (moderate or severe) (%)	27	26
Children under 5 years who are wasted (moderate or severe) (%)	3	4
Children under 5 years who are underweight (%)	11	11
Children under 5 years who are overweight or obese (%)	4	4
Malaria Prevention and Treatment		
Households with at least one insecticide-treated net ³ (ITN) (%)	56	59
Households with at least one ITN for every 2 persons in the household (universal coverage) (%)	35	34
Children under age 5 who slept under an ITN the night before the survey (%)	59	54
Pregnant women who slept under an ITN the night before the survey (%)	*	51
Pregnant women who received 3+ doses of SP/Fansidar to prevent malaria during pregnancy, at least one dose was received during an ANC visit (IPTp) (%)	0	10
Children under age 5 with fever in the 2 weeks before the survey	14	24
Among children under age 5 with fever, percentage who took any ACT	(22)	23
HIV/AIDS-related Knowledge		
Women 15-49 who know that HIV can be prevented by using condoms and limiting sex to one uninfected partner (%)	78	77
Men 15-49 who know that HIV can be prevented by using condoms and limiting sex to one uninfected partner (%)	63	85
Women 15-49 who have been tested for HIV in the past 12 months and received the results of the last test (%)	51	53
Men 15-49 who have been tested for HIV in the past 12 months and received the results of the last test (%)	36	46

Емви




Antenatal Care: 4+ visits Among women with a live birth in the 5 years before the survey, percent with 4+ ANC visits for their last live birth




Full Vaccination Rate

Percent of children age 12-23 months who have received all basic vaccinations plus the pneumococcal vaccine




Use of Modern Methods of Family Planning

Percent of currently married women using a modern method of contraception




Delivery in a Health Facility

Percentage of live births delivered in a health facility



ITN Access

Percentage of households with at least one insecticide-treated net (ITN) for every two persons who stayed in the household last night



The 2014 Kenya Demographic and Health Survey (2014 KDHS) was implemented by the Kenya National Bureau of Statistics from May 2014 to October 2014 in partnership with the Ministry of Health, the National AIDS Control Council (NACC), the National Council for Population and Development (NCPD), and the Kenya Medical Research Institute (KEMRI). Funding for the KDHS was provided by the Government of Kenya with support from the United States Agency for International Development (USAID), the United Nations Population Fund (UNFPA), the United Kingdom Department for International Develop-



ment (DfID), the World Bank, the Danish International Development Agency (DANIDA), the United Nations Children's Fund (UNICEF), the German Development Bank (KfW), the Clinton Health Access Initiative (CHAI), the World Food Programme (WFP), and the Micronutrient Initiative (MI). ICF International provided technical assistance as well as funding to the project through The DHS Program, a US-AID-funded project providing support and technical assistance in the implementation of population and health surveys in countries worldwide.

Additional information about the 2014 KDHS may be obtained from the Kenya National Bureau of Statistics (KNBS), P.O. Box 30266-00100 GPO Nairobi, Kenya; telephone (Nairobi): 3317586/8, 3317612/22, 3317623, 3317651; fax: 3315977; e-mail: directorgeneral@knbs.or.ke, info@knbs.or.ke; website: www.knbs.or.ke.



Information on The DHS Program may be obtained from ICF International, 530 Gaither Road, Suite 500, Rockville MD, 20850, USA; telephone: 301-407-6500; fax: 301.407.6501; e-mail: info@DHSprogram.com; website: www.DHSprogram.com.







licronutrient Initiative



wfp.org



unicef









$\overline{\mathbf{x}}$	
Land	V
/ The second	Κιτυι
1	

	Kitui	Kenya total
Fertility and Family Planning		
Total fertility rate (number of children per woman)	3.9	3.9
Current use of <i>any</i> method of family planning (% of currently married women age 15-49)	57	58
Current use of any modern method of family planning(% of currently married women age 15-49)	55	53
Maternal and Child Health		
Maternity care		
Pregnant women who received antenatal care from a skilled provider ¹ (%)	98	96
Pregnant women who received 4+ ANC visits (%)	62	58
Births assisted by a skilled provider ¹ (%)	46	62
Births delivered in a health facility (%)	46	61
Child vaccination		
Children 12–23 months fully vaccinated ² (%)	53	68
Nutrition		
Children under 5 years who are stunted (moderate or severe) (%)	46	26
Children under 5 years who are wasted (moderate or severe) (%)	3	4
Children under 5 years who are underweight (%)	20	11
Children under 5 years who are overweight or obese (%)	3	4
Malaria Prevention and Treatment		
Households with at least one insecticide-treated net ³ (ITN) (%)	61	59
Households with at least one ITN for every 2 persons in the household (universal coverage) (%)	29	34
Children under age 5 who slept under an ITN the night before the survey (%)	40	54
Pregnant women who slept under an ITN the night before the survey (%)	(47)	51
Pregnant women who received 3+ doses of SP/Fansidar to prevent malaria during pregnancy, at least one dose was received during an ANC visit (IPTp) (%)	16	10
Children under age 5 with fever in the 2 weeks before the survey	17	24
Among children under age 5 with fever, percentage who took any ACT	4	23
HIV/AIDS-related Knowledge		
Women 15-49 who know that HIV can be prevented by using condoms and limiting sex to one uninfected partner (%)	50	77
Men 15-49 who know that HIV can be prevented by using condoms and limiting sex to one uninfected partner (%)	82	85
Women 15-49 who have been tested for HIV in the past 12 months and received the results of the last test (%)	56	53
Men 15-49 who have been tested for HIV in the past 12 months and received the results of the last test (%)	33	46




Antenatal Care: 4+ visits Among women with a live birth in the 5 years before the survey, percent with 4+ ANC visits for their last live birth




Full Vaccination Rate

Percent of children age 12-23 months who have received all basic vaccinations plus the pneumococcal vaccine




Use of Modern Methods of Family Planning

Percent of currently married women using a modern method of contraception




Delivery in a Health Facility

Percentage of live births delivered in a health facility



ITN Access

Percentage of households with at least one insecticide-treated net (ITN) for every two persons who stayed in the household last night



The 2014 Kenya Demographic and Health Survey (2014 KDHS) was implemented by the Kenya National Bureau of Statistics from May 2014 to October 2014 in partnership with the Ministry of Health, the National AIDS Control Council (NACC), the National Council for Population and Development (NCPD), and the Kenya Medical Research Institute (KEMRI). Funding for the KDHS was provided by the Government of Kenya with support from the United States Agency for International Development (USAID), the United Nations Population Fund (UNFPA), the United Kingdom Department for International Develop-



ment (DfID), the World Bank, the Danish International Development Agency (DANIDA), the United Nations Children's Fund (UNICEF), the German Development Bank (KfW), the Clinton Health Access Initiative (CHAI), the World Food Programme (WFP), and the Micronutrient Initiative (MI). ICF International provided technical assistance as well as funding to the project through The DHS Program, a US-AID-funded project providing support and technical assistance in the implementation of population and health surveys in countries worldwide.

Additional information about the 2014 KDHS may be obtained from the Kenya National Bureau of Statistics (KNBS), P.O. Box 30266-00100 GPO Nairobi, Kenya; telephone (Nairobi): 3317586/8, 3317612/22, 3317623, 3317651; fax: 3315977; e-mail: directorgeneral@knbs.or.ke, info@knbs.or.ke; website: www.knbs.or.ke.



Information on The DHS Program may be obtained from ICF International, 530 Gaither Road, Suite 500, Rockville MD, 20850, USA; telephone: 301-407-6500; fax: 301.407.6501; e-mail: info@DHSprogram.com; website: www.DHSprogram.com.







licronutrient Initiative



wfp.org



unicef









Маснакоз

	Machakos	Kenya total
Fertility and Family Planning		
Total fertility rate (number of children per woman)	3.4	3.9
Current use of <i>any</i> method of family planning (% of currently married women age 15-49)	76	58
Current use of any modern method of family planning(% of currently married women age 15-49)	68	53
Maternal and Child Health		
Maternity care		
Pregnant women who received antenatal care from a skilled provider ¹ (%)	99	96
Pregnant women who received 4+ ANC visits (%)	61	58
Births assisted by a skilled provider ¹ (%)	63	62
Births delivered in a health facility (%)	63	61
Child vaccination		
Children 12–23 months fully vaccinated ² (%)	87	68
Nutrition		
Children under 5 years who are stunted (moderate or severe) (%)	27	26
Children under 5 years who are wasted (moderate or severe) (%)	7	4
Children under 5 years who are underweight (%)	8	11
Children under 5 years who are overweight or obese (%)	6	4
Malaria Prevention and Treatment		
Households with at least one insecticide-treated net ³ (ITN) (%)	56	59
Households with at least one ITN for every 2 persons in the household (universal coverage) (%)	32	34
Children under age 5 who slept under an ITN the night before the survey (%)	63	54
Pregnant women who slept under an ITN the night before the survey (%)	*	51
Pregnant women who received 3+ doses of SP/Fansidar to prevent malaria during pregnancy, at least one dose was received during an ANC visit (IPTp) (%)	3	10
Children under age 5 with fever in the 2 weeks before the survey	14	24
Among children under age 5 with fever, percentage who took any ACT	(11)	23
HIV/AIDS-related Knowledge		
Women 15-49 who know that HIV can be prevented by using condoms and limiting sex to one uninfected partner (%)	75	77
Men 15-49 who know that HIV can be prevented by using condoms and limiting sex to one uninfected partner (%)	83	85
Women 15-49 who have been tested for HIV in the past 12 months and received the results of the last test (%)	55	53
Men 15-49 who have been tested for HIV in the past 12 months and received the results of the last test (%)	46	46




Antenatal Care: 4+ visits Among women with a live birth in the 5 years before the survey, percent with 4+ ANC visits for their last live birth




Full Vaccination Rate

Percent of children age 12-23 months who have received all basic vaccinations plus the pneumococcal vaccine




Use of Modern Methods of Family Planning

Percent of currently married women using a modern method of contraception




Delivery in a Health Facility

Percentage of live births delivered in a health facility



ITN Access

Percentage of households with at least one insecticide-treated net (ITN) for every two persons who stayed in the household last night



The 2014 Kenya Demographic and Health Survey (2014 KDHS) was implemented by the Kenya National Bureau of Statistics from May 2014 to October 2014 in partnership with the Ministry of Health, the National AIDS Control Council (NACC), the National Council for Population and Development (NCPD), and the Kenya Medical Research Institute (KEMRI). Funding for the KDHS was provided by the Government of Kenya with support from the United States Agency for International Development (USAID), the United Nations Population Fund (UNFPA), the United Kingdom Department for International Develop-



ment (DfID), the World Bank, the Danish International Development Agency (DANIDA), the United Nations Children's Fund (UNICEF), the German Development Bank (KfW), the Clinton Health Access Initiative (CHAI), the World Food Programme (WFP), and the Micronutrient Initiative (MI). ICF International provided technical assistance as well as funding to the project through The DHS Program, a US-AID-funded project providing support and technical assistance in the implementation of population and health surveys in countries worldwide.

Additional information about the 2014 KDHS may be obtained from the Kenya National Bureau of Statistics (KNBS), P.O. Box 30266-00100 GPO Nairobi, Kenya; telephone (Nairobi): 3317586/8, 3317612/22, 3317623, 3317651; fax: 3315977; e-mail: directorgeneral@knbs.or.ke, info@knbs.or.ke; website: www.knbs.or.ke.



Information on The DHS Program may be obtained from ICF International, 530 Gaither Road, Suite 500, Rockville MD, 20850, USA; telephone: 301-407-6500; fax: 301.407.6501; e-mail: info@DHSprogram.com; website: www.DHSprogram.com.







licronutrient Initiative



wfp.org



unicef











	Makueni	Kenya total
Fertility and Family Planning		
Total fertility rate (number of children per woman)	3.3	3.9
Current use of <i>any</i> method of family planning (% of currently married women age 15-49)	80	58
Current use of any modern method of family planning(% of currently married women age 15-49)	65	53
Maternal and Child Health		
Maternity care		
Pregnant women who received antenatal care from a skilled provider ¹ (%)	98	96
Pregnant women who received 4+ ANC visits (%)	66	58
Births assisted by a skilled provider ¹ (%)	55	62
Births delivered in a health facility (%)	53	61
Child vaccination		
Children 12–23 months fully vaccinated ² (%)	90	68
Nutrition		
Children under 5 years who are stunted (moderate or severe) (%)	25	26
Children under 5 years who are wasted (moderate or severe) (%)	2	4
Children under 5 years who are underweight (%)	10	11
Children under 5 years who are overweight or obese (%)	5	4
Malaria Prevention and Treatment		
Households with at least one insecticide-treated net ³ (ITN) (%)	55	59
Households with at least one ITN for every 2 persons in the household (universal coverage) (%)	28	34
Children under age 5 who slept under an ITN the night before the survey (%)	51	54
Pregnant women who slept under an ITN the night before the survey (%)	(48)	51
Pregnant women who received 3+ doses of SP/Fansidar to prevent malaria during pregnancy, at least one dose was received during an ANC visit (IPTp) (%)	7	10
Children under age 5 with fever in the 2 weeks before the survey	14	24
Among children under age 5 with fever, percentage who took any ACT	8	23
HIV/AIDS-related Knowledge		
Women 15-49 who know that HIV can be prevented by using condoms and limiting sex to one uninfected partner (%)	77	77
Men 15-49 who know that HIV can be prevented by using condoms and limiting sex to one uninfected partner (%)	92	85
Women 15-49 who have been tested for HIV in the past 12 months and received the results of the last test (%)	52	53
Men 15-49 who have been tested for HIV in the past 12 months and received the results of the last test (%)	40	46




Antenatal Care: 4+ visits Among women with a live birth in the 5 years before the survey, percent with 4+ ANC visits for their last live birth




Full Vaccination Rate

Percent of children age 12-23 months who have received all basic vaccinations plus the pneumococcal vaccine




Use of Modern Methods of Family Planning

Percent of currently married women using a modern method of contraception




Delivery in a Health Facility

Percentage of live births delivered in a health facility



ITN Access

Percentage of households with at least one insecticide-treated net (ITN) for every two persons who stayed in the household last night



The 2014 Kenya Demographic and Health Survey (2014 KDHS) was implemented by the Kenya National Bureau of Statistics from May 2014 to October 2014 in partnership with the Ministry of Health, the National AIDS Control Council (NACC), the National Council for Population and Development (NCPD), and the Kenya Medical Research Institute (KEMRI). Funding for the KDHS was provided by the Government of Kenya with support from the United States Agency for International Development (USAID), the United Nations Population Fund (UNFPA), the United Kingdom Department for International Develop-



ment (DfID), the World Bank, the Danish International Development Agency (DANIDA), the United Nations Children's Fund (UNICEF), the German Development Bank (KfW), the Clinton Health Access Initiative (CHAI), the World Food Programme (WFP), and the Micronutrient Initiative (MI). ICF International provided technical assistance as well as funding to the project through The DHS Program, a US-AID-funded project providing support and technical assistance in the implementation of population and health surveys in countries worldwide.

Additional information about the 2014 KDHS may be obtained from the Kenya National Bureau of Statistics (KNBS), P.O. Box 30266-00100 GPO Nairobi, Kenya; telephone (Nairobi): 3317586/8, 3317612/22, 3317623, 3317651; fax: 3315977; e-mail: directorgeneral@knbs.or.ke, info@knbs.or.ke; website: www.knbs.or.ke.



Information on The DHS Program may be obtained from ICF International, 530 Gaither Road, Suite 500, Rockville MD, 20850, USA; telephone: 301-407-6500; fax: 301.407.6501; e-mail: info@DHSprogram.com; website: www.DHSprogram.com.







licronutrient Initiative



wfp.org



unicef







Nyandarua

	Nyandarua	Kenya total
Fertility and Family Planning		
Total fertility rate (number of children per woman)	3.5	3.9
Current use of <i>any</i> method of family planning (% of currently married women age 15-49)	66	58
Current use of any modern method of family planning (% of currently married women age 15-49)	60	53
Maternal and Child Health		
Maternity care		
Pregnant women who received antenatal care from a skilled provider ¹ (%)	97	96
Pregnant women who received 4+ ANC visits (%)	58	58
Births assisted by a skilled provider ¹ (%)	85	62
Births delivered in a health facility (%)	86	61
Child vaccination		
Children 12–23 months fully vaccinated ² (%)	78	68
Nutrition		
Children under 5 years who are stunted (moderate or severe) (%)	29	26
Children under 5 years who are wasted (moderate or severe) (%)	2	4
Children under 5 years who are underweight (%)	7	11
Children under 5 years who are overweight or obese (%)	7	4
Malaria Prevention and Treatment		
Households with at least one insecticide-treated net ³ (ITN) (%)	13	59
Households with at least one ITN for every 2 persons in the household (universal coverage) (%)	7	34
Children under age 5 who slept under an ITN the night before the survey (%)	12	54
Pregnant women who slept under an ITN the night before the survey (%)	(7)	51
Pregnant women who received 3+ doses of SP/Fansidar to prevent malaria during pregnancy, at least one dose was received during an ANC visit (IPTp) (%)	2	10
Children under age 5 with fever in the 2 weeks before the survey	17	24
Among children under age 5 with fever, percentage who took any ACT	5	23
HIV/AIDS-related Knowledge		
Women 15-49 who know that HIV can be prevented by using condoms and limiting sex to one uninfected partner (%)	80	77
Men 15-49 who know that HIV can be prevented by using condoms and limiting sex to one uninfected partner (%)	85	85
Women 15-49 who have been tested for HIV in the past 12 months and received the results of the last test (%) Mon 15-40 who have been tested for HIV in the past 12 months and received the results	55	53
Men 15-49 who have been tested for HIV in the past 12 months and received the results of the last test (%)	40	46

Central and Nairobi: Key Indicators from the 2014 KDHS

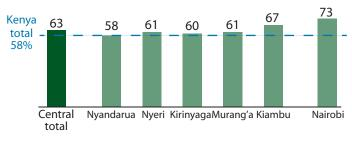
Kenya total 27 2.7 27 3.9 23 Central Nyandarua Nyeri KirinyagaMurang'a Kiambu Nairobi total

Total Fertility Rate

Average number of live births per woman age 15-49

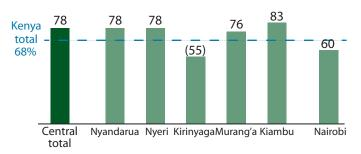
Antenatal Care: 4+ visits

Among women with a live birth in the 5 years before the survey, percent with 4+ ANC visits for their last live birth



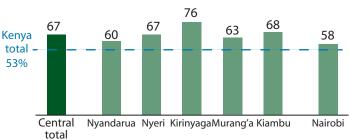
Full Vaccination Rate

Percent of children age 12-23 months who have received all basic vaccinations plus the pneumococcal vaccine



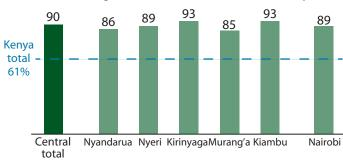
Use of Modern Methods of Family Planning

Percent of currently married women using a modern method of contraception



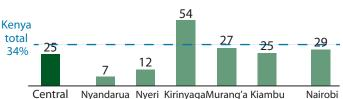
Delivery in a Health Facility

Percentage of live births delivered in a health facility



ITN Access

Percentage of households with at least one insecticide-treated net (ITN) for every two persons who stayed in the household last night



Nyandarua Nyeri KirinyagaMurang'a Kiambu Nairobi total

The 2014 Kenya Demographic and Health Survey (2014 KDHS) was implemented by the Kenya National Bureau of Statistics from May 2014 to October 2014 in partnership with the Ministry of Health, the National AIDS Control Council (NACC), the National Council for Population and Development (NCPD), and the Kenya Medical Research Institute (KEMRI). Funding for the KDHS was provided by the Government of Kenya with support from the United States Agency for International Development (USAID), the United Nations Population Fund (UNFPA), the United Kingdom Department for International Development (DfID), the World Bank, the Danish International Development Agency (DANIDA), the United Nations Children's Fund



(UNICEF), the German Development Bank (KfW), the Clinton Health Access Initiative (CHAI), the World Food Programme (WFP), and the Micronutrient Initiative (MI). ICF International provided technical assistance as well as funding to the project through The DHS Program, a US-AID-funded project providing support and technical assistance in the implementation of population and health surveys in countries worldwide.

Additional information about the 2014 KDHS may be obtained from the Kenya National Bureau of Statistics (KNBS), P.O. Box 30266-00100 GPO Nairobi, Kenya; telephone (Nairobi): 3317586/8, 3317612/22, 3317623, 3317651; fax: 3315977; e-mail: directorgeneral@knbs.or.ke, info@knbs.or.ke; website: www.knbs.or.ke.





lamia tata

	Nyeri
Fertility and I	Family Planning

	Nyeri	Kenya total
Fertility and Family Planning		
Total fertility rate (number of children per woman)	2.7	3.9
Current use of <i>any</i> method of family planning (% of currently married women age 15-49)	73	58
Current use of any modern method of family planning(% of currently married women age 15-49)	67	53
Maternal and Child Health		
Maternity care		
Pregnant women who received antenatal care from a skilled provider ¹ (%)	97	96
Pregnant women who received 4+ ANC visits (%)	61	58
Births assisted by a skilled provider ¹ (%)	88	62
Births delivered in a health facility (%)	89	61
Child vaccination		
Children 12–23 months fully vaccinated ² (%)	78	68
Nutrition		
Children under 5 years who are stunted (moderate or severe) (%)	15	26
Children under 5 years who are wasted (moderate or severe) (%)	2	4
Children under 5 years who are underweight (%)	3	11
Children under 5 years who are overweight or obese (%)	6	4
Malaria Prevention and Treatment		
Households with at least one insecticide-treated net ³ (ITN) (%)	20	59
Households with at least one ITN for every 2 persons in the household (universal coverage) (%)	12	34
Children under age 5 who slept under an ITN the night before the survey (%)	17	54
Pregnant women who slept under an ITN the night before the survey (%)	(14)	51
Pregnant women who received 3+ doses of SP/Fansidar to prevent malaria during pregnancy, at least one dose was received during an ANC visit (IPTp) (%)	2	10
Children under age 5 with fever in the 2 weeks before the survey	14	24
Among children under age 5 with fever, percentage who took any ACT	(0)	23
HIV/AIDS-related Knowledge		
Women 15-49 who know that HIV can be prevented by using condoms and limiting sex to one uninfected partner (%)	77	77
Men 15-49 who know that HIV can be prevented by using condoms and limiting sex to one uninfected partner (%)	85	85
Women 15-49 who have been tested for HIV in the past 12 months and received the results of the last test (%)	55	53
Men 15-49 who have been tested for HIV in the past 12 months and received the results of the last test (%)	47	46

Central and Nairobi: Key Indicators from the 2014 KDHS


Kenya total 27 2.7 27 3.9 23 Central Nyandarua Nyeri KirinyagaMurang'a Kiambu Nairobi total

Total Fertility Rate

Average number of live births per woman age 15-49


Antenatal Care: 4+ visits

Among women with a live birth in the 5 years before the survey, percent with 4+ ANC visits for their last live birth




Full Vaccination Rate

Percent of children age 12-23 months who have received all basic vaccinations plus the pneumococcal vaccine




Use of Modern Methods of Family Planning

Percent of currently married women using a modern method of contraception




Delivery in a Health Facility

Percentage of live births delivered in a health facility



ITN Access

Percentage of households with at least one insecticide-treated net (ITN) for every two persons who stayed in the household last night



Nyandarua Nyeri KirinyagaMurang'a Kiambu Nairobi total

The 2014 Kenya Demographic and Health Survey (2014 KDHS) was implemented by the Kenya National Bureau of Statistics from May 2014 to October 2014 in partnership with the Ministry of Health, the National AIDS Control Council (NACC), the National Council for Population and Development (NCPD), and the Kenya Medical Research Institute (KEMRI). Funding for the KDHS was provided by the Government of Kenya with support from the United States Agency for International Development (USAID), the United Nations Population Fund (UNFPA), the United Kingdom Department for International Development (DfID), the World Bank, the Danish International Development Agency (DANIDA), the United Nations Children's Fund



(UNICEF), the German Development Bank (KfW), the Clinton Health Access Initiative (CHAI), the World Food Programme (WFP), and the Micronutrient Initiative (MI). ICF International provided technical assistance as well as funding to the project through The DHS Program, a US-AID-funded project providing support and technical assistance in the implementation of population and health surveys in countries worldwide.

Additional information about the 2014 KDHS may be obtained from the Kenya National Bureau of Statistics (KNBS), P.O. Box 30266-00100 GPO Nairobi, Kenya; telephone (Nairobi): 3317586/8, 3317612/22, 3317623, 3317651; fax: 3315977; e-mail: directorgeneral@knbs.or.ke, info@knbs.or.ke; website: www.knbs.or.ke.







	Kirinyaga	Kenya total
Fertility and Family Planning		
Total fertility rate (number of children per woman)	2.3	3.9
Current use of <i>any</i> method of family planning (% of currently married women age 15-49)	81	58
Current use of any modern method of family planning(% of currently married women age 15-49)	76	53
Maternal and Child Health		
Maternity care		
Pregnant women who received antenatal care from a skilled provider ¹ (%)	96	96
Pregnant women who received 4+ ANC visits (%)	60	58
Births assisted by a skilled provider ¹ (%)	92	62
Births delivered in a health facility (%)	93	61
Child vaccination		
Children 12–23 months fully vaccinated ² (%)	(55)	68
Nutrition		
Children under 5 years who are stunted (moderate or severe) (%)	17	26
Children under 5 years who are wasted (moderate or severe) (%)	4	4
Children under 5 years who are underweight (%)	8	11
Children under 5 years who are overweight or obese (%)	5	4
Malaria Prevention and Treatment		
Households with at least one insecticide-treated net ³ (ITN) (%)	69	59
Households with at least one ITN for every 2 persons in the household (universal coverage) (%)	54	34
Children under age 5 who slept under an ITN the night before the survey (%)	79	54
Pregnant women who slept under an ITN the night before the survey (%)	(63)	51
Pregnant women who received 3+ doses of SP/Fansidar to prevent malaria during pregnancy, at least one dose was received during an ANC visit (IPTp) (%)	4	10
Children under age 5 with fever in the 2 weeks before the survey	21	24
Among children under age 5 with fever, percentage who took any ACT	(19)	23
HIV/AIDS-related Knowledge		
Women 15-49 who know that HIV can be prevented by using condoms and limiting sex to one uninfected partner (%)	91	77
Men 15-49 who know that HIV can be prevented by using condoms and limiting sex to one uninfected partner (%)	86	85
Women 15-49 who have been tested for HIV in the past 12 months and received the results of the last test (%)	57	53
Men 15-49 who have been tested for HIV in the past 12 months and received the results of the last test (%)	36	46

Central and Nairobi: Key Indicators from the 2014 KDHS


Kenya total 27 2.7 27 3.9 23 Central Nyandarua Nyeri KirinyagaMurang'a Kiambu Nairobi total

Total Fertility Rate

Average number of live births per woman age 15-49


Antenatal Care: 4+ visits

Among women with a live birth in the 5 years before the survey, percent with 4+ ANC visits for their last live birth




Full Vaccination Rate

Percent of children age 12-23 months who have received all basic vaccinations plus the pneumococcal vaccine




Use of Modern Methods of Family Planning

Percent of currently married women using a modern method of contraception




Delivery in a Health Facility

Percentage of live births delivered in a health facility



ITN Access

Percentage of households with at least one insecticide-treated net (ITN) for every two persons who stayed in the household last night



Nyandarua Nyeri KirinyagaMurang'a Kiambu Nairobi total

The 2014 Kenya Demographic and Health Survey (2014 KDHS) was implemented by the Kenya National Bureau of Statistics from May 2014 to October 2014 in partnership with the Ministry of Health, the National AIDS Control Council (NACC), the National Council for Population and Development (NCPD), and the Kenya Medical Research Institute (KEMRI). Funding for the KDHS was provided by the Government of Kenya with support from the United States Agency for International Development (USAID), the United Nations Population Fund (UNFPA), the United Kingdom Department for International Development (DfID), the World Bank, the Danish International Development Agency (DANIDA), the United Nations Children's Fund



(UNICEF), the German Development Bank (KfW), the Clinton Health Access Initiative (CHAI), the World Food Programme (WFP), and the Micronutrient Initiative (MI). ICF International provided technical assistance as well as funding to the project through The DHS Program, a US-AID-funded project providing support and technical assistance in the implementation of population and health surveys in countries worldwide.

Additional information about the 2014 KDHS may be obtained from the Kenya National Bureau of Statistics (KNBS), P.O. Box 30266-00100 GPO Nairobi, Kenya; telephone (Nairobi): 3317586/8, 3317612/22, 3317623, 3317651; fax: 3315977; e-mail: directorgeneral@knbs.or.ke, info@knbs.or.ke; website: www.knbs.or.ke.





Murang'a

	Murang'a	Kenya total
Fertility and Family Planning		
Total fertility rate (number of children per woman)	3.0	3.9
Current use of <i>any</i> method of family planning (% of currently married women age 15-49)	70	58
Current use of any modern method of family planning (% of currently married women age 15-49)	63	53
Maternal and Child Health		
Maternity care		
Pregnant women who received antenatal care from a skilled provider ¹ (%)	97	96
Pregnant women who received 4+ ANC visits (%)	61	58
Births assisted by a skilled provider ¹ (%)	86	62
Births delivered in a health facility (%)	85	61
Child vaccination		
Children 12–23 months fully vaccinated ² (%)	76	68
Nutrition		
Children under 5 years who are stunted (moderate or severe) (%)	19	26
Children under 5 years who are wasted (moderate or severe) (%)	1	4
Children under 5 years who are underweight (%)	6	11
Children under 5 years who are overweight or obese (%)	3	4
Malaria Prevention and Treatment		
Households with at least one insecticide-treated net ³ (ITN) (%)	44	59
Households with at least one ITN for every 2 persons in the household (universal coverage) (%)	27	34
Children under age 5 who slept under an ITN the night before the survey (%)	57	54
Pregnant women who slept under an ITN the night before the survey (%)	(45)	51
Pregnant women who received 3+ doses of SP/Fansidar to prevent malaria during pregnancy, at least one dose was received during an ANC visit (IPTp) (%)	2	10
Children under age 5 with fever in the 2 weeks before the survey	18	24
Among children under age 5 with fever, percentage who took any ACT	(0)	23
HIV/AIDS-related Knowledge		
Women 15-49 who know that HIV can be prevented by using condoms and limiting sex to one uninfected partner (%)	54	77
Men 15-49 who know that HIV can be prevented by using condoms and limiting sex to one uninfected partner (%)	78	85
Women 15-49 who have been tested for HIV in the past 12 months and received the results of the last test (%)	52	53
Men 15-49 who have been tested for HIV in the past 12 months and received the results of the last test (%)	46	46

Central and Nairobi: Key Indicators from the 2014 KDHS


Kenya total 27 2.7 27 3.9 23 Central Nyandarua Nyeri KirinyagaMurang'a Kiambu Nairobi total

Total Fertility Rate

Average number of live births per woman age 15-49


Antenatal Care: 4+ visits

Among women with a live birth in the 5 years before the survey, percent with 4+ ANC visits for their last live birth




Full Vaccination Rate

Percent of children age 12-23 months who have received all basic vaccinations plus the pneumococcal vaccine




Use of Modern Methods of Family Planning

Percent of currently married women using a modern method of contraception




Delivery in a Health Facility

Percentage of live births delivered in a health facility



ITN Access

Percentage of households with at least one insecticide-treated net (ITN) for every two persons who stayed in the household last night



Nyandarua Nyeri KirinyagaMurang'a Kiambu Nairobi total

The 2014 Kenya Demographic and Health Survey (2014 KDHS) was implemented by the Kenya National Bureau of Statistics from May 2014 to October 2014 in partnership with the Ministry of Health, the National AIDS Control Council (NACC), the National Council for Population and Development (NCPD), and the Kenya Medical Research Institute (KEMRI). Funding for the KDHS was provided by the Government of Kenya with support from the United States Agency for International Development (USAID), the United Nations Population Fund (UNFPA), the United Kingdom Department for International Development (DfID), the World Bank, the Danish International Development Agency (DANIDA), the United Nations Children's Fund



(UNICEF), the German Development Bank (KfW), the Clinton Health Access Initiative (CHAI), the World Food Programme (WFP), and the Micronutrient Initiative (MI). ICF International provided technical assistance as well as funding to the project through The DHS Program, a US-AID-funded project providing support and technical assistance in the implementation of population and health surveys in countries worldwide.

Additional information about the 2014 KDHS may be obtained from the Kenya National Bureau of Statistics (KNBS), P.O. Box 30266-00100 GPO Nairobi, Kenya; telephone (Nairobi): 3317586/8, 3317612/22, 3317623, 3317651; fax: 3315977; e-mail: directorgeneral@knbs.or.ke, info@knbs.or.ke; website: www.knbs.or.ke.





Кіамви

	Kiambu	Kenya total
Fertility and Family Planning		
Total fertility rate (number of children per woman)	2.7	3.9
Current use of <i>any</i> method of family planning (% of currently married women age 15-49)	74	58
Current use of any modern method of family planning(% of currently married women age 15-49)	68	53
Maternal and Child Health		
Maternity care		
Pregnant women who received antenatal care from a skilled provider ¹ (%)	98	96
Pregnant women who received 4+ ANC visits (%)	67	58
Births assisted by a skilled provider ¹ (%)	93	62
Births delivered in a health facility (%)	93	61
Child vaccination		
Children 12–23 months fully vaccinated ² (%)	83	68
Nutrition		
Children under 5 years who are stunted (moderate or severe) (%)	16	26
Children under 5 years who are wasted (moderate or severe) (%)	2	4
Children under 5 years who are underweight (%)	5	11
Children under 5 years who are overweight or obese (%)	8	4
Malaria Prevention and Treatment		
Households with at least one insecticide-treated net ³ (ITN) (%)	40	59
Households with at least one ITN for every 2 persons in the household (universal coverage) (%)	25	34
Children under age 5 who slept under an ITN the night before the survey (%)	48	54
Pregnant women who slept under an ITN the night before the survey (%)	(41)	51
Pregnant women who received 3+ doses of SP/Fansidar to prevent malaria during pregnancy, at least one dose was received during an ANC visit (IPTp) (%)	3	10
Children under age 5 with fever in the 2 weeks before the survey	19	24
Among children under age 5 with fever, percentage who took any ACT	1	23
HIV/AIDS-related Knowledge		
Women 15-49 who know that HIV can be prevented by using condoms and limiting sex to one uninfected partner (%)	76	77
Men 15-49 who know that HIV can be prevented by using condoms and limiting sex to one uninfected partner (%)	94	85
Women 15-49 who have been tested for HIV in the past 12 months and received the results of the last test (%)	52	53
Men 15-49 who have been tested for HIV in the past 12 months and received the results of the last test (%)	37	46

Central and Nairobi: Key Indicators from the 2014 KDHS


Kenya total 27 2.7 27 3.9 23 Central Nyandarua Nyeri KirinyagaMurang'a Kiambu Nairobi total

Total Fertility Rate

Average number of live births per woman age 15-49


Antenatal Care: 4+ visits

Among women with a live birth in the 5 years before the survey, percent with 4+ ANC visits for their last live birth




Full Vaccination Rate

Percent of children age 12-23 months who have received all basic vaccinations plus the pneumococcal vaccine




Use of Modern Methods of Family Planning

Percent of currently married women using a modern method of contraception




Delivery in a Health Facility

Percentage of live births delivered in a health facility



ITN Access

Percentage of households with at least one insecticide-treated net (ITN) for every two persons who stayed in the household last night



Nyandarua Nyeri KirinyagaMurang'a Kiambu Nairobi total

The 2014 Kenya Demographic and Health Survey (2014 KDHS) was implemented by the Kenya National Bureau of Statistics from May 2014 to October 2014 in partnership with the Ministry of Health, the National AIDS Control Council (NACC), the National Council for Population and Development (NCPD), and the Kenya Medical Research Institute (KEMRI). Funding for the KDHS was provided by the Government of Kenya with support from the United States Agency for International Development (USAID), the United Nations Population Fund (UNFPA), the United Kingdom Department for International Development (DfID), the World Bank, the Danish International Development Agency (DANIDA), the United Nations Children's Fund



(UNICEF), the German Development Bank (KfW), the Clinton Health Access Initiative (CHAI), the World Food Programme (WFP), and the Micronutrient Initiative (MI). ICF International provided technical assistance as well as funding to the project through The DHS Program, a US-AID-funded project providing support and technical assistance in the implementation of population and health surveys in countries worldwide.

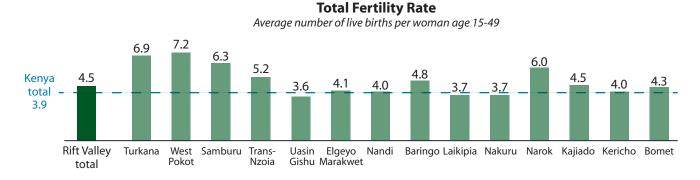
Additional information about the 2014 KDHS may be obtained from the Kenya National Bureau of Statistics (KNBS), P.O. Box 30266-00100 GPO Nairobi, Kenya; telephone (Nairobi): 3317586/8, 3317612/22, 3317623, 3317651; fax: 3315977; e-mail: directorgeneral@knbs.or.ke, info@knbs.or.ke; website: www.knbs.or.ke.



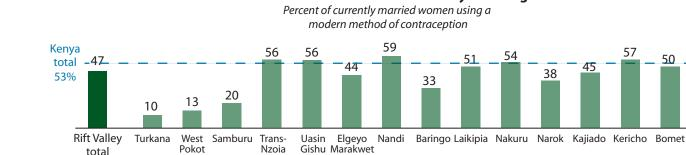


Turkana

	Turkana	Kenya total
Fertility and Family Planning		
Total fertility rate (number of children per woman)	6.9	3.9
Current use of <i>any</i> method of family planning (% of currently married women age 15-49)	10	58
Current use of any modern method of family planning (% of currently married women age 15-49)	10	53
Maternal and Child Health		
Maternity care		
Pregnant women who received antenatal care from a skilled provider ¹ (%)	91	96
Pregnant women who received 4+ ANC visits (%)	49	58
Births assisted by a skilled provider ¹ (%)	23	62
Births delivered in a health facility (%)	23	61
Child vaccination		
Children 12–23 months fully vaccinated ² (%)	57	68
Nutrition		
Children under 5 years who are stunted (moderate or severe) (%)	24	26
Children under 5 years who are wasted (moderate or severe) (%)	23	4
Children under 5 years who are underweight (%)	34	11
Children under 5 years who are overweight or obese (%)	0.2	4
Malaria Prevention and Treatment		
Households with at least one insecticide-treated net ³ (ITN) (%)	46	59
Households with at least one ITN for every 2 persons in the household (universal coverage) (%)	16	34
Children under age 5 who slept under an ITN the night before the survey (%)	21	54
Pregnant women who slept under an ITN the night before the survey (%)	20	51
Pregnant women who received 3+ doses of SP/Fansidar to prevent malaria during pregnancy, at least one dose was received during an ANC visit (IPTp) (%)	13	10
Children under age 5 with fever in the 2 weeks before the survey	11	24
Among children under age 5 with fever, percentage who took any ACT	22	23
HIV/AIDS-related Knowledge		
Women 15-49 who know that HIV can be prevented by using condoms and limiting sex to one uninfected partner (%)	49	77
Men 15-49 who know that HIV can be prevented by using condoms and limiting sex to one uninfected partner (%)	2	85
Women 15-49 who have been tested for HIV in the past 12 months and received the results of the last test (%)	42	53
Men 15-49 who have been tested for HIV in the past 12 months and received the results of the last test (%)	60	46

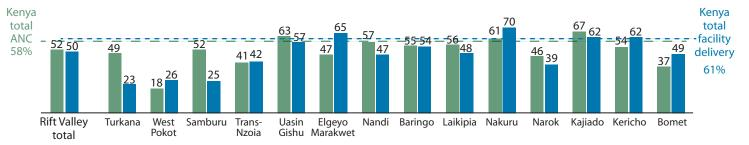


Use of Modern Methods of Family Planning



ANC and Place of Delivery

ANC: 4+ visits - Among women with a live birth in the 5 years before the survey, percent with 4+ ANC visits for their last live birth Delivery in a health facility - Percentage of live births delivered in a health facility



The 2014 Kenya Demographic and Health Survey (2014 KDHS) was implemented by the Kenya National Bureau of Statistics from May 2014 to October 2014 in partnership with the Ministry of Health, the National AIDS Control Council (NACC), the National Council for Population and Development (NCPD), and the Kenya Medical Research Institute (KEMRI). Funding for the KDHS was provided by the Government of Kenya with support from the United States Agency for International Development (USAID), the United Nations Population Fund (UNFPA), the United Kingdom Department for International Development (DfID), the World Bank, the Danish International Development Agency (DANIDA), the United Nations Children's Fund

(UNICEF), the German Development Bank (KfW), the Clinton Health Access Initiative (CHAI), the World Food Programme (WFP), and the Micronutrient Initiative (MI). ICF International provided technical assistance as well as funding to the project through The DHS Program, a US-AID-funded project providing support and technical assistance in the implementation of population and health surveys in countries worldwide.

Additional information about the 2014 KDHS may be obtained from the Kenya National Bureau of Statistics (KNBS), P.O. Box 30266-00100 GPO Nairobi, Kenya; telephone (Nairobi): 3317586/8, 3317612/22, 3317623, 3317651; fax: 3315977; e-mail: directorgeneral@knbs.or.ke, info@knbs.or.ke; website: www.knbs.or.ke.



Information on The DHS Program may be obtained from ICF International, 530 Gaither Road, Suite 500, Rockville MD, 20850, USA; telephone: 301-407-6500; fax: 301.407.6501; e-mail: info@DHSprogram.com; website: www.DHSprogram.com.



total





Micronutrient Initiative



wfp.org



unicef

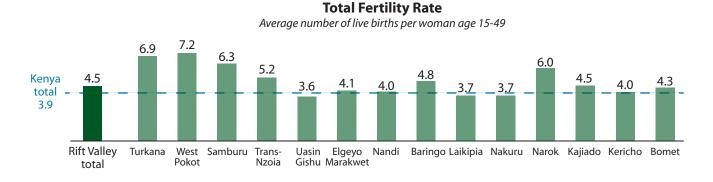






WEST POKOT

	West Pokot	Kenya total
Fertility and Family Planning		
Total fertility rate (number of children per woman)	7.2	3.9
Current use of <i>any</i> method of family planning (% of currently married women age 15-49)	14	58
Current use of any modern method of family planning (% of currently married women age 15-49)	13	53
Maternal and Child Health		
Maternity care		
Pregnant women who received antenatal care from a skilled provider ¹ (%)	85	96
Pregnant women who received 4+ ANC visits (%)	18	58
Births assisted by a skilled provider ¹ (%)	27	62
Births delivered in a health facility (%)	26	61
Child vaccination		
Children 12–23 months fully vaccinated ² (%)	31	68
Nutrition		
Children under 5 years who are stunted (moderate or severe) (%)	46	26
Children under 5 years who are wasted (moderate or severe) (%)	14	4
Children under 5 years who are underweight (%)	39	11
Children under 5 years who are overweight or obese (%)	1	4
Malaria Prevention and Treatment		
Households with at least one insecticide-treated net ³ (ITN) (%)	60	59
Households with at least one ITN for every 2 persons in the household (universal coverage) (%)	21	34
Children under age 5 who slept under an ITN the night before the survey (%)	43	54
Pregnant women who slept under an ITN the night before the survey (%)	32	51
Pregnant women who received 3+ doses of SP/Fansidar to prevent malaria during pregnancy, at least one dose was received during an ANC visit (IPTp) (%)	3	10
Children under age 5 with fever in the 2 weeks before the survey	9	24
Among children under age 5 with fever, percentage who took any ACT	16	23
HIV/AIDS-related Knowledge		
Women 15-49 who know that HIV can be prevented by using condoms and limiting sex to one uninfected partner (%)	48	77
Men 15-49 who know that HIV can be prevented by using condoms and limiting sex to one uninfected partner (%)	77	85
Women 15-49 who have been tested for HIV in the past 12 months and received the results of the last test (%)	34	53
Men 15-49 who have been tested for HIV in the past 12 months and received the results of the last test (%)	20	46



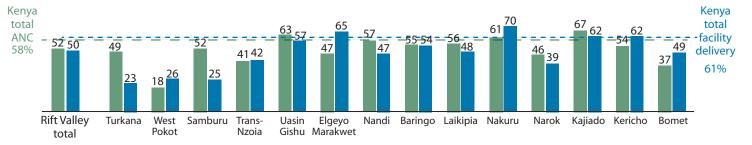
Use of Modern Methods of Family Planning

Percent of currently married women using a



ANC and Place of Delivery

ANC: 4+ visits - Among women with a live birth in the 5 years before the survey, percent with 4+ ANC visits for their last live birth Delivery in a health facility - Percentage of live births delivered in a health facility



The 2014 Kenya Demographic and Health Survey (2014 KDHS) was implemented by the Kenya National Bureau of Statistics from May 2014 to October 2014 in partnership with the Ministry of Health, the National AIDS Control Council (NACC), the National Council for Population and Development (NCPD), and the Kenya Medical Research Institute (KEMRI). Funding for the KDHS was provided by the Government of Kenya with support from the United States Agency for International Development (USAID), the United Nations Population Fund (UNFPA), the United Kingdom Department for International Development (DfID), the World Bank, the Danish International Development Agency (DANIDA), the United Nations Children's Fund

(UNICEF), the German Development Bank (KfW), the Clinton Health Access Initiative (CHAI), the World Food Programme (WFP), and the Micronutrient Initiative (MI). ICF International provided technical assistance as well as funding to the project through The DHS Program, a US-AID-funded project providing support and technical assistance in the implementation of population and health surveys in countries worldwide.

Additional information about the 2014 KDHS may be obtained from the Kenya National Bureau of Statistics (KNBS), P.O. Box 30266-00100 GPO Nairobi, Kenya; telephone (Nairobi): 3317586/8, 3317612/22, 3317623, 3317651; fax: 3315977; e-mail: directorgeneral@knbs.or.ke, info@knbs.or.ke; website: www.knbs.or.ke.


























SAMBURU

	Samburu	Kenya total
Fertility and Family Planning		
Total fertility rate (number of children per woman)	6.3	3.9
Current use of <i>any</i> method of family planning (% of currently married women age 15-49)	23	58
Current use of any modern method of family planning (% of currently married women age 15-49)	20	53
Maternal and Child Health		
Maternity care		
Pregnant women who received antenatal care from a skilled provider ¹ (%)	74	96
Pregnant women who received 4+ ANC visits (%)	52	58
Births assisted by a skilled provider ¹ (%)	29	62
Births delivered in a health facility (%)	25	61
Child vaccination		
Children 12–23 months fully vaccinated ² (%)	63	68
Nutrition		
Children under 5 years who are stunted (moderate or severe) (%)	30	26
Children under 5 years who are wasted (moderate or severe) (%)	14	4
Children under 5 years who are underweight (%)	29	11
Children under 5 years who are overweight or obese (%)	0.6	4
Malaria Prevention and Treatment		
Households with at least one insecticide-treated net ³ (ITN) (%)	19	59
Households with at least one ITN for every 2 persons in the household (universal coverage) (%)	9	34
Children under age 5 who slept under an ITN the night before the survey (%)	17	54
Pregnant women who slept under an ITN the night before the survey (%)	7	51
Pregnant women who received 3+ doses of SP/Fansidar to prevent malaria during pregnancy, at least one dose was received during an ANC visit (IPTp) (%)	3	10
Children under age 5 with fever in the 2 weeks before the survey	19	24
Among children under age 5 with fever, percentage who took any ACT	5	23
HIV/AIDS-related Knowledge		
Women 15-49 who know that HIV can be prevented by using condoms and limiting sex to one uninfected partner (%)	78	77
Men 15-49 who know that HIV can be prevented by using condoms and limiting sex to one uninfected partner (%)	79	85
Women 15-49 who have been tested for HIV in the past 12 months and received the results of the last test (%)	45	53
Men 15-49 who have been tested for HIV in the past 12 months and received the results of the last test (%)	51	46




Use of Modern Methods of Family Planning

Percent of currently married women using a



ANC and Place of Delivery

ANC: 4+ visits - Among women with a live birth in the 5 years before the survey, percent with 4+ ANC visits for their last live birth Delivery in a health facility - Percentage of live births delivered in a health facility



The 2014 Kenya Demographic and Health Survey (2014 KDHS) was implemented by the Kenya National Bureau of Statistics from May 2014 to October 2014 in partnership with the Ministry of Health, the National AIDS Control Council (NACC), the National Council for Population and Development (NCPD), and the Kenya Medical Research Institute (KEMRI). Funding for the KDHS was provided by the Government of Kenya with support from the United States Agency for International Development (USAID), the United Nations Population Fund (UNFPA), the United Kingdom Department for International Development (DfID), the World Bank, the Danish International Development Agency (DANIDA), the United Nations Children's Fund

(UNICEF), the German Development Bank (KfW), the Clinton Health Access Initiative (CHAI), the World Food Programme (WFP), and the Micronutrient Initiative (MI). ICF International provided technical assistance as well as funding to the project through The DHS Program, a US-AID-funded project providing support and technical assistance in the implementation of population and health surveys in countries worldwide.

Additional information about the 2014 KDHS may be obtained from the Kenya National Bureau of Statistics (KNBS), P.O. Box 30266-00100 GPO Nairobi, Kenya; telephone (Nairobi): 3317586/8, 3317612/22, 3317623, 3317651; fax: 3315977; e-mail: directorgeneral@knbs.or.ke, info@knbs.or.ke; website: www.knbs.or.ke.




























	Trans-Nzoia	Kenya total
Fertility and Family Planning		
Total fertility rate (number of children per woman)	5.2	3.9
Current use of <i>any</i> method of family planning (% of currently married women age 15-49)	64	58
Current use of any modern method of family planning(% of currently married women age 15-49)	56	53
Maternal and Child Health		
Maternity care		
Pregnant women who received antenatal care from a skilled provider ¹ (%)	92	96
Pregnant women who received 4+ ANC visits (%)	41	58
Births assisted by a skilled provider ¹ (%)	42	62
Births delivered in a health facility (%)	42	61
Child vaccination		
Children 12–23 months fully vaccinated ² (%)	58	68
Nutrition		
Children under 5 years who are stunted (moderate or severe) (%)	29	26
Children under 5 years who are wasted (moderate or severe) (%)	4	4
Children under 5 years who are underweight (%)	15	11
Children under 5 years who are overweight or obese (%)	2	4
Malaria Prevention and Treatment		
Households with at least one insecticide-treated net ³ (ITN) (%)	71	59
Households with at least one ITN for every 2 persons in the household (universal coverage) (%)	38	34
Children under age 5 who slept under an ITN the night before the survey (%)	59	54
Pregnant women who slept under an ITN the night before the survey (%)	(56)	51
Pregnant women who received 3+ doses of SP/Fansidar to prevent malaria during pregnancy, at least one dose was received during an ANC visit (IPTp) (%)	3	10
Children under age 5 with fever in the 2 weeks before the survey	22	24
Among children under age 5 with fever, percentage who took any ACT	11	23
HIV/AIDS-related Knowledge		
Women 15-49 who know that HIV can be prevented by using condoms and limiting sex to one uninfected partner (%)	85	77
Men 15-49 who know that HIV can be prevented by using condoms and limiting sex to one uninfected partner (%)	80	85
Women 15-49 who have been tested for HIV in the past 12 months and received the results of the last test (%)	43	53
Men 15-49 who have been tested for HIV in the past 12 months and received the results of the last test (%)	41	46




Use of Modern Methods of Family Planning

Percent of currently married women using a



ANC and Place of Delivery

ANC: 4+ visits - Among women with a live birth in the 5 years before the survey, percent with 4+ ANC visits for their last live birth Delivery in a health facility - Percentage of live births delivered in a health facility



The 2014 Kenya Demographic and Health Survey (2014 KDHS) was implemented by the Kenya National Bureau of Statistics from May 2014 to October 2014 in partnership with the Ministry of Health, the National AIDS Control Council (NACC), the National Council for Population and Development (NCPD), and the Kenya Medical Research Institute (KEMRI). Funding for the KDHS was provided by the Government of Kenya with support from the United States Agency for International Development (USAID), the United Nations Population Fund (UNFPA), the United Kingdom Department for International Development (DfID), the World Bank, the Danish International Development Agency (DANIDA), the United Nations Children's Fund

(UNICEF), the German Development Bank (KfW), the Clinton Health Access Initiative (CHAI), the World Food Programme (WFP), and the Micronutrient Initiative (MI). ICF International provided technical assistance as well as funding to the project through The DHS Program, a US-AID-funded project providing support and technical assistance in the implementation of population and health surveys in countries worldwide.

Additional information about the 2014 KDHS may be obtained from the Kenya National Bureau of Statistics (KNBS), P.O. Box 30266-00100 GPO Nairobi, Kenya; telephone (Nairobi): 3317586/8, 3317612/22, 3317623, 3317651; fax: 3315977; e-mail: directorgeneral@knbs.or.ke, info@knbs.or.ke; website: www.knbs.or.ke.


























UASIN GISHU

	Uasin Gishu	Kenya total
Fertility and Family Planning		
Total fertility rate (number of children per woman)	3.6	3.9
Current use of <i>any</i> method of family planning (% of currently married women age 15-49)	63	58
Current use of any modern method of family planning (% of currently married women age 15-49)	56	53
Maternal and Child Health		
Maternity care		
Pregnant women who received antenatal care from a skilled provider ¹ (%)	96	96
Pregnant women who received 4+ ANC visits (%)	63	58
Births assisted by a skilled provider ¹ (%)	59	62
Births delivered in a health facility (%)	57	61
Child vaccination		
Children 12–23 months fully vaccinated ² (%)	58	68
Nutrition		
Children under 5 years who are stunted (moderate or severe) (%)	31	26
Children under 5 years who are wasted (moderate or severe) (%)	3	4
Children under 5 years who are underweight (%)	12	11
Children under 5 years who are overweight or obese (%)	5	4
Malaria Prevention and Treatment		
Households with at least one insecticide-treated net ³ (ITN) (%)	72	59
Households with at least one ITN for every 2 persons in the household (universal coverage) (%)	50	34
Children under age 5 who slept under an ITN the night before the survey (%)	69	54
Pregnant women who slept under an ITN the night before the survey (%)	52	51
Pregnant women who received 3+ doses of SP/Fansidar to prevent malaria during pregnancy, at least one dose was received during an ANC visit (IPTp) (%)	6	10
Children under age 5 with fever in the 2 weeks before the survey	19	24
Among children under age 5 with fever, percentage who took any ACT	5	23
HIV/AIDS-related Knowledge		
Women 15-49 who know that HIV can be prevented by using condoms and limiting sex to one uninfected partner (%)	83	77
Men 15-49 who know that HIV can be prevented by using condoms and limiting sex to one uninfected partner (%)	83	85
Women 15-49 who have been tested for HIV in the past 12 months and received the results of the last test (%)	64	53
Men 15-49 who have been tested for HIV in the past 12 months and received the results of the last test (%)	54	46




Use of Modern Methods of Family Planning

Percent of currently married women using a



ANC and Place of Delivery

ANC: 4+ visits - Among women with a live birth in the 5 years before the survey, percent with 4+ ANC visits for their last live birth Delivery in a health facility - Percentage of live births delivered in a health facility



The 2014 Kenya Demographic and Health Survey (2014 KDHS) was implemented by the Kenya National Bureau of Statistics from May 2014 to October 2014 in partnership with the Ministry of Health, the National AIDS Control Council (NACC), the National Council for Population and Development (NCPD), and the Kenya Medical Research Institute (KEMRI). Funding for the KDHS was provided by the Government of Kenya with support from the United States Agency for International Development (USAID), the United Nations Population Fund (UNFPA), the United Kingdom Department for International Development (DfID), the World Bank, the Danish International Development Agency (DANIDA), the United Nations Children's Fund

(UNICEF), the German Development Bank (KfW), the Clinton Health Access Initiative (CHAI), the World Food Programme (WFP), and the Micronutrient Initiative (MI). ICF International provided technical assistance as well as funding to the project through The DHS Program, a US-AID-funded project providing support and technical assistance in the implementation of population and health surveys in countries worldwide.

Additional information about the 2014 KDHS may be obtained from the Kenya National Bureau of Statistics (KNBS), P.O. Box 30266-00100 GPO Nairobi, Kenya; telephone (Nairobi): 3317586/8, 3317612/22, 3317623, 3317651; fax: 3315977; e-mail: directorgeneral@knbs.or.ke, info@knbs.or.ke; website: www.knbs.or.ke.




























ELGEYO MARAKWET

	Elgeyo Marakwet	Kenya total
Fertility and Family Planning		
Total fertility rate (number of children per woman)	4.1	3.9
Current use of <i>any</i> method of family planning (% of currently married women age 15-49)	55	58
Current use of any modern method of family planning(% of currently married women age 15-49)	44	53
Maternal and Child Health		
Maternity care		
Pregnant women who received antenatal care from a skilled provider ¹ (%)	98	96
Pregnant women who received 4+ ANC visits (%)	47	58
Births assisted by a skilled provider ¹ (%)	65	62
Births delivered in a health facility (%)	65	61
Child vaccination		
Children 12–23 months fully vaccinated ² (%)	84	68
Nutrition		
Children under 5 years who are stunted (moderate or severe) (%)	30	26
Children under 5 years who are wasted (moderate or severe) (%)	4	4
Children under 5 years who are underweight (%)	13	11
Children under 5 years who are overweight or obese (%)	5	4
Malaria Prevention and Treatment		
Households with at least one insecticide-treated net ³ (ITN) (%)	22	59
Households with at least one ITN for every 2 persons in the household (universal coverage) (%)	10	34
Children under age 5 who slept under an ITN the night before the survey (%)	17	54
Pregnant women who slept under an ITN the night before the survey (%)	(26)	51
Pregnant women who received 3+ doses of SP/Fansidar to prevent malaria during pregnancy, at least one dose was received during an ANC visit (IPTp) (%)	2	10
Children under age 5 with fever in the 2 weeks before the survey	30	24
Among children under age 5 with fever, percentage who took any ACT	2	23
HIV/AIDS-related Knowledge		
Women 15-49 who know that HIV can be prevented by using condoms and limiting sex to one uninfected partner (%)	85	77
Men 15-49 who know that HIV can be prevented by using condoms and limiting sex to one uninfected partner (%)	97	85
Women 15-49 who have been tested for HIV in the past 12 months and received the results of the last test (%)	51	53
Men 15-49 who have been tested for HIV in the past 12 months and received the results of the last test (%)	34	46




Use of Modern Methods of Family Planning

Percent of currently married women using a



ANC and Place of Delivery

ANC: 4+ visits - Among women with a live birth in the 5 years before the survey, percent with 4+ ANC visits for their last live birth Delivery in a health facility - Percentage of live births delivered in a health facility



The 2014 Kenya Demographic and Health Survey (2014 KDHS) was implemented by the Kenya National Bureau of Statistics from May 2014 to October 2014 in partnership with the Ministry of Health, the National AIDS Control Council (NACC), the National Council for Population and Development (NCPD), and the Kenya Medical Research Institute (KEMRI). Funding for the KDHS was provided by the Government of Kenya with support from the United States Agency for International Development (USAID), the United Nations Population Fund (UNFPA), the United Kingdom Department for International Development (DfID), the World Bank, the Danish International Development Agency (DANIDA), the United Nations Children's Fund

(UNICEF), the German Development Bank (KfW), the Clinton Health Access Initiative (CHAI), the World Food Programme (WFP), and the Micronutrient Initiative (MI). ICF International provided technical assistance as well as funding to the project through The DHS Program, a US-AID-funded project providing support and technical assistance in the implementation of population and health surveys in countries worldwide.

Additional information about the 2014 KDHS may be obtained from the Kenya National Bureau of Statistics (KNBS), P.O. Box 30266-00100 GPO Nairobi, Kenya; telephone (Nairobi): 3317586/8, 3317612/22, 3317623, 3317651; fax: 3315977; e-mail: directorgeneral@knbs.or.ke, info@knbs.or.ke; website: www.knbs.or.ke.


























and the second second	Ν	A	NC	D

	Nandi	Kenya total	
Fertility and Family Planning			
Total fertility rate (number of children per woman)	4.0	3.9	
Current use of <i>any</i> method of family planning (% of currently married women age 15-49)	65	58	
Current use of any modern method of family planning(% of currently married women age 15-49)	59	53	
Maternal and Child Health			
Maternity care			
Pregnant women who received antenatal care from a skilled provider ¹ (%)	96	96	
Pregnant women who received 4+ ANC visits (%)	57	58	
Births assisted by a skilled provider ¹ (%)	47	62	
Births delivered in a health facility (%)	47	61	
Child vaccination			
Children 12–23 months fully vaccinated ² (%)	94	68	
Nutrition			
Children under 5 years who are stunted (moderate or severe) (%)	30	26	
Children under 5 years who are wasted (moderate or severe) (%)	4	4	
Children under 5 years who are underweight (%)	11	11	
Children under 5 years who are overweight or obese (%)	4	4	
Malaria Prevention and Treatment			
Households with at least one insecticide-treated net ³ (ITN) (%)	79	59	
Households with at least one ITN for every 2 persons in the household (universal coverage) (%)	42	34	
Children under age 5 who slept under an ITN the night before the survey (%)	55	54	
Pregnant women who slept under an ITN the night before the survey (%)	(62)	51	
Pregnant women who received 3+ doses of SP/Fansidar to prevent malaria during pregnancy, at least one dose was received during an ANC visit (IPTp) (%)	2	10	
Children under age 5 with fever in the 2 weeks before the survey	20	24	
Among children under age 5 with fever, percentage who took any ACT	9	23	
HIV/AIDS-related Knowledge			
Women 15-49 who know that HIV can be prevented by using condoms and limiting sex to one uninfected partner (%)	91	77	
Men 15-49 who know that HIV can be prevented by using condoms and limiting sex to one uninfected partner (%)	98	85	
Women 15-49 who have been tested for HIV in the past 12 months and received the results of the last test (%)	53	53	
Men 15-49 who have been tested for HIV in the past 12 months and received the results of the last test (%)	54	46	




Use of Modern Methods of Family Planning

Percent of currently married women using a



ANC and Place of Delivery

ANC: 4+ visits - Among women with a live birth in the 5 years before the survey, percent with 4+ ANC visits for their last live birth Delivery in a health facility - Percentage of live births delivered in a health facility



The 2014 Kenya Demographic and Health Survey (2014 KDHS) was implemented by the Kenya National Bureau of Statistics from May 2014 to October 2014 in partnership with the Ministry of Health, the National AIDS Control Council (NACC), the National Council for Population and Development (NCPD), and the Kenya Medical Research Institute (KEMRI). Funding for the KDHS was provided by the Government of Kenya with support from the United States Agency for International Development (USAID), the United Nations Population Fund (UNFPA), the United Kingdom Department for International Development (DfID), the World Bank, the Danish International Development Agency (DANIDA), the United Nations Children's Fund

(UNICEF), the German Development Bank (KfW), the Clinton Health Access Initiative (CHAI), the World Food Programme (WFP), and the Micronutrient Initiative (MI). ICF International provided technical assistance as well as funding to the project through The DHS Program, a US-AID-funded project providing support and technical assistance in the implementation of population and health surveys in countries worldwide.

Additional information about the 2014 KDHS may be obtained from the Kenya National Bureau of Statistics (KNBS), P.O. Box 30266-00100 GPO Nairobi, Kenya; telephone (Nairobi): 3317586/8, 3317612/22, 3317623, 3317651; fax: 3315977; e-mail: directorgeneral@knbs.or.ke, info@knbs.or.ke; website: www.knbs.or.ke.


























BARINGO

	Baringo	Kenya total
Fertility and Family Planning		
Total fertility rate (number of children per woman)	4.8	3.9
Current use of <i>any</i> method of family planning (% of currently married women age 15-49)	41	58
Current use of any modern method of family planning (% of currently married women age 15-49)	33	53
Maternal and Child Health		
Maternity care		
Pregnant women who received antenatal care from a skilled provider ¹ (%)	93	96
Pregnant women who received 4+ ANC visits (%)	55	58
Births assisted by a skilled provider ¹ (%)	54	62
Births delivered in a health facility (%)	54	61
Child vaccination		
Children 12–23 months fully vaccinated ² (%)	63	68
Nutrition		
Children under 5 years who are stunted (moderate or severe) (%)	30	26
Children under 5 years who are wasted (moderate or severe) (%)	7	4
Children under 5 years who are underweight (%)	20	11
Children under 5 years who are overweight or obese (%)	2	4
Malaria Prevention and Treatment		
Households with at least one insecticide-treated net ³ (ITN) (%)	60	59
Households with at least one ITN for every 2 persons in the household (universal coverage) (%)	33	34
Children under age 5 who slept under an ITN the night before the survey (%)	49	54
Pregnant women who slept under an ITN the night before the survey (%)	44	51
Pregnant women who received 3+ doses of SP/Fansidar to prevent malaria during pregnancy, at least one dose was received during an ANC visit (IPTp) (%)	7	10
Children under age 5 with fever in the 2 weeks before the survey	23	24
Among children under age 5 with fever, percentage who took any ACT	23	23
HIV/AIDS-related Knowledge		
Women 15-49 who know that HIV can be prevented by using condoms and limiting sex to one uninfected partner (%)	73	77
Men 15-49 who know that HIV can be prevented by using condoms and limiting sex to one uninfected partner (%)	90	85
Women 15-49 who have been tested for HIV in the past 12 months and received the results of the last test (%)	52	53
Men 15-49 who have been tested for HIV in the past 12 months and received the results of the last test (%)	44	46




Use of Modern Methods of Family Planning

Percent of currently married women using a



ANC and Place of Delivery

ANC: 4+ visits - Among women with a live birth in the 5 years before the survey, percent with 4+ ANC visits for their last live birth Delivery in a health facility - Percentage of live births delivered in a health facility



The 2014 Kenya Demographic and Health Survey (2014 KDHS) was implemented by the Kenya National Bureau of Statistics from May 2014 to October 2014 in partnership with the Ministry of Health, the National AIDS Control Council (NACC), the National Council for Population and Development (NCPD), and the Kenya Medical Research Institute (KEMRI). Funding for the KDHS was provided by the Government of Kenya with support from the United States Agency for International Development (USAID), the United Nations Population Fund (UNFPA), the United Kingdom Department for International Development (DfID), the World Bank, the Danish International Development Agency (DANIDA), the United Nations Children's Fund

(UNICEF), the German Development Bank (KfW), the Clinton Health Access Initiative (CHAI), the World Food Programme (WFP), and the Micronutrient Initiative (MI). ICF International provided technical assistance as well as funding to the project through The DHS Program, a US-AID-funded project providing support and technical assistance in the implementation of population and health surveys in countries worldwide.

Additional information about the 2014 KDHS may be obtained from the Kenya National Bureau of Statistics (KNBS), P.O. Box 30266-00100 GPO Nairobi, Kenya; telephone (Nairobi): 3317586/8, 3317612/22, 3317623, 3317651; fax: 3315977; e-mail: directorgeneral@knbs.or.ke, info@knbs.or.ke; website: www.knbs.or.ke.




























	Laikipia	Kenya total
Fertility and Family Planning		
Total fertility rate (number of children per woman)	3.7	3.9
Current use of <i>any</i> method of family planning (% of currently married women age 15-49)	59	58
Current use of any modern method of family planning(% of currently married women age 15-49)	51	53
Maternal and Child Health		
Maternity care		
Pregnant women who received antenatal care from a skilled provider ¹ (%)	94	96
Pregnant women who received 4+ ANC visits (%)	56	58
Births assisted by a skilled provider ¹ (%)	50	62
Births delivered in a health facility (%)	48	61
Child vaccination		
Children 12–23 months fully vaccinated ² (%)	79	68
Nutrition		
Children under 5 years who are stunted (moderate or severe) (%)	27	26
Children under 5 years who are wasted (moderate or severe) (%)	4	4
Children under 5 years who are underweight (%)	14	11
Children under 5 years who are overweight or obese (%)	4	4
Malaria Prevention and Treatment		
Households with at least one insecticide-treated net ³ (ITN) (%)	18	59
Households with at least one ITN for every 2 persons in the household (universal coverage) (%)	11	34
Children under age 5 who slept under an ITN the night before the survey (%)	14	54
Pregnant women who slept under an ITN the night before the survey (%)	(7)	51
Pregnant women who received 3+ doses of SP/Fansidar to prevent malaria during pregnancy, at least one dose was received during an ANC visit (IPTp) (%)	2	10
Children under age 5 with fever in the 2 weeks before the survey	22	24
Among children under age 5 with fever, percentage who took any ACT	6	23
HIV/AIDS-related Knowledge		
Women 15-49 who know that HIV can be prevented by using condoms and limiting sex to one uninfected partner (%)	85	77
Men 15-49 who know that HIV can be prevented by using condoms and limiting sex to one uninfected partner (%)	72	85
Women 15-49 who have been tested for HIV in the past 12 months and received the results of the last test (%)	50	53
Men 15-49 who have been tested for HIV in the past 12 months and received the results of the last test (%)	43	46




Use of Modern Methods of Family Planning

Percent of currently married women using a



ANC and Place of Delivery

ANC: 4+ visits - Among women with a live birth in the 5 years before the survey, percent with 4+ ANC visits for their last live birth Delivery in a health facility - Percentage of live births delivered in a health facility



The 2014 Kenya Demographic and Health Survey (2014 KDHS) was implemented by the Kenya National Bureau of Statistics from May 2014 to October 2014 in partnership with the Ministry of Health, the National AIDS Control Council (NACC), the National Council for Population and Development (NCPD), and the Kenya Medical Research Institute (KEMRI). Funding for the KDHS was provided by the Government of Kenya with support from the United States Agency for International Development (USAID), the United Nations Population Fund (UNFPA), the United Kingdom Department for International Development (DfID), the World Bank, the Danish International Development Agency (DANIDA), the United Nations Children's Fund

(UNICEF), the German Development Bank (KfW), the Clinton Health Access Initiative (CHAI), the World Food Programme (WFP), and the Micronutrient Initiative (MI). ICF International provided technical assistance as well as funding to the project through The DHS Program, a US-AID-funded project providing support and technical assistance in the implementation of population and health surveys in countries worldwide.

Additional information about the 2014 KDHS may be obtained from the Kenya National Bureau of Statistics (KNBS), P.O. Box 30266-00100 GPO Nairobi, Kenya; telephone (Nairobi): 3317586/8, 3317612/22, 3317623, 3317651; fax: 3315977; e-mail: directorgeneral@knbs.or.ke, info@knbs.or.ke; website: www.knbs.or.ke.


























Nakuru

	Nakuru	Kenya total
Fertility and Family Planning		
Total fertility rate (number of children per woman)	3.7	3.9
Current use of <i>any</i> method of family planning (% of currently married women age 15-49)	57	58
Current use of any modern method of family planning (% of currently married women age 15-49)	54	53
Maternal and Child Health		
Maternity care		
Pregnant women who received antenatal care from a skilled provider ¹ (%)	96	96
Pregnant women who received 4+ ANC visits (%)	61	58
Births assisted by a skilled provider ¹ (%)	70	62
Births delivered in a health facility (%)	70	61
Child vaccination		
Children 12–23 months fully vaccinated ² (%)	72	68
Nutrition		
Children under 5 years who are stunted (moderate or severe) (%)	28	26
Children under 5 years who are wasted (moderate or severe) (%)	5	4
Children under 5 years who are underweight (%)	10	11
Children under 5 years who are overweight or obese (%)	6	4
Malaria Prevention and Treatment		
Households with at least one insecticide-treated net ³ (ITN) (%)	38	59
Households with at least one ITN for every 2 persons in the household (universal coverage) (%)	23	34
Children under age 5 who slept under an ITN the night before the survey (%)	31	54
Pregnant women who slept under an ITN the night before the survey (%)	(35)	51
Pregnant women who received 3+ doses of SP/Fansidar to prevent malaria during pregnancy, at least one dose was received during an ANC visit (IPTp) (%)	4	10
Children under age 5 with fever in the 2 weeks before the survey	16	24
Among children under age 5 with fever, percentage who took any ACT	11	23
HIV/AIDS-related Knowledge		
Women 15-49 who know that HIV can be prevented by using condoms and limiting sex to one uninfected partner (%)	81	77
Men 15-49 who know that HIV can be prevented by using condoms and limiting sex to one uninfected partner (%)	91	85
Women 15-49 who have been tested for HIV in the past 12 months and received the results of the last test (%)	50	53
Men 15-49 who have been tested for HIV in the past 12 months and received the results of the last test (%)	49	46




Use of Modern Methods of Family Planning

Percent of currently married women using a



ANC and Place of Delivery

ANC: 4+ visits - Among women with a live birth in the 5 years before the survey, percent with 4+ ANC visits for their last live birth Delivery in a health facility - Percentage of live births delivered in a health facility



The 2014 Kenya Demographic and Health Survey (2014 KDHS) was implemented by the Kenya National Bureau of Statistics from May 2014 to October 2014 in partnership with the Ministry of Health, the National AIDS Control Council (NACC), the National Council for Population and Development (NCPD), and the Kenya Medical Research Institute (KEMRI). Funding for the KDHS was provided by the Government of Kenya with support from the United States Agency for International Development (USAID), the United Nations Population Fund (UNFPA), the United Kingdom Department for International Development (DfID), the World Bank, the Danish International Development Agency (DANIDA), the United Nations Children's Fund

(UNICEF), the German Development Bank (KfW), the Clinton Health Access Initiative (CHAI), the World Food Programme (WFP), and the Micronutrient Initiative (MI). ICF International provided technical assistance as well as funding to the project through The DHS Program, a US-AID-funded project providing support and technical assistance in the implementation of population and health surveys in countries worldwide.

Additional information about the 2014 KDHS may be obtained from the Kenya National Bureau of Statistics (KNBS), P.O. Box 30266-00100 GPO Nairobi, Kenya; telephone (Nairobi): 3317586/8, 3317612/22, 3317623, 3317651; fax: 3315977; e-mail: directorgeneral@knbs.or.ke, info@knbs.or.ke; website: www.knbs.or.ke.


























NAROK

	Narok	Kenya total
Fertility and Family Planning		
Total fertility rate (number of children per woman)	6.0	3.9
Current use of <i>any</i> method of family planning (% of currently married women age 15-49)	48	58
Current use of any modern method of family planning(% of currently married women age 15-49)	38	53
Maternal and Child Health		
Maternity care		
Pregnant women who received antenatal care from a skilled provider ¹ (%)	92	96
Pregnant women who received 4+ ANC visits (%)	46	58
Births assisted by a skilled provider ¹ (%)	40	62
Births delivered in a health facility (%)	39	61
Child vaccination		
Children 12–23 months fully vaccinated ² (%)	54	68
Nutrition		
Children under 5 years who are stunted (moderate or severe) (%)	33	26
Children under 5 years who are wasted (moderate or severe) (%)	2	4
Children under 5 years who are underweight (%)	12	11
Children under 5 years who are overweight or obese (%)	3	4
Malaria Prevention and Treatment		
Households with at least one insecticide-treated net ³ (ITN) (%)	52	59
Households with at least one ITN for every 2 persons in the household (universal coverage) (%)	25	34
Children under age 5 who slept under an ITN the night before the survey (%)	31	54
Pregnant women who slept under an ITN the night before the survey (%)	32	51
Pregnant women who received 3+ doses of SP/Fansidar to prevent malaria during pregnancy, at least one dose was received during an ANC visit (IPTp) (%)	0.6	10
Children under age 5 with fever in the 2 weeks before the survey	31	24
Among children under age 5 with fever, percentage who took any ACT	10	23
HIV/AIDS-related Knowledge		
Women 15-49 who know that HIV can be prevented by using condoms and limiting sex to one uninfected partner (%)	62	77
Men 15-49 who know that HIV can be prevented by using condoms and limiting sex to one uninfected partner (%)	78	85
Women 15-49 who have been tested for HIV in the past 12 months and received the results of the last test (%)	56	53
Men 15-49 who have been tested for HIV in the past 12 months and received the results of the last test (%)	43	46




Use of Modern Methods of Family Planning

Percent of currently married women using a



ANC and Place of Delivery

ANC: 4+ visits - Among women with a live birth in the 5 years before the survey, percent with 4+ ANC visits for their last live birth Delivery in a health facility - Percentage of live births delivered in a health facility



The 2014 Kenya Demographic and Health Survey (2014 KDHS) was implemented by the Kenya National Bureau of Statistics from May 2014 to October 2014 in partnership with the Ministry of Health, the National AIDS Control Council (NACC), the National Council for Population and Development (NCPD), and the Kenya Medical Research Institute (KEMRI). Funding for the KDHS was provided by the Government of Kenya with support from the United States Agency for International Development (USAID), the United Nations Population Fund (UNFPA), the United Kingdom Department for International Development (DfID), the World Bank, the Danish International Development Agency (DANIDA), the United Nations Children's Fund

(UNICEF), the German Development Bank (KfW), the Clinton Health Access Initiative (CHAI), the World Food Programme (WFP), and the Micronutrient Initiative (MI). ICF International provided technical assistance as well as funding to the project through The DHS Program, a US-AID-funded project providing support and technical assistance in the implementation of population and health surveys in countries worldwide.

Additional information about the 2014 KDHS may be obtained from the Kenya National Bureau of Statistics (KNBS), P.O. Box 30266-00100 GPO Nairobi, Kenya; telephone (Nairobi): 3317586/8, 3317612/22, 3317623, 3317651; fax: 3315977; e-mail: directorgeneral@knbs.or.ke, info@knbs.or.ke; website: www.knbs.or.ke.


























KAJIADO

	Kajiado	Kenya total
Fertility and Family Planning		
Total fertility rate (number of children per woman)	4.5	3.9
Current use of <i>any</i> method of family planning (% of currently married women age 15-49)	55	58
Current use of any modern method of family planning (% of currently married women age 15-49)	45	53
Maternal and Child Health		
Maternity care		
Pregnant women who received antenatal care from a skilled provider ¹ (%)	97	96
Pregnant women who received 4+ ANC visits (%)	67	58
Births assisted by a skilled provider ¹ (%)	63	62
Births delivered in a health facility (%)	62	61
Child vaccination		
Children 12–23 months fully vaccinated ² (%)	49	68
Nutrition		
Children under 5 years who are stunted (moderate or severe) (%)	18	26
Children under 5 years who are wasted (moderate or severe) (%)	3	4
Children under 5 years who are underweight (%)	8	11
Children under 5 years who are overweight or obese (%)	4	4
Malaria Prevention and Treatment		
Households with at least one insecticide-treated net ³ (ITN) (%)	50	59
Households with at least one ITN for every 2 persons in the household (universal coverage) (%)	33	34
Children under age 5 who slept under an ITN the night before the survey (%)	43	54
Pregnant women who slept under an ITN the night before the survey (%)	45	51
Pregnant women who received 3+ doses of SP/Fansidar to prevent malaria during pregnancy, at least one dose was received during an ANC visit (IPTp) (%)	9	10
Children under age 5 with fever in the 2 weeks before the survey	26	24
Among children under age 5 with fever, percentage who took any ACT	0	23
HIV/AIDS-related Knowledge		
Women 15-49 who know that HIV can be prevented by using condoms and limiting sex to one uninfected partner (%)	76	77
Men 15-49 who know that HIV can be prevented by using condoms and limiting sex to one uninfected partner (%)	85	85
Women 15-49 who have been tested for HIV in the past 12 months and received the results of the last test (%)	53	53
Men 15-49 who have been tested for HIV in the past 12 months and received the results of the last test (%)	53	46




Use of Modern Methods of Family Planning

Percent of currently married women using a



ANC and Place of Delivery

ANC: 4+ visits - Among women with a live birth in the 5 years before the survey, percent with 4+ ANC visits for their last live birth Delivery in a health facility - Percentage of live births delivered in a health facility



The 2014 Kenya Demographic and Health Survey (2014 KDHS) was implemented by the Kenya National Bureau of Statistics from May 2014 to October 2014 in partnership with the Ministry of Health, the National AIDS Control Council (NACC), the National Council for Population and Development (NCPD), and the Kenya Medical Research Institute (KEMRI). Funding for the KDHS was provided by the Government of Kenya with support from the United States Agency for International Development (USAID), the United Nations Population Fund (UNFPA), the United Kingdom Department for International Development (DfID), the World Bank, the Danish International Development Agency (DANIDA), the United Nations Children's Fund

(UNICEF), the German Development Bank (KfW), the Clinton Health Access Initiative (CHAI), the World Food Programme (WFP), and the Micronutrient Initiative (MI). ICF International provided technical assistance as well as funding to the project through The DHS Program, a US-AID-funded project providing support and technical assistance in the implementation of population and health surveys in countries worldwide.

Additional information about the 2014 KDHS may be obtained from the Kenya National Bureau of Statistics (KNBS), P.O. Box 30266-00100 GPO Nairobi, Kenya; telephone (Nairobi): 3317586/8, 3317612/22, 3317623, 3317651; fax: 3315977; e-mail: directorgeneral@knbs.or.ke, info@knbs.or.ke; website: www.knbs.or.ke.




























	Kericho	Kenya total
Fertility and Family Planning		
Total fertility rate (number of children per woman)	4.0	3.9
Current use of <i>any</i> method of family planning (% of currently married women age 15-49)	63	58
Current use of any modern method of family planning (% of currently married women age 15-49)	57	53
Maternal and Child Health		
Maternity care		
Pregnant women who received antenatal care from a skilled provider ¹ (%)	97	96
Pregnant women who received 4+ ANC visits (%)	54	58
Births assisted by a skilled provider ¹ (%)	64	62
Births delivered in a health facility (%)	62	61
Child vaccination		
Children 12–23 months fully vaccinated ² (%)	66	68
Nutrition		
Children under 5 years who are stunted (moderate or severe) (%)	29	26
Children under 5 years who are wasted (moderate or severe) (%)	6	4
Children under 5 years who are underweight (%)	12	11
Children under 5 years who are overweight or obese (%)	7	4
Malaria Prevention and Treatment		
Households with at least one insecticide-treated net ³ (ITN) (%)	80	59
Households with at least one ITN for every 2 persons in the household (universal coverage) (%)	45	34
Children under age 5 who slept under an ITN the night before the survey (%)	53	54
Pregnant women who slept under an ITN the night before the survey (%)	(68)	51
Pregnant women who received 3+ doses of SP/Fansidar to prevent malaria during pregnancy, at least one dose was received during an ANC visit (IPTp) (%)	3	10
Children under age 5 with fever in the 2 weeks before the survey	26	24
Among children under age 5 with fever, percentage who took any ACT	14	23
HIV/AIDS-related Knowledge		
Women 15-49 who know that HIV can be prevented by using condoms and limiting sex to one uninfected partner (%)	73	77
Men 15-49 who know that HIV can be prevented by using condoms and limiting sex to one uninfected partner (%)	90	85
Women 15-49 who have been tested for HIV in the past 12 months and received the results of the last test (%)	59	53
Men 15-49 who have been tested for HIV in the past 12 months and received the results of the last test (%)	51	46




Use of Modern Methods of Family Planning

Percent of currently married women using a



ANC and Place of Delivery

ANC: 4+ visits - Among women with a live birth in the 5 years before the survey, percent with 4+ ANC visits for their last live birth Delivery in a health facility - Percentage of live births delivered in a health facility



The 2014 Kenya Demographic and Health Survey (2014 KDHS) was implemented by the Kenya National Bureau of Statistics from May 2014 to October 2014 in partnership with the Ministry of Health, the National AIDS Control Council (NACC), the National Council for Population and Development (NCPD), and the Kenya Medical Research Institute (KEMRI). Funding for the KDHS was provided by the Government of Kenya with support from the United States Agency for International Development (USAID), the United Nations Population Fund (UNFPA), the United Kingdom Department for International Development (DfID), the World Bank, the Danish International Development Agency (DANIDA), the United Nations Children's Fund

(UNICEF), the German Development Bank (KfW), the Clinton Health Access Initiative (CHAI), the World Food Programme (WFP), and the Micronutrient Initiative (MI). ICF International provided technical assistance as well as funding to the project through The DHS Program, a US-AID-funded project providing support and technical assistance in the implementation of population and health surveys in countries worldwide.

Additional information about the 2014 KDHS may be obtained from the Kenya National Bureau of Statistics (KNBS), P.O. Box 30266-00100 GPO Nairobi, Kenya; telephone (Nairobi): 3317586/8, 3317612/22, 3317623, 3317651; fax: 3315977; e-mail: directorgeneral@knbs.or.ke, info@knbs.or.ke; website: www.knbs.or.ke.




























J. S.	Вомет

\checkmark	Bomet	Kenya total	
Fertility and Family Planning			
Total fertility rate (number of children per woman)	4.3	3.9	
Current use of <i>any</i> method of family planning (% of currently married women age 15-49)	55	58	
Current use of any modern method of family planning (% of currently married women age 15-49)	50	53	
Maternal and Child Health			
Maternity care			
Pregnant women who received antenatal care from a skilled provider ¹ (%)	94	96	
Pregnant women who received 4+ ANC visits (%)	37	58	
Births assisted by a skilled provider ¹ (%)	52	62	
Births delivered in a health facility (%)	49	61	
Child vaccination			
Children 12–23 months fully vaccinated ² (%)	81	68	
Nutrition			
Children under 5 years who are stunted (moderate or severe) (%)	36	26	
Children under 5 years who are wasted (moderate or severe) (%)	2	4	
Children under 5 years who are underweight (%)	12	11	
Children under 5 years who are overweight or obese (%)	4	4	
Malaria Prevention and Treatment			
Households with at least one insecticide-treated net ³ (ITN) (%)	78	59	
Households with at least one ITN for every 2 persons in the household (universal coverage) (%)	47	34	
Children under age 5 who slept under an ITN the night before the survey (%)	60	54	
Pregnant women who slept under an ITN the night before the survey (%)	(48)	51	
Pregnant women who received 3+ doses of SP/Fansidar to prevent malaria during pregnancy, at least one dose was received during an ANC visit (IPTp) (%)	5	10	
Children under age 5 with fever in the 2 weeks before the survey	21	24	
Among children under age 5 with fever, percentage who took any ACT	13	23	
HIV/AIDS-related Knowledge			
Women 15-49 who know that HIV can be prevented by using condoms and limiting sex to one uninfected partner (%)	86	77	
Men 15-49 who know that HIV can be prevented by using condoms and limiting sex to one uninfected partner (%)	90	85	
Women 15-49 who have been tested for HIV in the past 12 months and received the results of the last test (%)	53	53	
Men 15-49 who have been tested for HIV in the past 12 months and received the results of the last test (%)	44	46	




Use of Modern Methods of Family Planning

Percent of currently married women using a



ANC and Place of Delivery

ANC: 4+ visits - Among women with a live birth in the 5 years before the survey, percent with 4+ ANC visits for their last live birth Delivery in a health facility - Percentage of live births delivered in a health facility



The 2014 Kenya Demographic and Health Survey (2014 KDHS) was implemented by the Kenya National Bureau of Statistics from May 2014 to October 2014 in partnership with the Ministry of Health, the National AIDS Control Council (NACC), the National Council for Population and Development (NCPD), and the Kenya Medical Research Institute (KEMRI). Funding for the KDHS was provided by the Government of Kenya with support from the United States Agency for International Development (USAID), the United Nations Population Fund (UNFPA), the United Kingdom Department for International Development (DfID), the World Bank, the Danish International Development Agency (DANIDA), the United Nations Children's Fund

(UNICEF), the German Development Bank (KfW), the Clinton Health Access Initiative (CHAI), the World Food Programme (WFP), and the Micronutrient Initiative (MI). ICF International provided technical assistance as well as funding to the project through The DHS Program, a US-AID-funded project providing support and technical assistance in the implementation of population and health surveys in countries worldwide.

Additional information about the 2014 KDHS may be obtained from the Kenya National Bureau of Statistics (KNBS), P.O. Box 30266-00100 GPO Nairobi, Kenya; telephone (Nairobi): 3317586/8, 3317612/22, 3317623, 3317651; fax: 3315977; e-mail: directorgeneral@knbs.or.ke, info@knbs.or.ke; website: www.knbs.or.ke.





















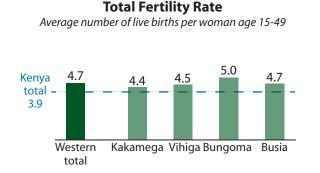






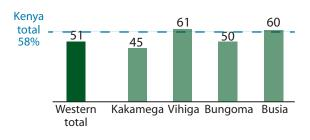
\checkmark	Kakamega	Kenya total
Fertility and Family Planning		
Total fertility rate (number of children per woman)	4.4	3.9
Current use of <i>any</i> method of family planning (% of currently married women age 15-49)	62	58
Current use of any modern method of family planning (% of currently married women age 15-49)	60	53
Maternal and Child Health		
Maternity care		
Pregnant women who received antenatal care from a skilled provider ¹ (%)	96	96
Pregnant women who received 4+ ANC visits (%)	45	58
Births assisted by a skilled provider ¹ (%)	49	62
Births delivered in a health facility (%)	47	61
Child vaccination		
Children 12–23 months fully vaccinated ² (%)	62	68
Nutrition		
Children under 5 years who are stunted (moderate or severe) (%)	28	26
Children under 5 years who are wasted (moderate or severe) (%)	2	4
Children under 5 years who are underweight (%)	10	11
Children under 5 years who are overweight or obese (%)	4	4
Malaria Prevention and Treatment		
Households with at least one insecticide-treated net ³ (ITN) (%)	79	59
Households with at least one ITN for every 2 persons in the household (universal coverage) (%)	47	34
Children under age 5 who slept under an ITN the night before the survey (%)	63	54
Pregnant women who slept under an ITN the night before the survey (%)	66	51
Pregnant women who received 3+ doses of SP/Fansidar to prevent malaria during pregnancy, at least one dose was received during an ANC visit (IPTp) (%)	20	10
Children under age 5 with fever in the 2 weeks before the survey	29	24
Among children under age 5 with fever, percentage who took any ACT	38	23
HIV/AIDS-related Knowledge		
Women 15-49 who know that HIV can be prevented by using condoms and limiting sex to one uninfected partner (%)	82	77
Men 15-49 who know that HIV can be prevented by using condoms and limiting sex to one uninfected partner (%)	83	85
Women 15-49 who have been tested for HIV in the past 12 months and received the results of the last test (%)	44	53
Men 15-49 who have been tested for HIV in the past 12 months and received the results of the last test (%)	42	46

Western: Key Indicators from the 2014 KDHS



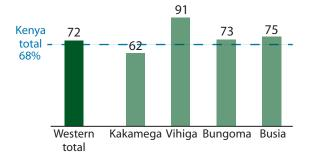
Antenatal Care: 4+ visits

Among women with a live birth in the 5 years before the survey, percent with 4+ ANC visits for their last live birth



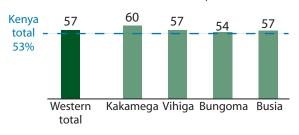
Full Vaccination Rate

Percent of children age 12-23 months who have received all basic vaccinations plus the pneumococcal vaccine



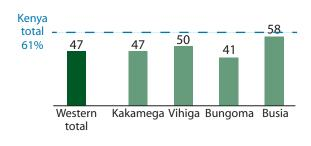
Use of Modern Methods of Family Planning

Percent of currently married women using a modern method of contraception



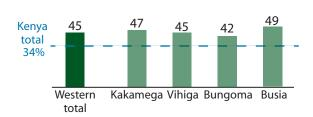
Delivery in a Health Facility

Percentage of live births delivered in a health facility



ITN Access

Percentage of households with at least one insecticide-treated net (ITN) for every two persons who stayed in the household last night



The 2014 Kenya Demographic and Health Survey (2014 KDHS) was implemented by the Kenya National Bureau of Statistics from May 2014 to October 2014 in partnership with the Ministry of Health, the National AIDS Control Council (NACC), the National Council for Population and Development (NCPD), and the Kenya Medical Research Institute (KEMRI). Funding for the KDHS was provided by the Government of Kenya with support from the United States Agency for International Development (USAID), the United Nations Population Fund (UNFPA), the United Kingdom Department for International Develop-



ment (DfID), the World Bank, the Danish International Development Agency (DANIDA), the United Nations Children's Fund (UNICEF), the German Development Bank (KfW), the Clinton Health Access Initiative (CHAI), the World Food Programme (WFP), and the Micronutrient Initiative (MI). ICF International provided technical assistance as well as funding to the project through The DHS Program, a US-AID-funded project providing support and technical assistance in the implementation of population and health surveys in countries worldwide.

Additional information about the 2014 KDHS may be obtained from the Kenya National Bureau of Statistics (KNBS), P.O. Box 30266-00100 GPO Nairobi, Kenya; telephone (Nairobi): 3317586/8, 3317612/22, 3317623, 3317651; fax: 3315977; e-mail: directorgeneral@knbs.or.ke, info@knbs.or.ke; website: www.knbs.or.ke.






|--|--|


\checkmark	Vihiga	Kenya total	
Fertility and Family Planning			
Total fertility rate (number of children per woman)	4.5	3.9	
Current use of <i>any</i> method of family planning (% of currently married women age 15-49)	60	58	
Current use of any modern method of family planning (% of currently married women age 15-49)	57	53	
Maternal and Child Health			
Maternity care			
Pregnant women who received antenatal care from a skilled provider ¹ (%)	97	96	
Pregnant women who received 4+ ANC visits (%)	61	58	
Births assisted by a skilled provider ¹ (%)	50	62	
Births delivered in a health facility (%)	50	61	
Child vaccination			
Children 12–23 months fully vaccinated ² (%)	91	68	
Nutrition			
Children under 5 years who are stunted (moderate or severe) (%)	24	26	
Children under 5 years who are wasted (moderate or severe) (%)	3	4	
Children under 5 years who are underweight (%)	6	11	
Children under 5 years who are overweight or obese (%)	4	4	
Malaria Prevention and Treatment			
Households with at least one insecticide-treated net ³ (ITN) (%)	83	59	
Households with at least one ITN for every 2 persons in the household (universal coverage) (%)	45	34	
Children under age 5 who slept under an ITN the night before the survey (%)	71	54	
Pregnant women who slept under an ITN the night before the survey (%)	(73)	51	
Pregnant women who received 3+ doses of SP/Fansidar to prevent malaria during pregnancy, at least one dose was received during an ANC visit (IPTp) (%)	21	10	
Children under age 5 with fever in the 2 weeks before the survey	49	24	
Among children under age 5 with fever, percentage who took any ACT	40	23	
HIV/AIDS-related Knowledge			
Women 15-49 who know that HIV can be prevented by using condoms and limiting sex to one uninfected partner (%)	78	77	
Men 15-49 who know that HIV can be prevented by using condoms and limiting sex to one uninfected partner (%)	72	85	
Women 15-49 who have been tested for HIV in the past 12 months and received the results of the last test (%)	45	53	
Men 15-49 who have been tested for HIV in the past 12 months and received the results of the last test (%)	35	46	

Western: Key Indicators from the 2014 KDHS




Antenatal Care: 4+ visits

Among women with a live birth in the 5 years before the survey, percent with 4+ ANC visits for their last live birth




Full Vaccination Rate

Percent of children age 12-23 months who have received all basic vaccinations plus the pneumococcal vaccine




Use of Modern Methods of Family Planning

Percent of currently married women using a modern method of contraception




Delivery in a Health Facility

Percentage of live births delivered in a health facility



ITN Access

Percentage of households with at least one insecticide-treated net (ITN) for every two persons who stayed in the household last night



The 2014 Kenya Demographic and Health Survey (2014 KDHS) was implemented by the Kenya National Bureau of Statistics from May 2014 to October 2014 in partnership with the Ministry of Health, the National AIDS Control Council (NACC), the National Council for Population and Development (NCPD), and the Kenya Medical Research Institute (KEMRI). Funding for the KDHS was provided by the Government of Kenya with support from the United States Agency for International Development (USAID), the United Nations Population Fund (UNFPA), the United Kingdom Department for International Develop-



ment (DfID), the World Bank, the Danish International Development Agency (DANIDA), the United Nations Children's Fund (UNICEF), the German Development Bank (KfW), the Clinton Health Access Initiative (CHAI), the World Food Programme (WFP), and the Micronutrient Initiative (MI). ICF International provided technical assistance as well as funding to the project through The DHS Program, a US-AID-funded project providing support and technical assistance in the implementation of population and health surveys in countries worldwide.

Additional information about the 2014 KDHS may be obtained from the Kenya National Bureau of Statistics (KNBS), P.O. Box 30266-00100 GPO Nairobi, Kenya; telephone (Nairobi): 3317586/8, 3317612/22, 3317623, 3317651; fax: 3315977; e-mail: directorgeneral@knbs.or.ke, info@knbs.or.ke; website: www.knbs.or.ke.






BUNGOMA


	Bungoma	Kenya total
Fertility and Family Planning		
Total fertility rate (number of children per woman)	5.0	3.9
Current use of <i>any</i> method of family planning (% of currently married women age 15-49)	56	58
Current use of any modern method of family planning(% of currently married women age 15-49)	54	53
Maternal and Child Health		
Maternity care		
Pregnant women who received antenatal care from a skilled provider ¹ (%)	98	96
Pregnant women who received 4+ ANC visits (%)	50	58
Births assisted by a skilled provider ¹ (%)	41	62
Births delivered in a health facility (%)	41	61
Child vaccination		
Children 12–23 months fully vaccinated ² (%)	73	68
Nutrition		
Children under 5 years who are stunted (moderate or severe) (%)	24	26
Children under 5 years who are wasted (moderate or severe) (%)	2	4
Children under 5 years who are underweight (%)	9	11
Children under 5 years who are overweight or obese (%)	3	4
Malaria Prevention and Treatment		
Households with at least one insecticide-treated net ³ (ITN) (%)	83	59
Households with at least one ITN for every 2 persons in the household (universal coverage) (%)	42	34
Children under age 5 who slept under an ITN the night before the survey (%)	72	54
Pregnant women who slept under an ITN the night before the survey (%)	62	51
Pregnant women who received 3+ doses of SP/Fansidar to prevent malaria during pregnancy, at least one dose was received during an ANC visit (IPTp) (%)	28	10
Children under age 5 with fever in the 2 weeks before the survey	36	24
Among children under age 5 with fever, percentage who took any ACT	55	23
HIV/AIDS-related Knowledge		
Women 15-49 who know that HIV can be prevented by using condoms and limiting sex to one uninfected partner (%)	84	77
Men 15-49 who know that HIV can be prevented by using condoms and limiting sex to one uninfected partner (%)	92	85
Women 15-49 who have been tested for HIV in the past 12 months and received the results of the last test (%)	44	53
Men 15-49 who have been tested for HIV in the past 12 months and received the results of the last test (%)	37	46

Western: Key Indicators from the 2014 KDHS




Antenatal Care: 4+ visits

Among women with a live birth in the 5 years before the survey, percent with 4+ ANC visits for their last live birth




Full Vaccination Rate

Percent of children age 12-23 months who have received all basic vaccinations plus the pneumococcal vaccine




Use of Modern Methods of Family Planning

Percent of currently married women using a modern method of contraception




Delivery in a Health Facility

Percentage of live births delivered in a health facility



ITN Access

Percentage of households with at least one insecticide-treated net (ITN) for every two persons who stayed in the household last night



The 2014 Kenya Demographic and Health Survey (2014 KDHS) was implemented by the Kenya National Bureau of Statistics from May 2014 to October 2014 in partnership with the Ministry of Health, the National AIDS Control Council (NACC), the National Council for Population and Development (NCPD), and the Kenya Medical Research Institute (KEMRI). Funding for the KDHS was provided by the Government of Kenya with support from the United States Agency for International Development (USAID), the United Nations Population Fund (UNFPA), the United Kingdom Department for International Develop-



ment (DfID), the World Bank, the Danish International Development Agency (DANIDA), the United Nations Children's Fund (UNICEF), the German Development Bank (KfW), the Clinton Health Access Initiative (CHAI), the World Food Programme (WFP), and the Micronutrient Initiative (MI). ICF International provided technical assistance as well as funding to the project through The DHS Program, a US-AID-funded project providing support and technical assistance in the implementation of population and health surveys in countries worldwide.

Additional information about the 2014 KDHS may be obtained from the Kenya National Bureau of Statistics (KNBS), P.O. Box 30266-00100 GPO Nairobi, Kenya; telephone (Nairobi): 3317586/8, 3317612/22, 3317623, 3317651; fax: 3315977; e-mail: directorgeneral@knbs.or.ke, info@knbs.or.ke; website: www.knbs.or.ke.






B	USIA
---	------


	Busia	Kenya total
Fertility and Family Planning		
Total fertility rate (number of children per woman)	4.7	3.9
Current use of <i>any</i> method of family planning (% of currently married women age 15-49)	58	58
Current use of any modern method of family planning(% of currently married women age 15-49)	57	53
Maternal and Child Health		
Maternity care		
Pregnant women who received antenatal care from a skilled provider ¹ (%)	98	96
Pregnant women who received 4+ ANC visits (%)	60	58
Births assisted by a skilled provider ¹ (%)	59	62
Births delivered in a health facility (%)	58	61
Child vaccination		
Children 12–23 months fully vaccinated ² (%)	75	68
Nutrition		
Children under 5 years who are stunted (moderate or severe) (%)	22	26
Children under 5 years who are wasted (moderate or severe) (%)	2	4
Children under 5 years who are underweight (%)	9	11
Children under 5 years who are overweight or obese (%)	2	4
Malaria Prevention and Treatment		
Households with at least one insecticide-treated net ³ (ITN) (%)	84	59
Households with at least one ITN for every 2 persons in the household (universal coverage) (%)	49	34
Children under age 5 who slept under an ITN the night before the survey (%)	74	54
Pregnant women who slept under an ITN the night before the survey (%)	(74)	51
Pregnant women who received 3+ doses of SP/Fansidar to prevent malaria during pregnancy, at least one dose was received during an ANC visit (IPTp) (%)	36	10
Children under age 5 with fever in the 2 weeks before the survey	43	24
Among children under age 5 with fever, percentage who took any ACT	60	23
HIV/AIDS-related Knowledge		
Women 15-49 who know that HIV can be prevented by using condoms and limiting sex to one uninfected partner (%)	76	77
Men 15-49 who know that HIV can be prevented by using condoms and limiting sex to one uninfected partner (%)	95	85
Women 15-49 who have been tested for HIV in the past 12 months and received the results of the last test (%) Mon 15-40 who have been tested for HIV in the past 12 months and received the results	50	53
Men 15-49 who have been tested for HIV in the past 12 months and received the results of the last test (%)	46	46

Western: Key Indicators from the 2014 KDHS




Antenatal Care: 4+ visits

Among women with a live birth in the 5 years before the survey, percent with 4+ ANC visits for their last live birth




Full Vaccination Rate

Percent of children age 12-23 months who have received all basic vaccinations plus the pneumococcal vaccine




Use of Modern Methods of Family Planning

Percent of currently married women using a modern method of contraception




Delivery in a Health Facility

Percentage of live births delivered in a health facility



ITN Access

Percentage of households with at least one insecticide-treated net (ITN) for every two persons who stayed in the household last night



The 2014 Kenya Demographic and Health Survey (2014 KDHS) was implemented by the Kenya National Bureau of Statistics from May 2014 to October 2014 in partnership with the Ministry of Health, the National AIDS Control Council (NACC), the National Council for Population and Development (NCPD), and the Kenya Medical Research Institute (KEMRI). Funding for the KDHS was provided by the Government of Kenya with support from the United States Agency for International Development (USAID), the United Nations Population Fund (UNFPA), the United Kingdom Department for International Develop-



ment (DfID), the World Bank, the Danish International Development Agency (DANIDA), the United Nations Children's Fund (UNICEF), the German Development Bank (KfW), the Clinton Health Access Initiative (CHAI), the World Food Programme (WFP), and the Micronutrient Initiative (MI). ICF International provided technical assistance as well as funding to the project through The DHS Program, a US-AID-funded project providing support and technical assistance in the implementation of population and health surveys in countries worldwide.

Additional information about the 2014 KDHS may be obtained from the Kenya National Bureau of Statistics (KNBS), P.O. Box 30266-00100 GPO Nairobi, Kenya; telephone (Nairobi): 3317586/8, 3317612/22, 3317623, 3317651; fax: 3315977; e-mail: directorgeneral@knbs.or.ke, info@knbs.or.ke; website: www.knbs.or.ke.



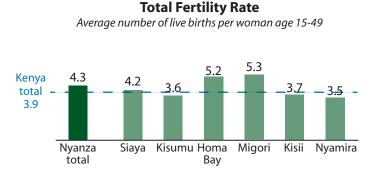


	Siaya	Kenya total
Fertility and Family Planning		
Total fertility rate (number of children per woman)	4.2	3.9
Current use of <i>any</i> method of family planning (% of currently married women age 15-49)	55	58
Current use of any modern method of family planning (% of currently married women age 15-49)	51	53
Maternal and Child Health		
Maternity care		
Pregnant women who received antenatal care from a skilled provider ¹ (%)	98	96
Pregnant women who received 4+ ANC visits (%)	61	58
Births assisted by a skilled provider ¹ (%)	70	62
Births delivered in a health facility (%)	70	61
Child vaccination		
Children 12–23 months fully vaccinated ² (%)	73	68
Nutrition		
Children under 5 years who are stunted (moderate or severe) (%)	25	26
Children under 5 years who are wasted (moderate or severe) (%)	0.2	4
Children under 5 years who are underweight (%)	8	11
Children under 5 years who are overweight or obese (%)	5	4
Malaria Prevention and Treatment		
Households with at least one insecticide-treated net ³ (ITN) (%)	79	59
Households with at least one ITN for every 2 persons in the household (universal coverage) (%)	42	34
Children under age 5 who slept under an ITN the night before the survey (%)	68	54
Pregnant women who slept under an ITN the night before the survey (%)	(66)	51
Pregnant women who received 3+ doses of SP/Fansidar to prevent malaria during pregnancy, at least one dose was received during an ANC visit (IPTp) (%)	15	10
Children under age 5 with fever in the 2 weeks before the survey	45	24
Among children under age 5 with fever, percentage who took any ACT	59	23
HIV/AIDS-related Knowledge		
Women 15-49 who know that HIV can be prevented by using condoms and limiting sex to one uninfected partner (%)	87	77
Men 15-49 who know that HIV can be prevented by using condoms and limiting sex to one uninfected partner (%)	96	85
Women 15-49 who have been tested for HIV in the past 12 months and received the results of the last test (%)	58	53
Men 15-49 who have been tested for HIV in the past 12 months and received the results of the last test (%)	68	46

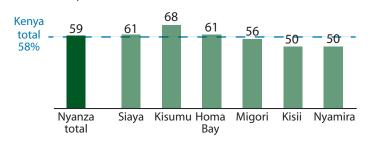
SIAYA

Nvanza

Siaya

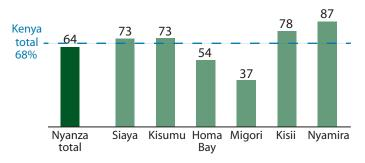


Antenatal Care: 4+ visits Among women with a live birth in the 5 years before the survey, percent with 4+ ANC visits for their last live birth



Full Vaccination Rate

Percent of children age 12-23 months who have received all basic vaccinations plus the pneumococcal vaccine



Use of Modern Methods of Family Planning Percent of currently married women using a modern method of contraception 63 64 59 Kenya 54 51 total 46 53%

> total Bay

Migori

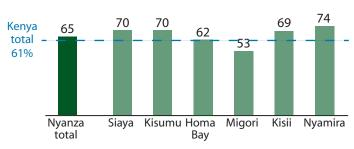
Kisii

Nyamira

Delivery in a Health Facility

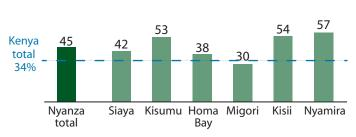
Kisumu Homa

Percentage of live births delivered in a health facility



ITN Access

Percentage of households with at least one insecticide-treated net (ITN) for every two persons who stayed in the household last night



The 2014 Kenya Demographic and Health Survey (2014 KDHS) was implemented by the Kenya National Bureau of Statistics from May 2014 to October 2014 in partnership with the Ministry of Health, the National AIDS Control Council (NACC), the National Council for Population and Development (NCPD), and the Kenya Medical Research Institute (KEMRI). Funding for the KDHS was provided by the Government of Kenya with support from the United States Agency for International Development (USAID), the United Nations Population Fund (UNFPA), the United Kingdom Department for International Development (DfID), the World Bank, the Danish International Development Agency (DANIDA), the United Nations Children's Fund

(UNICEF), the German Development Bank (KfW), the Clinton Health Access Initiative (CHAI), the World Food Programme (WFP), and the Micronutrient Initiative (MI). ICF International provided technical assistance as well as funding to the project through The DHS Program, a US-AID-funded project providing support and technical assistance in the implementation of population and health surveys in countries worldwide.

Additional information about the 2014 KDHS may be obtained from the Kenya National Bureau of Statistics (KNBS), P.O. Box 30266-00100 GPO Nairobi, Kenya; telephone (Nairobi): 3317586/8, 3317612/22, 3317623, 3317651; fax: 3315977; e-mail: directorgeneral@knbs.or.ke, info@knbs.or.ke; website: www.knbs.or.ke.






KISUMU


	Kisumu	Kenya total
Fertility and Family Planning		
Total fertility rate (number of children per woman)	3.6	3.9
Current use of <i>any</i> method of family planning (% of currently married women age 15-49)	62	58
Current use of any modern method of family planning (% of currently married women age 15-49)	59	53
Maternal and Child Health		
Maternity care		
Pregnant women who received antenatal care from a skilled provider ¹ (%)	98	96
Pregnant women who received 4+ ANC visits (%)	68	58
Births assisted by a skilled provider ¹ (%)	69	62
Births delivered in a health facility (%)	70	61
Child vaccination		
Children 12–23 months fully vaccinated ² (%)	73	68
Nutrition		
Children under 5 years who are stunted (moderate or severe) (%)	18	26
Children under 5 years who are wasted (moderate or severe) (%)	0.8	4
Children under 5 years who are underweight (%)	7	11
Children under 5 years who are overweight or obese (%)	6	4
Malaria Prevention and Treatment		
Households with at least one insecticide-treated net ³ (ITN) (%)	88	59
Households with at least one ITN for every 2 persons in the household (universal coverage) (%)	53	34
Children under age 5 who slept under an ITN the night before the survey (%)	82	54
Pregnant women who slept under an ITN the night before the survey (%)	(89)	51
Pregnant women who received 3+ doses of SP/Fansidar to prevent malaria during pregnancy, at least one dose was received during an ANC visit (IPTp) (%)	6	10
Children under age 5 with fever in the 2 weeks before the survey	31	24
Among children under age 5 with fever, percentage who took any ACT	40	23
HIV/AIDS-related Knowledge		
Women 15-49 who know that HIV can be prevented by using condoms and limiting sex to one uninfected partner (%)	84	77
Men 15-49 who know that HIV can be prevented by using condoms and limiting sex to one uninfected partner (%)	98	85
Women 15-49 who have been tested for HIV in the past 12 months and received the results of the last test (%)	62	53
Men 15-49 who have been tested for HIV in the past 12 months and received the results of the last test (%)	65	46

Nvanza

Siaya




Antenatal Care: 4+ visits Among women with a live birth in the 5 years before the survey, percent with 4+ ANC visits for their last live birth



Full Vaccination Rate

Percent of children age 12-23 months who have received all basic vaccinations plus the pneumococcal vaccine



Use of Modern Methods of Family Planning Percent of currently married women using a modern method of contraception 63 64 59 Kenya 54 51 total 46 53%

> total Bay

Migori


Kisii

Nyamira

Delivery in a Health Facility


Kisumu Homa

Percentage of live births delivered in a health facility



ITN Access

Percentage of households with at least one insecticide-treated net (ITN) for every two persons who stayed in the household last night



The 2014 Kenya Demographic and Health Survey (2014 KDHS) was implemented by the Kenya National Bureau of Statistics from May 2014 to October 2014 in partnership with the Ministry of Health, the National AIDS Control Council (NACC), the National Council for Population and Development (NCPD), and the Kenya Medical Research Institute (KEMRI). Funding for the KDHS was provided by the Government of Kenya with support from the United States Agency for International Development (USAID), the United Nations Population Fund (UNFPA), the United Kingdom Department for International Development (DfID), the World Bank, the Danish International Development Agency (DANIDA), the United Nations Children's Fund

(UNICEF), the German Development Bank (KfW), the Clinton Health Access Initiative (CHAI), the World Food Programme (WFP), and the Micronutrient Initiative (MI). ICF International provided technical assistance as well as funding to the project through The DHS Program, a US-AID-funded project providing support and technical assistance in the implementation of population and health surveys in countries worldwide.

Additional information about the 2014 KDHS may be obtained from the Kenya National Bureau of Statistics (KNBS), P.O. Box 30266-00100 GPO Nairobi, Kenya; telephone (Nairobi): 3317586/8, 3317612/22, 3317623, 3317651; fax: 3315977; e-mail: directorgeneral@knbs.or.ke, info@knbs.or.ke; website: www.knbs.or.ke.






Нома Вау


	Homa Bay	Kenya total
Fertility and Family Planning		
Total fertility rate (number of children per woman)	5.2	3.9
Current use of <i>any</i> method of family planning (% of currently married women age 15-49)	47	58
Current use of any modern method of family planning (% of currently married women age 15-49)	46	53
Maternal and Child Health		
Maternity care		
Pregnant women who received antenatal care from a skilled provider ¹ (%)	94	96
Pregnant women who received 4+ ANC visits (%)	61	58
Births assisted by a skilled provider ¹ (%)	60	62
Births delivered in a health facility (%)	62	61
Child vaccination		
Children 12–23 months fully vaccinated ² (%)	54	68
Nutrition		
Children under 5 years who are stunted (moderate or severe) (%)	19	26
Children under 5 years who are wasted (moderate or severe) (%)	2	4
Children under 5 years who are underweight (%)	5	11
Children under 5 years who are overweight or obese (%)	4	4
Malaria Prevention and Treatment		
Households with at least one insecticide-treated net ³ (ITN) (%)	74	59
Households with at least one ITN for every 2 persons in the household (universal coverage) (%)	38	34
Children under age 5 who slept under an ITN the night before the survey (%)	56	54
Pregnant women who slept under an ITN the night before the survey (%)	(66)	51
Pregnant women who received 3+ doses of SP/Fansidar to prevent malaria during pregnancy, at least one dose was received during an ANC visit (IPTp) (%)	12	10
Children under age 5 with fever in the 2 weeks before the survey	46	24
Among children under age 5 with fever, percentage who took any ACT	47	23
HIV/AIDS-related Knowledge		
Women 15-49 who know that HIV can be prevented by using condoms and limiting sex to one uninfected partner (%)	88	77
Men 15-49 who know that HIV can be prevented by using condoms and limiting sex to one uninfected partner (%)	97	85
Women 15-49 who have been tested for HIV in the past 12 months and received the results of the last test (%)	71	53
Men 15-49 who have been tested for HIV in the past 12 months and received the results of the last test (%)	59	46

Nvanza

Siaya

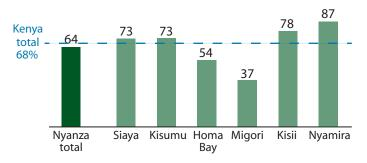


Antenatal Care: 4+ visits Among women with a live birth in the 5 years before the survey, percent with 4+ ANC visits for their last live birth



Full Vaccination Rate

Percent of children age 12-23 months who have received all basic vaccinations plus the pneumococcal vaccine



Use of Modern Methods of Family Planning Percent of currently married women using a modern method of contraception 63 64 59 Kenya 54 51 total 46 53%

> total Bay

Migori


Kisii

Nyamira

Delivery in a Health Facility

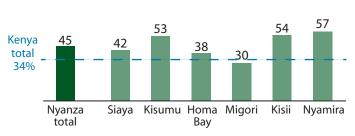
Kisumu Homa

Percentage of live births delivered in a health facility



ITN Access

Percentage of households with at least one insecticide-treated net (ITN) for every two persons who stayed in the household last night



The 2014 Kenya Demographic and Health Survey (2014 KDHS) was implemented by the Kenya National Bureau of Statistics from May 2014 to October 2014 in partnership with the Ministry of Health, the National AIDS Control Council (NACC), the National Council for Population and Development (NCPD), and the Kenya Medical Research Institute (KEMRI). Funding for the KDHS was provided by the Government of Kenya with support from the United States Agency for International Development (USAID), the United Nations Population Fund (UNFPA), the United Kingdom Department for International Development (DfID), the World Bank, the Danish International Development Agency (DANIDA), the United Nations Children's Fund

(UNICEF), the German Development Bank (KfW), the Clinton Health Access Initiative (CHAI), the World Food Programme (WFP), and the Micronutrient Initiative (MI). ICF International provided technical assistance as well as funding to the project through The DHS Program, a US-AID-funded project providing support and technical assistance in the implementation of population and health surveys in countries worldwide.

Additional information about the 2014 KDHS may be obtained from the Kenya National Bureau of Statistics (KNBS), P.O. Box 30266-00100 GPO Nairobi, Kenya; telephone (Nairobi): 3317586/8, 3317612/22, 3317623, 3317651; fax: 3315977; e-mail: directorgeneral@knbs.or.ke, info@knbs.or.ke; website: www.knbs.or.ke.






MIGORI


	Migori	Kenya total
Fertility and Family Planning		
Total fertility rate (number of children per woman)	5.3	3.9
Current use of <i>any</i> method of family planning (% of currently married women age 15-49)	45	58
Current use of any modern method of family planning (% of currently married women age 15-49)	44	53
Maternal and Child Health		
Maternity care		
Pregnant women who received antenatal care from a skilled provider ¹ (%)	96	96
Pregnant women who received 4+ ANC visits (%)	56	58
Births assisted by a skilled provider ¹ (%)	53	62
Births delivered in a health facility (%)	53	61
Child vaccination		
Children 12–23 months fully vaccinated ² (%)	37	68
Nutrition		
Children under 5 years who are stunted (moderate or severe) (%)	26	26
Children under 5 years who are wasted (moderate or severe) (%)	4	4
Children under 5 years who are underweight (%)	9	11
Children under 5 years who are overweight or obese (%)	4	4
Malaria Prevention and Treatment		
Households with at least one insecticide-treated net ³ (ITN) (%)	75	59
Households with at least one ITN for every 2 persons in the household (universal coverage) (%)	30	34
Children under age 5 who slept under an ITN the night before the survey (%)	62	54
Pregnant women who slept under an ITN the night before the survey (%)	56	51
Pregnant women who received 3+ doses of SP/Fansidar to prevent malaria during pregnancy, at least one dose was received during an ANC visit (IPTp) (%)	13	10
Children under age 5 with fever in the 2 weeks before the survey	48	24
Among children under age 5 with fever, percentage who took any ACT	37	23
HIV/AIDS-related Knowledge		
Women 15-49 who know that HIV can be prevented by using condoms and limiting sex to one uninfected partner (%)	80	77
Men 15-49 who know that HIV can be prevented by using condoms and limiting sex to one uninfected partner (%)	80	85
Women 15-49 who have been tested for HIV in the past 12 months and received the results of the last test (%)	65	53
Men 15-49 who have been tested for HIV in the past 12 months and received the results of the last test (%)	62	46

Nvanza

Siaya




Antenatal Care: 4+ visits Among women with a live birth in the 5 years before the survey, percent with 4+ ANC visits for their last live birth



Full Vaccination Rate

Percent of children age 12-23 months who have received all basic vaccinations plus the pneumococcal vaccine



Use of Modern Methods of Family Planning Percent of currently married women using a modern method of contraception 63 64 59 Kenya 54 51 total 46 53%

> total Bay

Migori


Kisii

Nyamira

Delivery in a Health Facility


Kisumu Homa

Percentage of live births delivered in a health facility



ITN Access

Percentage of households with at least one insecticide-treated net (ITN) for every two persons who stayed in the household last night



The 2014 Kenya Demographic and Health Survey (2014 KDHS) was implemented by the Kenya National Bureau of Statistics from May 2014 to October 2014 in partnership with the Ministry of Health, the National AIDS Control Council (NACC), the National Council for Population and Development (NCPD), and the Kenya Medical Research Institute (KEMRI). Funding for the KDHS was provided by the Government of Kenya with support from the United States Agency for International Development (USAID), the United Nations Population Fund (UNFPA), the United Kingdom Department for International Development (DfID), the World Bank, the Danish International Development Agency (DANIDA), the United Nations Children's Fund

(UNICEF), the German Development Bank (KfW), the Clinton Health Access Initiative (CHAI), the World Food Programme (WFP), and the Micronutrient Initiative (MI). ICF International provided technical assistance as well as funding to the project through The DHS Program, a US-AID-funded project providing support and technical assistance in the implementation of population and health surveys in countries worldwide.

Additional information about the 2014 KDHS may be obtained from the Kenya National Bureau of Statistics (KNBS), P.O. Box 30266-00100 GPO Nairobi, Kenya; telephone (Nairobi): 3317586/8, 3317612/22, 3317623, 3317651; fax: 3315977; e-mail: directorgeneral@knbs.or.ke, info@knbs.or.ke; website: www.knbs.or.ke.






	Kisii	Kenya total
Fertility and Family Planning		
Total fertility rate (number of children per woman)	3.7	3.9
Current use of <i>any</i> method of family planning (% of currently married women age 15-49)	66	58
Current use of any modern method of family planning (% of currently married women age 15-49)	63	53
Maternal and Child Health		
Maternity care		
Pregnant women who received antenatal care from a skilled provider ¹ (%)	98	96
Pregnant women who received 4+ ANC visits (%)	50	58
Births assisted by a skilled provider ¹ (%)	73	62
Births delivered in a health facility (%)	69	61
Child vaccination		
Children 12–23 months fully vaccinated ² (%)	78	68
Nutrition		
Children under 5 years who are stunted (moderate or severe) (%)	26	26
Children under 5 years who are wasted (moderate or severe) (%)	2	4
Children under 5 years who are underweight (%)	9	11
Children under 5 years who are overweight or obese (%)	4	4
Malaria Prevention and Treatment		
Households with at least one insecticide-treated net ³ (ITN) (%)	86	59
Households with at least one ITN for every 2 persons in the household (universal coverage) (%)	54	34
Children under age 5 who slept under an ITN the night before the survey (%)	80	54
Pregnant women who slept under an ITN the night before the survey (%)	(77)	51
Pregnant women who received 3+ doses of SP/Fansidar to prevent malaria during pregnancy, at least one dose was received during an ANC visit (IPTp) (%)	4	10
Children under age 5 with fever in the 2 weeks before the survey	28	24
Among children under age 5 with fever, percentage who took any ACT	27	23
HIV/AIDS-related Knowledge		
Women 15-49 who know that HIV can be prevented by using condoms and limiting sex to one uninfected partner (%)	80	77
Men 15-49 who know that HIV can be prevented by using condoms and limiting sex to one uninfected partner (%)	89	85
Women 15-49 who have been tested for HIV in the past 12 months and received the results of the last test (%)	51	53
Men 15-49 who have been tested for HIV in the past 12 months and received the results of the last test (%)	39	46


Kisii

Nvanza

Siaya




Antenatal Care: 4+ visits Among women with a live birth in the 5 years before the survey, percent with 4+ ANC visits for their last live birth



Full Vaccination Rate

Percent of children age 12-23 months who have received all basic vaccinations plus the pneumococcal vaccine



Use of Modern Methods of Family Planning Percent of currently married women using a modern method of contraception 63 64 59 Kenya 54 51 total 46 53%

> total Bay

Migori


Kisii

Nyamira

Delivery in a Health Facility


Kisumu Homa

Percentage of live births delivered in a health facility



ITN Access

Percentage of households with at least one insecticide-treated net (ITN) for every two persons who stayed in the household last night



The 2014 Kenya Demographic and Health Survey (2014 KDHS) was implemented by the Kenya National Bureau of Statistics from May 2014 to October 2014 in partnership with the Ministry of Health, the National AIDS Control Council (NACC), the National Council for Population and Development (NCPD), and the Kenya Medical Research Institute (KEMRI). Funding for the KDHS was provided by the Government of Kenya with support from the United States Agency for International Development (USAID), the United Nations Population Fund (UNFPA), the United Kingdom Department for International Development (DfID), the World Bank, the Danish International Development Agency (DANIDA), the United Nations Children's Fund

(UNICEF), the German Development Bank (KfW), the Clinton Health Access Initiative (CHAI), the World Food Programme (WFP), and the Micronutrient Initiative (MI). ICF International provided technical assistance as well as funding to the project through The DHS Program, a US-AID-funded project providing support and technical assistance in the implementation of population and health surveys in countries worldwide.

Additional information about the 2014 KDHS may be obtained from the Kenya National Bureau of Statistics (KNBS), P.O. Box 30266-00100 GPO Nairobi, Kenya; telephone (Nairobi): 3317586/8, 3317612/22, 3317623, 3317651; fax: 3315977; e-mail: directorgeneral@knbs.or.ke, info@knbs.or.ke; website: www.knbs.or.ke.






Nyamira


	Nyamira	Kenya total
Fertility and Family Planning		
Total fertility rate (number of children per woman)	3.5	3.9
Current use of <i>any</i> method of family planning (% of currently married women age 15-49)	68	58
Current use of any modern method of family planning (% of currently married women age 15-49)	64	53
Maternal and Child Health		
Maternity care		
Pregnant women who received antenatal care from a skilled provider ¹ (%)	96	96
Pregnant women who received 4+ ANC visits (%)	50	58
Births assisted by a skilled provider ¹ (%)	74	62
Births delivered in a health facility (%)	74	61
Child vaccination		
Children 12–23 months fully vaccinated ² (%)	87	68
Nutrition		
Children under 5 years who are stunted (moderate or severe) (%)	26	26
Children under 5 years who are wasted (moderate or severe) (%)	4	4
Children under 5 years who are underweight (%)	10	11
Children under 5 years who are overweight or obese (%)	3	4
Malaria Prevention and Treatment		
Households with at least one insecticide-treated net ³ (ITN) (%)	85	59
Households with at least one ITN for every 2 persons in the household (universal coverage) (%)	57	34
Children under age 5 who slept under an ITN the night before the survey (%)	70	54
Pregnant women who slept under an ITN the night before the survey (%)	*	51
Pregnant women who received 3+ doses of SP/Fansidar to prevent malaria during pregnancy, at least one dose was received during an ANC visit (IPTp) (%)	7	10
Children under age 5 with fever in the 2 weeks before the survey	6	24
Among children under age 5 with fever, percentage who took any ACT	*	23
HIV/AIDS-related Knowledge		
Women 15-49 who know that HIV can be prevented by using condoms and limiting sex to one uninfected partner (%)	98	77
Men 15-49 who know that HIV can be prevented by using condoms and limiting sex to one uninfected partner (%)	98	85
Women 15-49 who have been tested for HIV in the past 12 months and received the results of the last test (%)	51	53
Men 15-49 who have been tested for HIV in the past 12 months and received the results of the last test (%)	42	46

Nvanza

Siaya




Antenatal Care: 4+ visits Among women with a live birth in the 5 years before the survey, percent with 4+ ANC visits for their last live birth



Full Vaccination Rate

Percent of children age 12-23 months who have received all basic vaccinations plus the pneumococcal vaccine



Use of Modern Methods of Family Planning Percent of currently married women using a modern method of contraception 63 64 59 Kenya 54 51 total 46 53%

> total Bay

Migori


Kisii

Nyamira

Delivery in a Health Facility


Kisumu Homa

Percentage of live births delivered in a health facility



ITN Access

Percentage of households with at least one insecticide-treated net (ITN) for every two persons who stayed in the household last night



The 2014 Kenya Demographic and Health Survey (2014 KDHS) was implemented by the Kenya National Bureau of Statistics from May 2014 to October 2014 in partnership with the Ministry of Health, the National AIDS Control Council (NACC), the National Council for Population and Development (NCPD), and the Kenya Medical Research Institute (KEMRI). Funding for the KDHS was provided by the Government of Kenya with support from the United States Agency for International Development (USAID), the United Nations Population Fund (UNFPA), the United Kingdom Department for International Development (DfID), the World Bank, the Danish International Development Agency (DANIDA), the United Nations Children's Fund

(UNICEF), the German Development Bank (KfW), the Clinton Health Access Initiative (CHAI), the World Food Programme (WFP), and the Micronutrient Initiative (MI). ICF International provided technical assistance as well as funding to the project through The DHS Program, a US-AID-funded project providing support and technical assistance in the implementation of population and health surveys in countries worldwide.

Additional information about the 2014 KDHS may be obtained from the Kenya National Bureau of Statistics (KNBS), P.O. Box 30266-00100 GPO Nairobi, Kenya; telephone (Nairobi): 3317586/8, 3317612/22, 3317623, 3317651; fax: 3315977; e-mail: directorgeneral@knbs.or.ke, info@knbs.or.ke; website: www.knbs.or.ke.





NAIROBI

	Nairobi	Kenya total
Fertility and Family Planning		
Total fertility rate (number of children per woman)	2.7	3.9
Current use of <i>any</i> method of family planning (% of currently married women age 15-49)	63	58
Current use of any modern method of family planning (% of currently married women age 15-49)	58	53
Maternal and Child Health		
Maternity care		
Pregnant women who received antenatal care from a skilled provider ¹ (%)	98	96
Pregnant women who received 4+ ANC visits (%)	73	58
Births assisted by a skilled provider ¹ (%)	89	62
Births delivered in a health facility (%)	89	61
Child vaccination		
Children 12–23 months fully vaccinated ² (%)	60	68
Nutrition		
Children under 5 years who are stunted (moderate or severe) (%)	17	26
Children under 5 years who are wasted (moderate or severe) (%)	3	4
Children under 5 years who are underweight (%)	4	11
Children under 5 years who are overweight or obese (%)	5	4
Malaria Prevention and Treatment		
Households with at least one insecticide-treated net ³ (ITN) (%)	43	59
Households with at least one ITN for every 2 persons in the household (universal coverage) (%)	29	34
Children under age 5 who slept under an ITN the night before the survey (%)	50	54
Pregnant women who slept under an ITN the night before the survey (%)	43	51
Pregnant women who received 3+ doses of SP/Fansidar to prevent malaria during pregnancy, at least one dose was received during an ANC visit (IPTp) (%)	0.8	10
Children under age 5 with fever in the 2 weeks before the survey	19	24
Among children under age 5 with fever, percentage who took any ACT	7	23
HIV/AIDS-related Knowledge		
Women 15-49 who know that HIV can be prevented by using condoms and limiting sex to one uninfected partner (%)	84	77
Men 15-49 who know that HIV can be prevented by using condoms and limiting sex to one uninfected partner (%)	90	85
Women 15-49 who have been tested for HIV in the past 12 months and received the results of the last test (%)	60	53
Men 15-49 who have been tested for HIV in the past 12 months and received the results of the last test (%)	58	46

Central and Nairobi: Key Indicators from the 2014 KDHS


Kenya total 27 2.7 27 23 3.9 Central Nyandarua Nyeri KirinyagaMurang'a Kiambu Nairobi total

Total Fertility Rate

Average number of live births per woman age 15-49

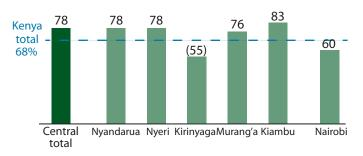
Antenatal Care: 4+ visits

Among women with a live birth in the 5 years before the survey, percent with 4+ ANC visits for their last live birth



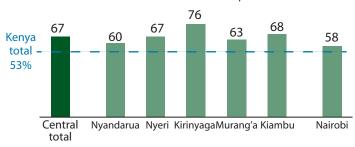
Full Vaccination Rate

Percent of children age 12-23 months who have received all basic vaccinations plus the pneumococcal vaccine



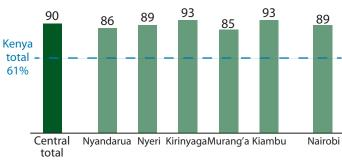
Use of Modern Methods of Family Planning

Percent of currently married women using a modern method of contraception



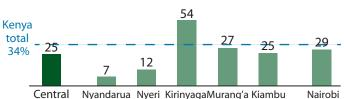
Delivery in a Health Facility

Percentage of live births delivered in a health facility



ITN Access

Percentage of households with at least one insecticide-treated net (ITN) for every two persons who stayed in the household last night



total

The 2014 Kenya Demographic and Health Survey (2014 KDHS) was implemented by the Kenya National Bureau of Statistics from May 2014 to October 2014 in partnership with the Ministry of Health, the National AIDS Control Council (NACC), the National Council for Population and Development (NCPD), and the Kenya Medical Research Institute (KEMRI). Funding for the KDHS was provided by the Government of Kenya with support from the United States Agency for International Development (USAID), the United Nations Population Fund (UNFPA), the United Kingdom Department for International Develop-

ment (DfID), the World Bank, the Danish International Development Agency (DANIDA), the United Nations Children's Fund (UNICEF), the German Development Bank (KfW), the Clinton Health Access Initiative (CHAI), the World Food Programme (WFP), and the Micronutrient Initiative (MI). ICF International provided technical assistance as well as funding to the project through The DHS Program, a US-AID-funded project providing support and technical assistance in the implementation of population and health surveys in countries worldwide.

Additional information about the 2014 KDHS may be obtained from the Kenya National Bureau of Statistics (KNBS), P.O. Box 30266-00100 GPO Nairobi, Kenya; telephone (Nairobi): 3317586/8, 3317612/22, 3317623, 3317651; fax: 3315977; e-mail: directorgeneral@knbs.or.ke, info@knbs.or.ke; website: www.knbs.or.ke.



Information on The DHS Program may be obtained from ICF International, 530 Gaither Road, Suite 500, Rockville MD, 20850, USA; telephone: 301-407-6500; fax: 301.407.6501; e-mail: info@DHSprogram.com; website: www.DHSprogram.com.

wfp.org











unicef









