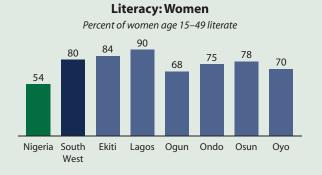
# 2008 Nigeria Demographic and Health Survey (NDHS): South West

The 2008 Nigeria Demographic and Health Survey (NDHS) provides up-to-date information on the population and health situation in Nigeria. The 2008 NDHS is the fourth national demographic and health survey conducted in the country.

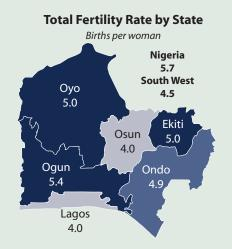
The survey is based on a nationally representative sample. It provides estimates for rural and urban areas of the country, for each of the 6 zones, and, in most cases, for each of the 36 states and the Federal Capital Territory (FCT).

	Number	Response Rates
Households interviewed	34,070	98%
Women (age 15–49) interviewed	33,385	97%
Men (age 15–49) interviewed	15,486	93%



**Literacy: Men** Percent of men age 15–49 literate





#### **Use of Family Planning**

Percent of married women age 15–49 who use a modern method of family planning



#### **Maternal Health Care**

Percent of women with a live birth in the 5 years before the survey

Received ANC from a skilled provider\*
Received delivery care from a skilled provider\*



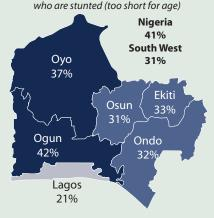
\* Skilled provider includes doctor, nurse/midwife, and auxiliary nurse/midwife.

#### Immunisation Coverage Percent of children age 12–23 months who received all basic immunisations\* 58 53 59 43



\* BCG, measles, and 3 doses each of DPT and polio

**Stunting by State** Percent of children under age 5

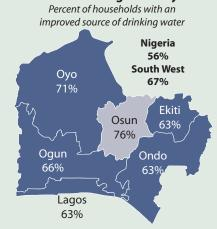


#### **Comprehensive Knowledge of HIV Prevention**

Percent age 15–49 with comprehensive knowledge about HIV and AIDS\* Women Men 58 37 36 33 27 25 23 18 19 South Ekiti Ondo Osun Oyo Nigeria Lagos Ogun West

\* Comprehensive knowledge means knowing that consistent use of condoms during sexual intercourse and having just one uninfected faithful partner can reduce the risk of getting HIV, knowing that a healthy-looking person can have HIV, and rejecting the two most common misconceptions about HIV transmission and prevention.

#### **Household Drinking Water by State**



Household Sanitation Facilities by State Percent of households with improved, not shared toilet



**Household Access to Electricity by State** 

Percent of households with electricity



For additional information on the results of the 2008 Nigeria Demographic and Health Survey, please contact:

### In Nigeria: National Population Commission Plot 2031, Olusegum Obasanjo Way, Zone 7 Wuse, PMB 0281 Abuja, Nigeria Telephone: (234) 09 523-9173 Fax: (234) 09 523-1024 Website: www.population.gov.ng


In USA: MEASURE DHS, ICF Macro 11785 Beltsville Drive Calverton, MD 20705 USA Telephone: 301-572-0200 Fax: 301-572-0999 Website: www.measuredhs.com

The 2008 NDHS was implemented by the National Population Commission of Nigeria. ICF Macro, an ICF International Company, provided technical assistance in the design, implementation and analysis of the survey through the USAID-funded MEASURE DHS programme. Funding for the survey was provided by USAID and the President's Emergency Fund for AIDS Relief (PEPFAR). Funding for the household listing and additional fieldwork support was provided by the United Nations Population Fund (UNFPA).

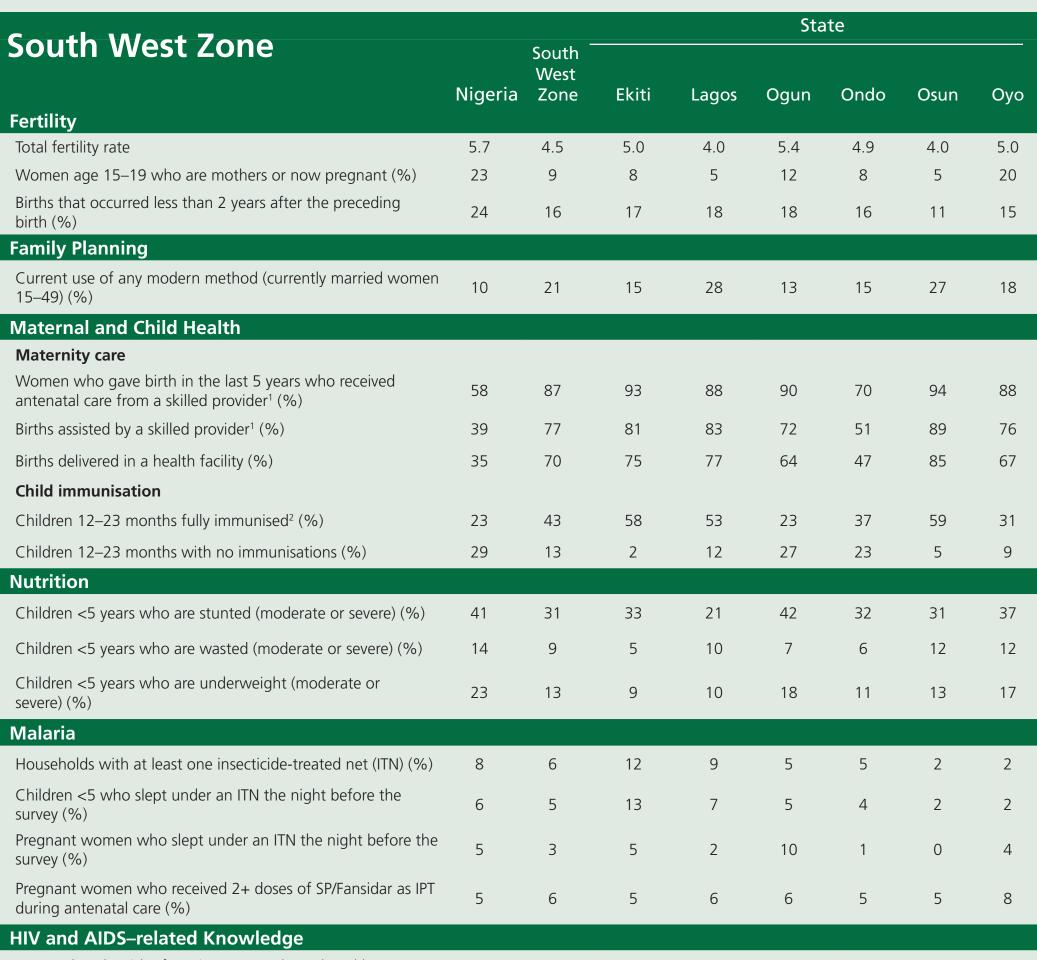


## 2008 Nigeria Demographic and Health Survey

### **Fact Sheet**



# South West Zone



Knows that the risk of getting HIV can be reduced by: 68/83 67/82 65/70 66/78 74/85 55/81 85/94 60/85 Having one sex partner (women 15–49/men 15–49) (%) 54/65 80/87 Using condoms (women 15–49/men 15–49) (%) 53/72 59/73 63/74 63/80 53/70 53/77 Knows a healthy-looking person can have HIV (women 15–49/ 66/78 80/85 87/92 64/88 88/90 78/86 66/71 68/76 men 15-49) (%)

Knows HIV can be transmitted to infant by breastfeeding (women 15–49/men 15–49) (%)	52/59	67/59	45/64	72/60	63/56	64/70	71/41	66/63
Knows risk of MTCT can be reduced by mother taking special drugs during pregnancy (women 15–49/men 15–49) (%)	28/39	28/34	21/24	48/46	15/21	17/15	11/24	23/39
Housing Conditions								
Households with an improved source of drinking water (%)	56	67	63	63	66	63	76	71
Households with electricity (%)	50	71	63	91	66	48	67	62
Households with an improved toilet facility (%)	27	16	17	24	13	15	13	7
Education								
Literate (women 15–49/men 15–49) (%)	54/77	80/90	84/92	90/96	68/76	75/80	78/93	70/85
No education (women 15–49/men 15–49) (%)	36/19	12/5	8/2	6/3	19/10	14/5	13/3	20/11

<sup>1</sup> Skilled provider includes doctor, nurse/midwife, or auxiliary nurse/midwife. <sup>2</sup> Fully immunised includes BCG, measles, and three doses each of DPT and polio.