2004-05 Tanzania Demographic and Health Survey (2004-05 TDHS)

The 2004-05 Tanzania Demographic and Health Survey provides up-to-date information on the population and health situation in Tanzania. The TDHS is the sixth in a series of national demographic and health surveys conducted here.

The survey is based on a nationally representative sample. It provides estimates for the rural and urban areas of the country; for each of eight zones; and for each of 26 regions.

Households interviewed	9,735
Women (age 15–49) interviewed	10,329
Men (age 15-49) interviewed	2,635
2004-05 TDHS response rates	
Household interview	99%
Women's interview	97%
Men's interview	92%

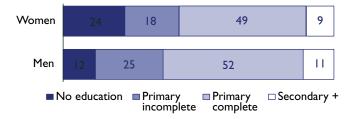
Houehold Living Conditions

Percentage of households that have:

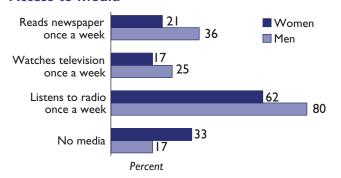
refrentage of flousefloids that have.						
	Total	Mainland Urban	Mainland Rural	Zanzibar		
Electricity	11	38	1	24		
Flush toilet	3	9	<1	8		
Piped water into property	7	19	2	36		
Radio	58	76	52	80		
Television	6	20	<1	20		
Telephone	9	28	2	23		
Car or truck	2	5	<1	2		
Refrigerator	4	13	<1	15		
Bicycle	38	27	42	53		

Education

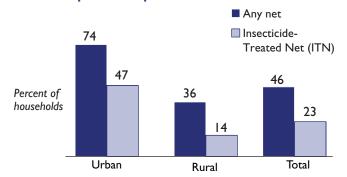
Percent distribution of respondents by highest level of education

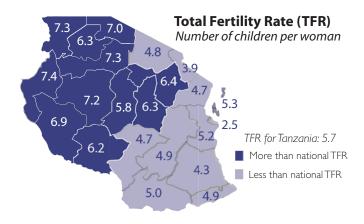


Access to Media



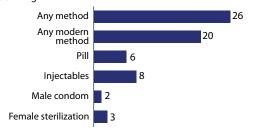
Ownership of Mosquito Nets



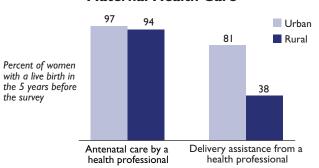


Family Planning

Percentage of married women who are currently using family planning

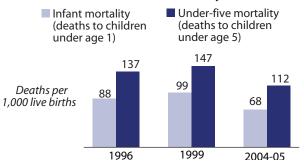


Maternal Health Care



Improvements in Child Health

Childhood Mortality



For additional information on the results of the 2004-05 Tanzania Demographic and Health Survey, please contact:

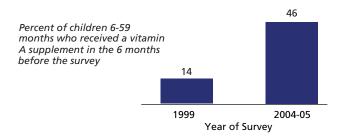
In Tanzania:

National Bureau of Statistics Mkwepu Street, P.O. Box 796 Dar es Salaam, Tanzania Telephone: 255-22-212-2722/3

Fax: 255-22-213-0852 email: dg@nbs.go.tz

2004-05 Tanzania Demographic and Health Survey (2004-05 TDHS)

Vitamin A Supplementation

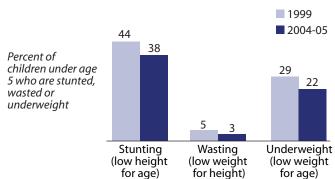


In USA:

MEASURE DHS ORC Macro 11785 Beltsville Drive Calverton, MD 20705 USA Telephone: 301-572-0200

Fax: 301-572-0999 www.measuredhs.com

Nutritional Status of Children



The 2004-05 TDHS was conducted by the Tanzania National Bureau of Statistics. ORC Macro provided technical assistance in the design, implementation and analysis of the survey with funding from the U.S. Agency for International Development (USAID). Survey funding was provided through the pooled fund of the Poverty Eradication Division (PED) in the Vice President's Office.







Fact Sheet



© HIP Multimedia Initiative (Si Mchezo! and FEMINA magazines

	National						Zone*				
	Total	Urban	Rural	Western	Northern	Central	So. High.	Lake	Eastern	South.	Zanzibar
Fertility											
Total fertility rate (children per woman) Women age 15–19 who are mothers or now pregnant (%)	5.7 26	3.6 20	6.5 29	7.3 30	4.9 18	6.1 24	5.9 26	6.7 35	3.6 18	4.8 36	5.3 9
Median age at first intercourse for women age 25-49 (years)	17.0	17.5	16.9	16.9	18.4	16.1	17.5	16.7	17.3	16.2	18.0
Median age at first birth for women age 25-49 (years)	19.4	19.7	19.3	19.3	20.1	19.3	19.4	19.1	19.6	19.0	19.8
Married women (age 15–49) wanting no more children (%) Mean ideal number of children per woman	30 5.0	35 4.0	28 5.4	23 6.0	36 4.4	30 4.9	31 5.0	35 5.2	27 4.3	27 4.7	27 6.2
	5.0	4.0	J.4	0.0	4.4	4.5	5.0	J.Z	4.5	4.7	0.2
Family Planning (married women, age 15–49) Current use											
Any method (%)	26	42	22	13	42	22	36	13	38	34	15
Any modern method (%)	20	34	16	9	30	20	22	11	31	30	9
Contraceptive pills (%)	6	12	4	1	7	8	6	2	10	13	5
Injectables (%) Male condom (%)	8 2	13 3	7 2	4	14 3	9 1	9 3	5 1	12 3	10 3	3 <1
Unmet need for family planning											
Total unmet need (%)	22	17	24	29	19	27	14	26	16	20	31
For spacing (%) For limiting (%)	15 7	10 6	17 7	21 7	12 7	17 10	10 4	17 9	11 5	14 6	22 9
-			•	ŕ	•		·				J
Maternal and Child Health											
Maternity care Women giving birth who received antenatal care from a											
health professional (%)	94	97	94	90	93	98	90	96	98	100	99
Percentage of births assisted by a health professional Percentage of births delivered in a health facility	46 47	81 81	38 39	41 46	49 47	40 38	46 47	39 39	65 65	56 56	51 49
Child immunisation	47	01	33	40	47	30	47	55	05	30	43
Children 12–23 months fully vaccinated (%)	71	82	69	57	73	81	62	80	77	84	75
Children 12–23 months with no vaccinations (%) Treatment of childhood illnesses	4	3	5	8	4	2	3	4	4	1	4
Percentage of children who were taken to a health facility,											
among children under 5 years who recently experienced:											
Acute respiratory infection (ARI) or fever Diarrhoea	57 47	70 47	54 47	46 38	70 43	64 53	53 46	51 52	68 64	64 50	66 46
Diaimidea	47	47	47	36	45	22	40	JZ	04	50	40
Nutrition in Children	20	26	44	10	2.4	42	42	2.4	20	F2	22
Children under 5 years who are stunted (moderate/severe) (%) Children under 5 years who are wasted (moderate/severe) (%)	38 3	26 3	41 3	40 3	34 5	42 4	43 2	34 2	28 4	52 2	23 6
Children under 5 years who are underweight (%)	22	17	23	23	26	29	20	17	17	26	19
Median duration of any breastfeeding (months)	21	21	21	20	22	23	22	19	21	24	21
Median duration of exclusive breastfeeding (months)	2	2	2	2	1	2	2	3	**	**	**
Childhood Mortality											
(Figures are for the ten-year period before the survey, except for the national rate, in italics, which represents the five-year period before the survey)											
Number of deaths per 1,000 births:											()
Infant mortality (between birth and first birthday) Under-five mortality (between birth and fifth birthday)	68 112	73 108	85 138	76 138	67 105	75 130	82 136	90 142	84 126	121 153	(61) (101)
			.55	.55		.55	.55		0	. 33	(101)
Malaria											
Children under age 5 who slept under a bednet the night before the survey (%)	31	63	24	31	22	15	14	36	65	30	55
Children with fever who took an antimalarial drug (%)	58	65	57	64	48	47	47	54	67	67	61
Pregnant women who slept under a bednet the night before the survey (%)	32	67	24	33	22	15	18	35	71	28	46
Mothers who received any IPT WITH SP(%)	52	64	49	54	54	54	31	60	52	68	25
AIDS-related Knowledge											
Women who know that risk of maternal to child transmission											
of HIV can be reduced by taking drugs during pregnancy (%)	31	53	22	24	33	19	27	26	54	24	33
Has had an HIV test and received the results in past 12 mos: Women (age 15–49) (%)	6	12	4	4	7	5	5	5	12	6	4
Men (age 15–49) (%)	7	9	6	8	6	6	6	6	5	10	12
Knows ways to avoid AIDS:											
Having one sex partner (women age 15–49) (%)	91 86	94	90 85	88 86	91 79	79 89	93 97	95 76	94 90	95 96	88 70
Having one sex partner (men age 15–49) (%) Using condoms (women age 15–49) (%)	86 79	90 83	85 77	86 74	79 76	89 65	97 76	76 90	90 80	96 88	70 65
Using condoms (men age 15–49) (%)	80	80	81	88	70	80	79	86	77	93	37
Female Circumcision											
Prevalence among women age 15–49 (%)	15	7	18	1	43	58	7	8	7	1	<1
Percentage of women favoring an end to the practice	91	97	87	78	88	91	90	91	98	97	98
Percentage of men favoring an end to the practice	89	95 zona includas T	86 ahora Kigor	79	85	92 Arusha Kilim	91 nanjaro, tanga a	86 and Manyara	96 Central: Dodo	91	97
							ianjaro, tanga a rn: Morogoro, f				

^{*}Western zone includes Tabora, Kigoma and Shinyanga; Northern: Arusha, Kilimanjaro, tanga and Manyara, Central: Dodoma and Singida; Southern Highlands: Iringa, Mbeya, Rukwa; Lake: Kagera, Mwanza, Mara; Eastern: Morogoro, Pwani, Dar es Salaam; Southern: Linda, Mtwara, Ruvuma; ** Not enough information