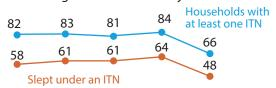
Trends in Ownership and Use of ITNs

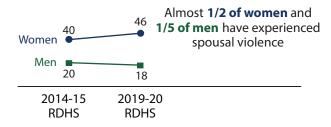
Percent of households with at least one insecticide-treated net (ITN) and percent of household population who slept under an ITN the night before the survey



2010	2013	2014-15	2017	2019-20
RDHS	RMIS	RDHS	RMIS	RDHS

Trends in Experience of Spousal Violence

Percent of ever-married women and men who have experienced any form of spousal violence (emotional, physical, or sexual)



The maternal mortality ratio (MMR) for the 5 years before the survey is 203 deaths per 100,000 live births.

This excludes deaths due to accidents or violence, so is not comparable to estimates from previous surveys.



For additional information on the results of the 2019-20 Rwanda Demographic and Health Survey, please contact:

In Rwanda:

National Institute of Statistics of Rwanda, 6139 Kigali, Rwanda; Telephone: +250 078838103; Email: info@statistics.gov.rw; Website: www.statistics.gov.rw

In USA:

The DHS Program

530 Gaither Road, Suite 500; Rockville, MD 20850 USA Telephone: +1-301-407-6500; Fax: +1-301-407-6501 Email: info@DHSprogram.com; www.DHSprogram.com

The 2019-20 Rwanda Demographic and Health Survey (2019-20 RDHS) was implemented by the National Institute of Statistics of Rwanda (NISR) in collaboration with the Ministry of Health (MOH). The funding for the 2019-20 RDHS was provided by the Government of Rwanda, United States Agency for International Development (USAID), the United Nations Children Fund (UNICEF), the United Nations Population Fund (UNFPA), Enabel (Belgian Development Agency), UNWOMEN and Center for Disease Control and Prevention (CDC). ICF provided technical assistance through The DHS Program.

The contents of this fact sheet are the sole responsibility of NISR and ICF and do not necessarily reflect the views of USAID, the United States Government, or other donor agencies.


















2019-20 Demographic and Health Survey

Fact Sheet



Rwanda

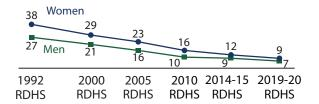
2019-20 Rwanda Demographic and Health Survey (RDHS)

The 2019-20 Rwanda Demographic and Health Survey (RDHS) provides data for monitoring the health situation of the population in Rwanda. The 2019-20 RDHS is the 6th Demographic and Health Survey conducted in the country. The survey is based on a nationally representative sample. It provides estimates at the national and provincial levels, as well as for urban and rural areas.

	Number interviewed	Response rate
Households	12,949	>99%
Women 15-49	14,634	>99%
Men 15-59	6,513	>99%

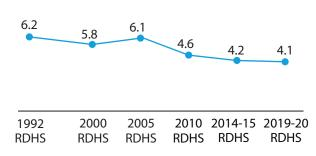
Trends in No Education

Percent of women and men age 15-49 with no education



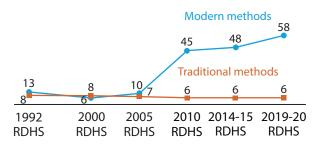
Trends in Total Fertility Rate

Total fertility rate for the 3 year period before the survey



Trends in Family Planning Use

Percent of married women age 15-49 currently using family planning





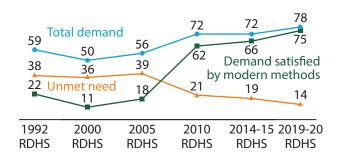
14% of married women have an unmet need for family planning.



Three-quarters (75%) of the demand for family planning is satisfied by modern methods.

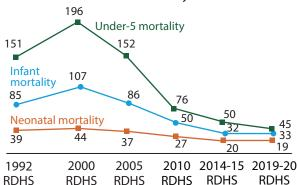
Trends in Demand for Family Planning

Percent of married women age 15-49



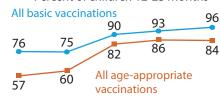
Trends in Childhood Mortality

Deaths per 1,000 live births for the 5-year period before the survey



Trends in Vaccination Coverage

Percent of children 12-23 months



2000 2005 2010 2014-15 2019-20 RDHS RDHS RDHS RDHS RDHS

Trends in Children's Nutritional Status

Percent of children under 5, based on 2006 WHO Child Growth Standards

