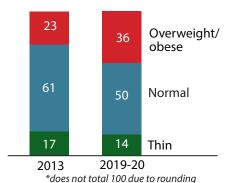


#### Trends in Women's Nutritional Status

Percentage of women age 15-49



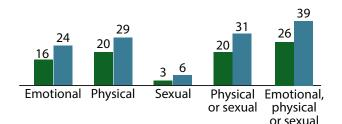
**73%** of **women** age 15-49 in The Gambia are **circumcised**.

Among *girls* age 0-14, **46%** are **circumcised**.

#### **Trends in Spousal Violence**

Percentage of ever-married women age 15-49 who have ever experienced emotional, physical, or sexual violence committed by their current or most recent husband/partner

**2013 2019-20** 



For additional information on the results of the 2019-20 Gambia Demographic and Health Survey, please contact:

#### In Country:

The Gambia Bureau of Statistics Kanifing Institutional Layout, P.O. Box 3504 Serrekunda, The Gambia Telephone +220-437-7847

#### In USA:

The DHS Program

530 Gaither Road, Suite 500; Rockville, MD 20850 USA Telephone: +1-301-407-6500; Fax: +1-301-407-6501 Email: info@DHSprogram.com; www.DHSprogram.com

The 2019-20 Gambia Demographic and Health Survey (2019-20 GDHS) was implemented by the Gambia Bureau of Statistics (GBoS). The funding for the GDHS was provided by United States Agency for International Development (USAID), the United Nations Population Fund (UNFPA), the United Nations Children's Fund (UNICEF), the United Nations Development Programme (UNDP), the World Health Organization (WHO), ActionAid International The Gambia, the Network Against Gender Based Violence, the National Nutrition Agency (NaNA), and The Government of the Republic of The Gambia. ICF provided technical assistance through The DHS Program. The contents of this fact sheet are the sole responsibility of GBoS and ICF and do not necessarily reflect the views of USAID, the United States Government, or other donor agencies.

















## 2019-20 Demographic and Health Survey

**Fact Sheet** 



# The Gambia

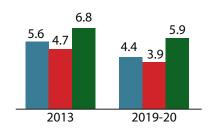
### 2019-20 Gambia Demographic and Health Survey (GDHS)

The 2019-20 Gambia Demographic and Health Survey (GDHS) provides data for monitoring the health situation of the population in The Gambia. The 2019-20 GDHS is the 2<sup>nd</sup> Demographic and Health Survey conducted in the country. The survey is based on a nationally representative sample. It provides estimates at the national and LGA levels, as well as for urban and rural areas.

	Number interviewed	Response rate
Households	6,549	97%
Women 15-49	11,865	95%
Men 15-59	4,636	87%

#### **Trends in Fertility**

Births per woman for the 3-year period before the survey
■ Total ■ Urban ■ Rural



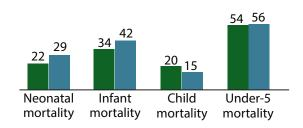
#### **Trends in Contraceptive Use**

Percentage of currently married women currently using a contraceptive method



#### **Trends in Childhood Mortality**

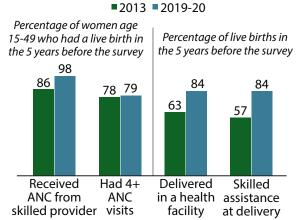
Deaths per 1,000 live births in the 5-year period before the survey
■ 2013 ■ 2019-20



## For every 1,000 births in The Gambia, about 3 women die during pregnancy or within 2 months of the end of a pregnancy.

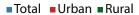
(maternal mortality rate of 289 for the 7-year period before the survey, excludes deaths from accidents or violence)

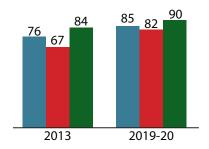
#### **Trends in ANC and Delivery Care**



#### Trends in Basic Vaccination Coverage

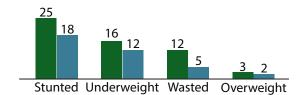
Percentage of children 12-23 months who have received all basic vaccinations





#### Trends in Children's Nutritional Status

Percentage of children under age 5
■ 2013 ■ 2019-20



#### **Trends in Anaemia Status**

