

2009 Jordan Population and Family Health Survey

The 2009 Jordan Population and Family Health Survey (JPFHS) provides up-to-date information on the population and health situation in Jordan. It is the fifth national demographic and health survey conducted here. The survey provides data on fertility, family planning, childhood mortality, and nutrition in women and children.

The survey is based on a nationally representative sample. It provides estimates for rural and urban areas, Badia and the non-Badia areas, the North, Central, and South regions, and each of the 12 governorates.

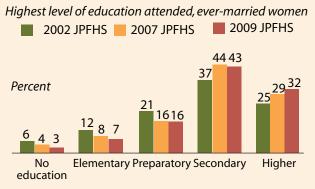
Coverage

Households interviewed 13,577 Ever-married women (15–49) interviewed 10,109

Response rates

Household interview 97% Women's interview 97%

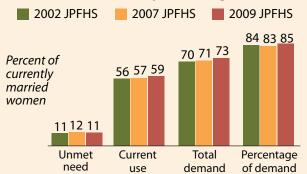
Trends in Education

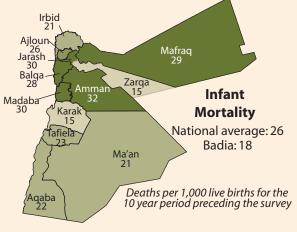






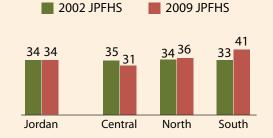
Trends in Need and Demand for Family Planning





Children's Anemia: Trends by Region

Percent of children age 6-59 months with any anemia



Women's Anemia: Trends by Region

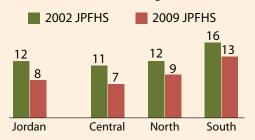
Percent of all women age 15-49 with any anemia





Trends in Children's Stunting by Region

Percent of children age 6-59 months who are stunted (too short for age)



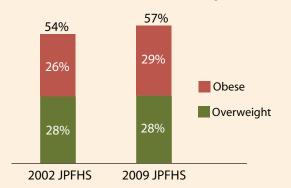
Trends in Children's Wasting by Region

Percent of children age 6-59 months who are wasted (underweight for height)



Trends in Women's Nutrition

Percent of women 15-49 who are overweight or obese



For more information about the 2009 JPFHS, please contact:

In Jordan:

Department of Statistics P.O. Box 2015 Amman, Jordan

Telephone: (962) 6-5-300-700;

Fax: (962) 6-5-300-710; www.dos.gov.jo

Email: stat@dos.gov.jo

In USA:

MEASURE DHS ICF Macro 11785 Beltsville Drive Calverton, MD 20705 USA Telephone: 301-572-0200

Fax: 301-572-0999 www.measuredhs.com

Email: reports@measuredhs.com

The 2009 Jordan Population and Family Health Survey (JPFHS) was carried out by the Department of Statistics. ICF Macro provided technical assistance in the design, implementation, and analysis of the survey as part of the Demographic and Health Surveys project (MEASURE DHS). Funding for the survey was provided primarily by the Government of Jordan and the United States Agency for International Development (USAID). Additional funding was provided by the United Nations Population Fund (UNFPA).









2009 Jordan Population and Family Health Survey

Fact Sheet

Jordan



												A STATE OF THE STA	Total Control of the			
2009 JPFHS		Residence		Badia		Governorate										
	Jordan	Urban	Rural	Badia	Amman	Balqa	Zarqa	Madaba	Irbid	Mafraq	Jarash	Ajloun	Karak	Tafiela	Ma'an	Aqaba
Fertility																
Total fertility rate (children per woman)	3.8	3.8	4.0	4.5	3.7	3.9	3.9	3.6	3.8	4.2	4.5	4.0	3.8	4.3	4.3	4.2
Women age 15–19 who are mothers or now pregnant (%)	5	5	4	5	6	5	6	4	2	5	6	2	3	4	2	5
Median age at first birth (women age 25-49)	24.0	24.0	24.1	23.5	24.0	24.4	23.5	24.6	24.2	23.7	23.8	23.9	a	23.9	23.6	23.5
Median age at first marriage (women age 25-49)	22.4	22.4	22.4	21.6	22.5	22.8	21.7	22.9	22.6	21.8	22.3	22.1	23.6	22.4	21.8	21.8
Women who are in a polygynous union (%)	5	5	8	12	6	6	5	6	3	8	6	4	6	5	9	7
Women who want no more children or are already sterilized (%)	47	48	44	39	50	49	47	49	46	41	41	42	44	42	40	45
Mean ideal number of children per woman	4.2	4.1	4.4	4.5	4.1	4.2	4.1	4.3	4.2	4.4	4.4	4.3	4.0	4.2	4.4	4.3
Family Planning (married women, age 15–49)																
Current use																
Any method (%)	59	60	53	51	62	58	58	62	60	54	59	56	50	58	54	58
Any modern method (%)	42	43	36	33	44	42	44	45	42	33	40	41	35	38	28	40
Pills (%)	8	8	8	8	9	8	7	10	9	7	7	5	10	10	5	8
IUD (%)	23	24	16	13	25	22	24	23	21	15	21	26	14	15	11	22
Male condom (%)	6	7	5	5	6	6	7	6	7	6	5	5	6	6	6	5
Female sterilization (%)	3	3	3	3	2	2	2	4	4	2	3	2	3	5	4	2
Currently married women with an unmet need for family planning (%)	11	11	12	13	12	12	10	10	11	12	9	11	13	10	10	12
Nutrition																
Children age 6-59 months with any anemia (%)	34	33	40	38	32	39	28	24	38	27	36	36	45	38	43	32
Women 15-49 with any anemia (%)	25	25	29	29	23	34	24	21	27	23	30	26	30	24	29	35
Children under 5 who are stunted (too short for age) (%)	8	7	12	13	6	12	6	12	8	11	9	9	14	10	14	13
Children under 5 who are wasted (too thin for height) (%)	2	2	2	2	2	3	1	3	1	1	1	2	1	1	1	2
Children under 5 who are overweight (%)	3	4	3	3	5	3	2	3	2	4	1	2	3	4	3	4
Women 15-49 who are overweight or obese (BMI ≥ 25.0) (%)	57	56	58	57	55	50	59	57	56	62	59	58	61	61	55	61
Childhood Mortality																
Number of deaths per 1,000 births for the 10 year period before the survey ^b																
Infant mortality	26	27	21	18	32	28	15	30	21	29	30	26	15	23	21	22

a-Less than 50% of the women had a birth before reaching the beginning of the age group b- National 5 year mortality levels: infant mortality 23, under-five mortality 28

32

Under-five mortality



33 17 37 24 34 39

30

18 25

25

29