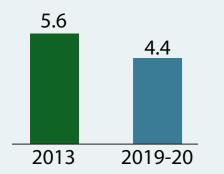
THE GAMBIA

2019-20 Demographic and Health Survey

Fertility and Family Planning

Trends in FertilityBirths per woman for the 3-year period before the survey



The total fertility rate (TFR) in the Gambia is 4.4 children per woman. Fertility has declined from 5.6 children per woman in 2013.

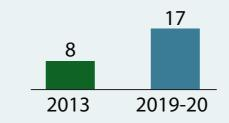
During the same time period, use of modern methods of contraception by married women rose from 8% to 17%.

Trends in Contraceptive Use

Percentage of married women age 15-49

currently using a modern method

of contraception



Maternal Health Care

Almost all women in The Gambia receive at least some antenatal care and 4/5 had 4+ visits.

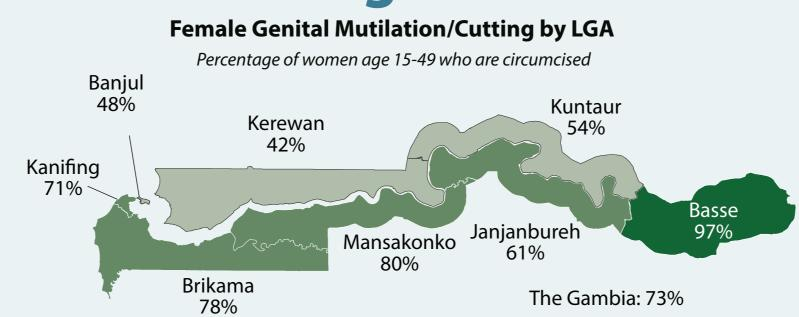
84% of births are delivered in a health facility, up from 63% in 2013.

Received Had ANC from 4+ ANC skilled provider visits (Percentage of women age 15-49 who had a live birth in the 5 years before the survey) Received Had ANC from 4+ ANC in a health facility (Percentage of live births in the 5 years before the survey)

Female Genital Mutilation/Cutting

73% of women age 15-49 in The Gambia are circumcised.

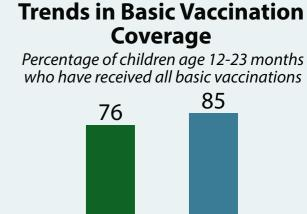
Circumcision is less common among girls: 46% of girls under age 15 are circumcised.



e 2000 Anutro Sanabria. Courtey of Proteinine

Child Health and Nutrition

85% of children age 12-23 months have received all basic vaccinations, up from 76% in 2013.



2019-20

2013

In 2019-20, 18% of children in The Gambia were stunted, or too short for their age. 5% were wasted, or too thin for their height.

Children's nutritional status has improved since 2013.

Trends in Children's Nutritional Status

Percentage of children under age 5

■2013 ■2019-20

