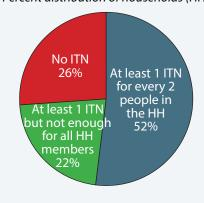
## **GHANA**

# 2019 Malaria Indicator Survey

The 2019 Ghana Malaria Indicator Survey (GMIS) is designed to provide data for monitoring the population and health situation in Ghana. The 2019 Ghana MIS is the 2<sup>nd</sup> Malaria Indicator Survey conducted in Ghana.

### **Household Coverage of** Insecticide-treated Nets (ITNs)

Percent distribution of households (HH)



**52%** of households own at least 1 insecticide-treated net (ITN) for every 2 people in the household.

> **26%** of households do not own an ITN.

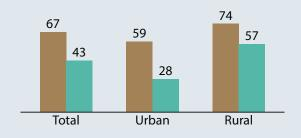
**67%** of the household

population have access to an ITN.

43% of the household population slept under an ITN the night before the survey.

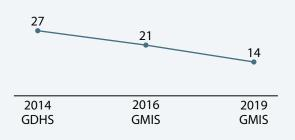
#### **ITN Access and Use by Residence**

Percent of household population with access to an ITN and percent who slept under an ITN the night before the survey Access to an ITNSlept under an ITN



#### Trends in Malaria Prevalence

Percent of children age 6-59 months who tested positive for malaria by microscopy



1 in 7 (14%) children age 6-59 months tested

positive for malaria by microscopy. Malaria prevalence has declined by half since 2014.



